

Net Long Positions of the Funds in NYMEX Crude Oil Futures + Options

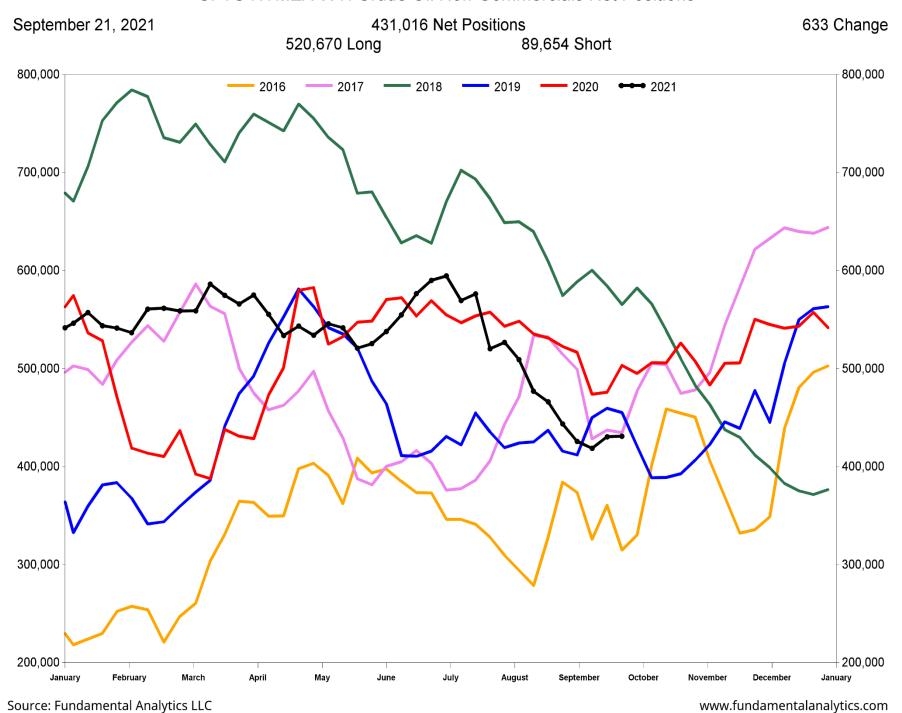
COMMODITY ELITIBLES TRADING COMMISSION NYMEX WTI Crude Oil Commitment of Traders

Data for week ending September 21, 2021 Release Date: September 24, 2021

Week Change	Net Long Positions	/eek Change	Funds Short V	Week Change	Funds Long	
-7,144	418,633	-3,548	91,809	-10,692	510,442	07SEP21
11,750	430,383	417	92,226	12,167	522,609	14SEP21
633	431,016	-2,572	89,654	-1,939	520,670	21SEP21

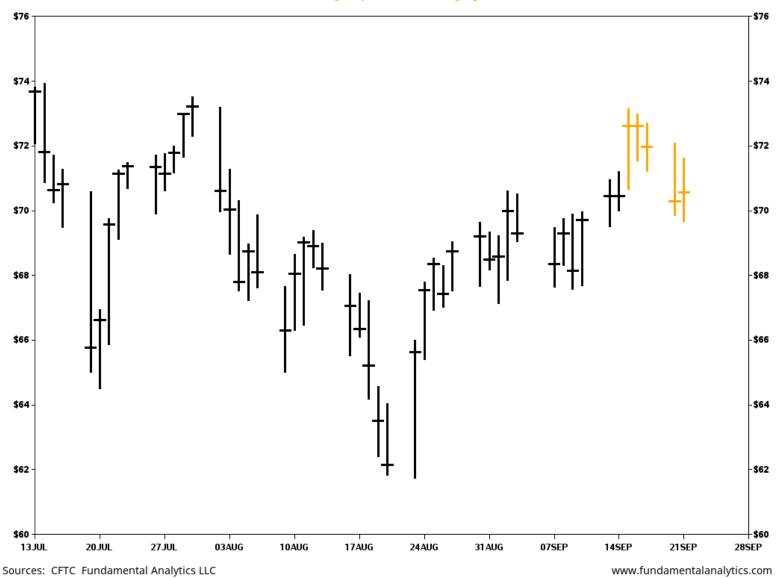
The CFTC Commitment of Traders Report as of Tuesday, September 21, 2021 shows the Non-Commercials Net Long Positions in WTI Crude Oil increased during the week by only 633 contracts to 431,016 contracts. 1,939 Long positions were closed and 2,572 Short positions were covered.

CFTC NYMEX WTI Crude Oil Non-Commercials Net Positions



NYMEX Front-Month WTI Crude Oil Contract (\$/Barrel)

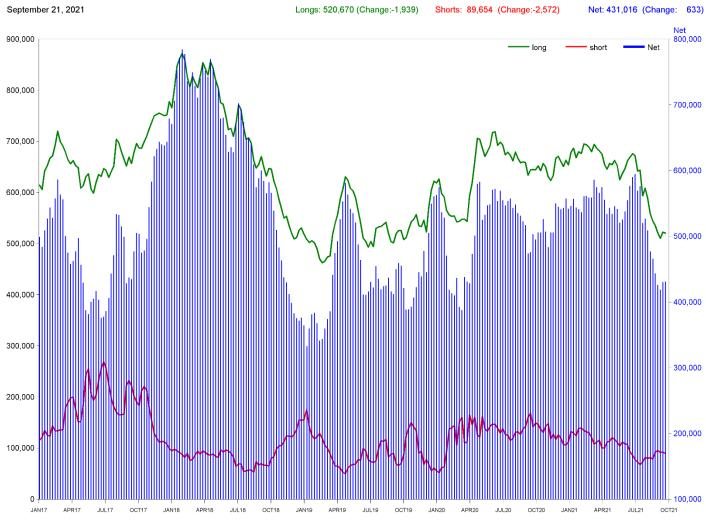
Week Ending September 21, 2021 Highlighted



NYMEX Front-Month WTI Crude Oil Contract (\$/Barrel) Week Ending September 21, 2021 Highlighted Change in Funds Net Long Positions \$76 20,000 -10,000 \$72 \$70 -10,000 \$66 -30,000 \$64 -40,000 \$62 -50,000 \$60 -60,000 20JUL 27JUL 03AUG 10AUG 17AUG 24AUG 31 AUG 07SEP 14SEP 21SEP 28SEP 13JUL

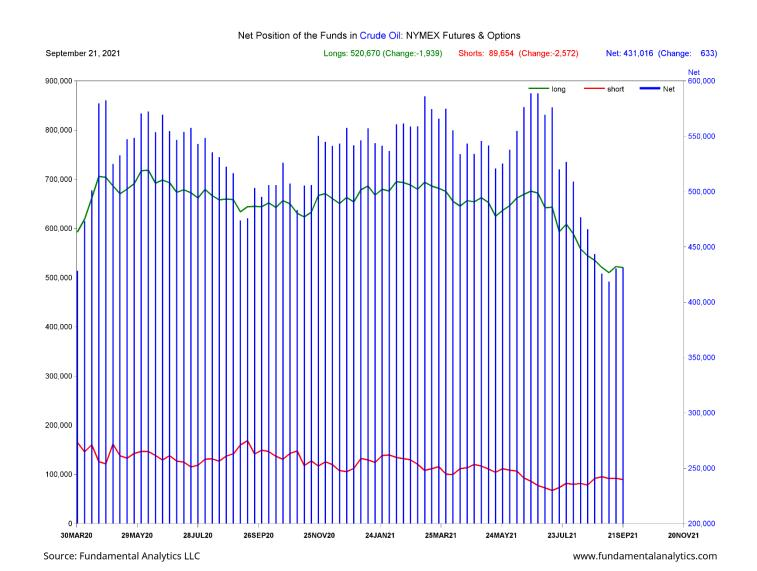
Sources: CFTC Fundamental Analytics LLC www.fundamentalanalytics.com

Net Position of the Funds in WTI Crude Oil: NYMEX Futures & Options



Source: Fundamental Analytics LLC

www.fundamental analytics.com



Net Position of the Funds in WTI Crude Oil : NYMEX Futures & Options

