

# **Net Long Positions of the Funds in NYMEX Crude Oil Futures + Options**

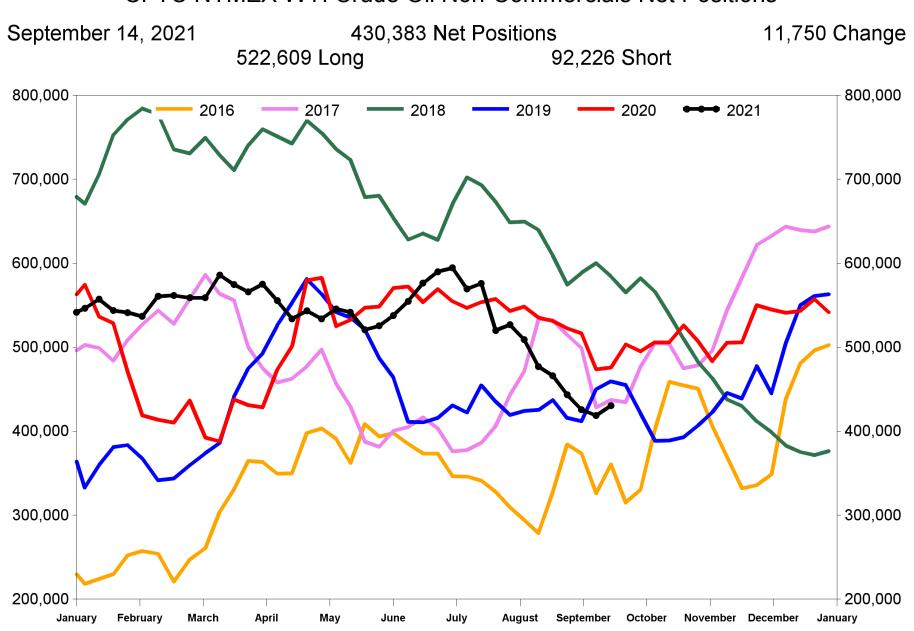
# COMMODITY FLITLIRES TRADING COMMISSION NYMEX WTI Crude Oil Commitment of Traders

Data for week ending September 14, 2021 Release Date: September 17, 2021

	Funds Long	Week Change	Funds Short We	ek Change	Net Long Positions	Week Change
31AUG21	521,134	-14,285	95,357	3,542	425,777	-17,827
07SEP21	510,442	-10,692	91,809	-3,548	418,633	-7,144
14SEP21	522,609	12,167	92,226	417	430,383	11,750

The CFTC Commitment of Traders Report as of Tuesday, September 14, 2021 shows the Non-Commercials Net Long Positions in WTI Crude Oil increased during the week by 11,750 contracts to 430,383 contracts. 12,167 Long positions were established and only 417 new Short positions were added.

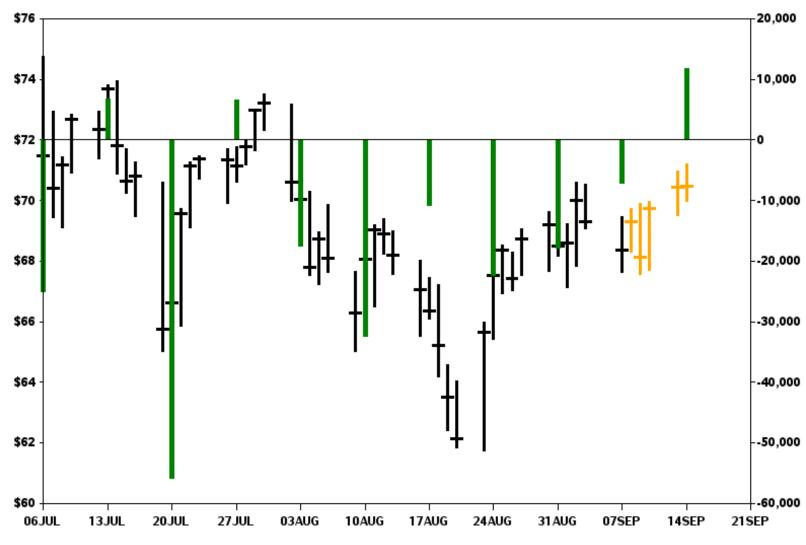
## CFTC NYMEX WTI Crude Oil Non-Commercials Net Positions



Source: Fundamental Analytics LLC www.fundamentalanalytics.com

Week Ending September 14, 2021 Highlighted

Change in Funds Net Long Positions 11,750

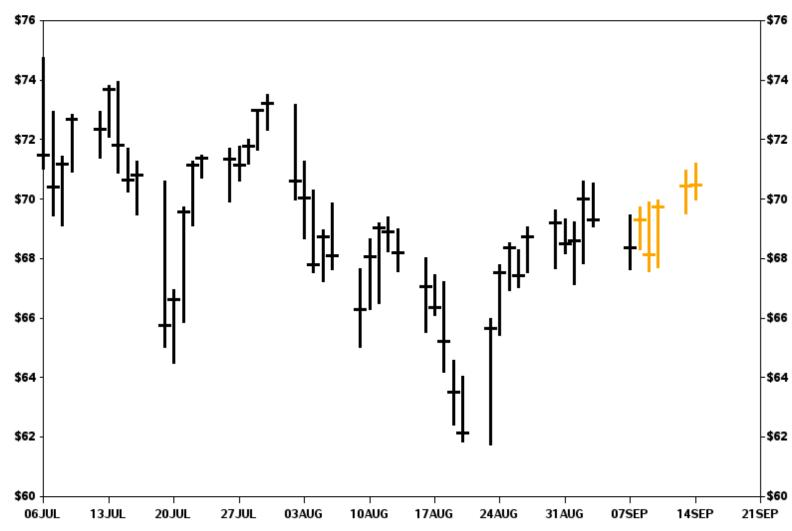


Sources: CFTC Fundamental Analytics LLC

www.fundamentalanalytics.com

### NYMEX Front-Month WTI Crude Oil Contract (\$/Barrel)

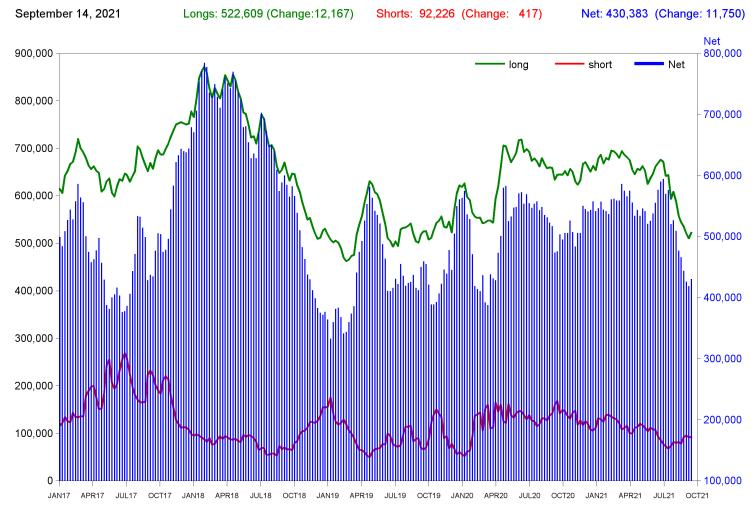
Week Ending September 14, 2021 Highlighted



Sources: CFTC Fundamental Analytics LLC

www.fundamentalanalytics.com

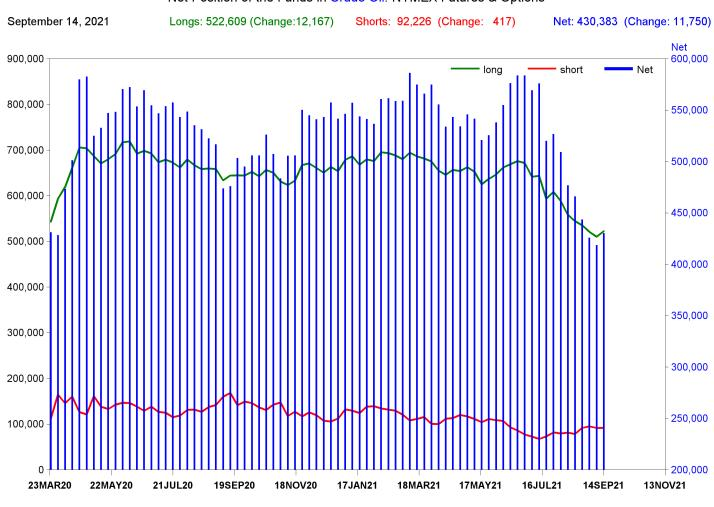
#### Net Position of the Funds in WTI Crude Oil: NYMEX Futures & Options



Source: Fundamental Analytics LLC

www.fundamental analytics.com

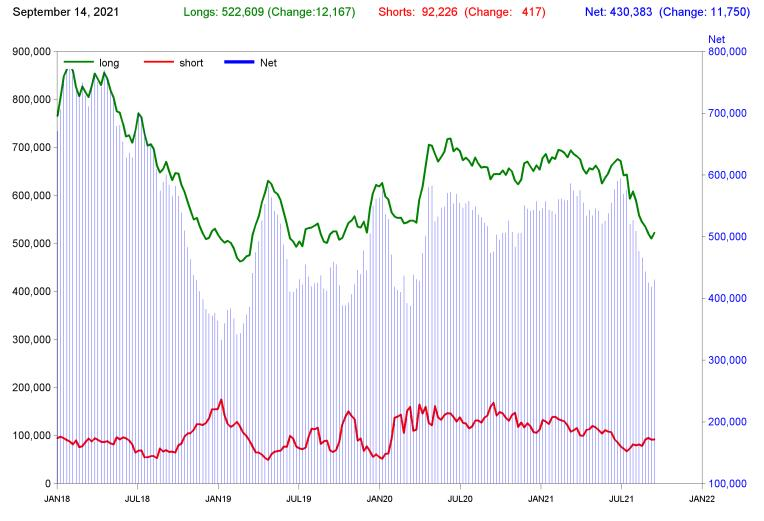




Source: Fundamental Analytics LLC

www.fundamental analytics.com

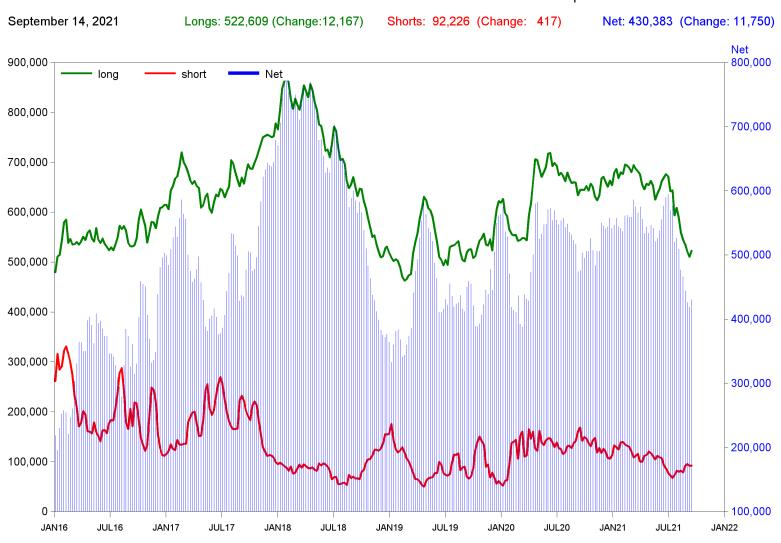
#### Net Position of the Funds in WTI Crude Oil: NYMEX Futures & Options



Source: Fundamental Analytics LLC

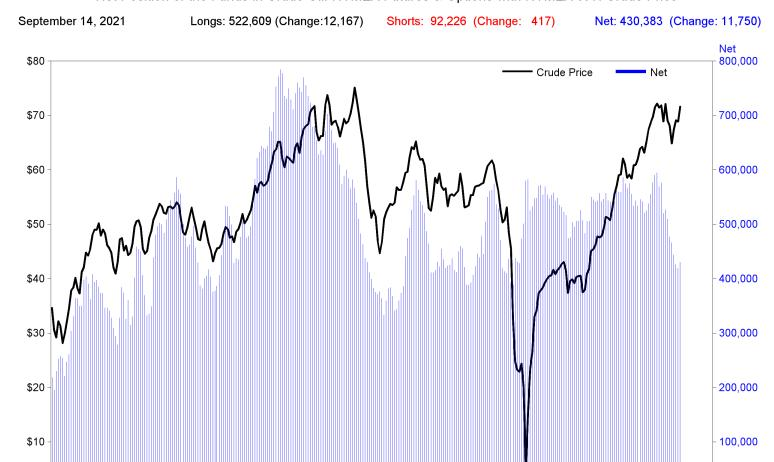
www.fundamental analytics.com

## Net Position of the Funds in WTI Crude Oil: NYMEX Futures & Options



Source: Fundamental Analytics LLC

www.fundamental analytics.com



Source: Fundamental Analytics LLC

JAN17

JUL17

JAN18

JUL18

JAN19

JUL19

JAN20

JUL20

JAN21

JUL16

\$0

JAN16

www.fundamental analytics.com

JUL21

- 0

JAN22