

# **Net Long Positions of the Funds in NYMEX Crude Oil Futures + Options**

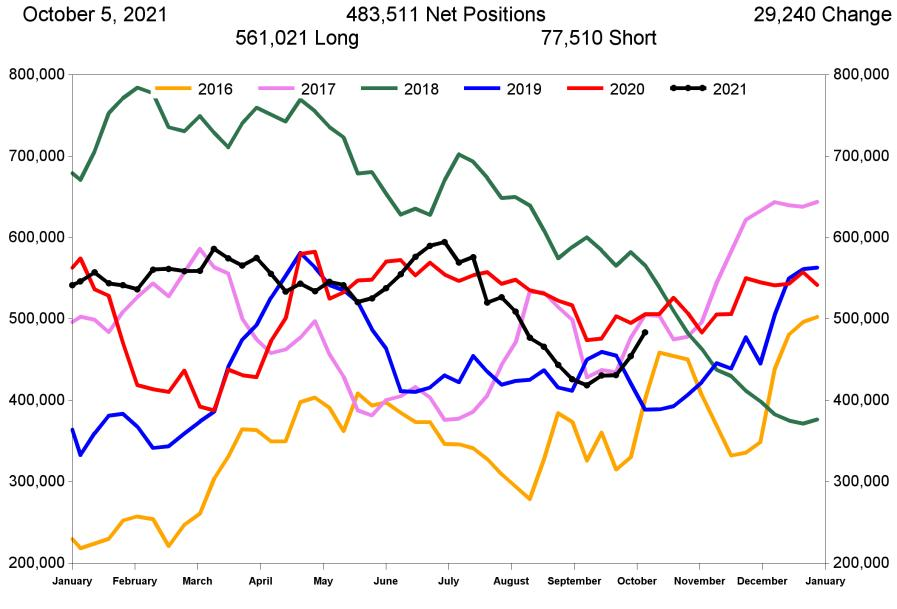
COMMODITY FUTURES TRADING COMMISSION NYMEX WTI Crude Oil Commitment of Traders

Data for week ending October 5, 2021 Release Date: October 8, 2021

	Funds Long	Week Change	Funds Short Week	Change	Net Long Positions	Week Change
21SEP21	520,670	-1,939	89,654	-2,572	431,016	633
28SEP21	544,950	24,280	90,679	1,025	454,271	23,255
05OCT21	561,021	16,071	77,510	-13,169	483,511	29,240

The CFTC Commitment of Traders Report as of Tuesday, October 5, 2021 shows the Non-Commercials Net Long Positions in WTI Crude Oil increased during the week by 29,240 contracts to 483,511 contracts. 16,071 Long positions were added and 13,169 Short positions were covered.

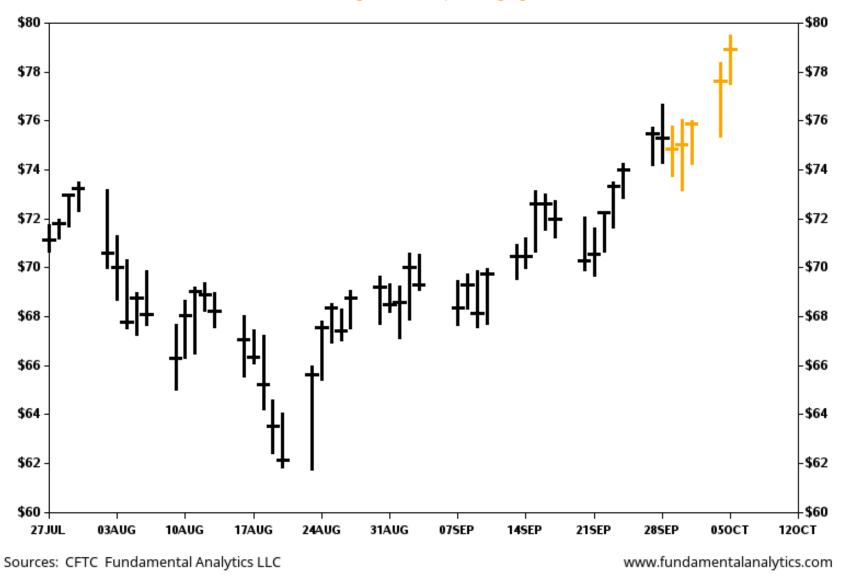




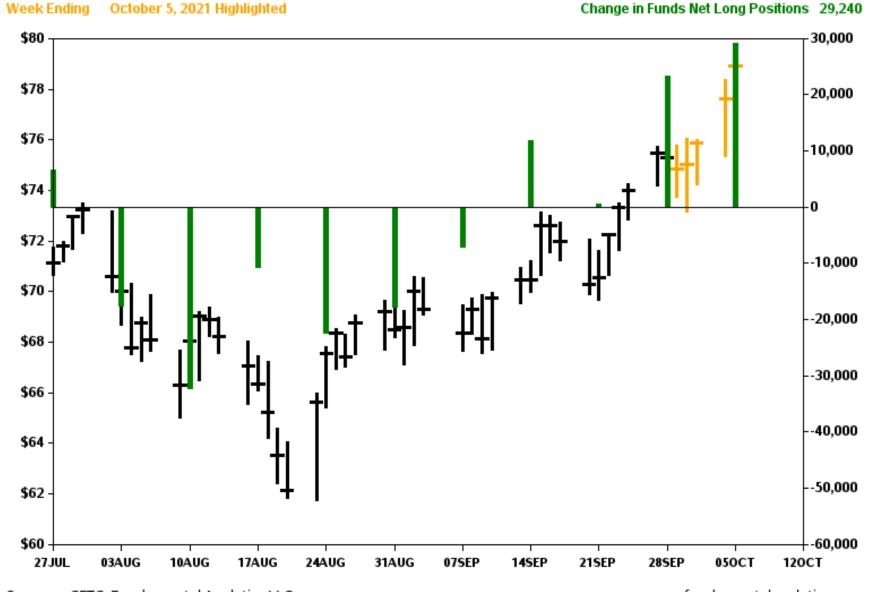
Source: Fundamental Analytics LLC

#### NYMEX Front-Month WTI Crude Oil Contract (\$/Barrel)

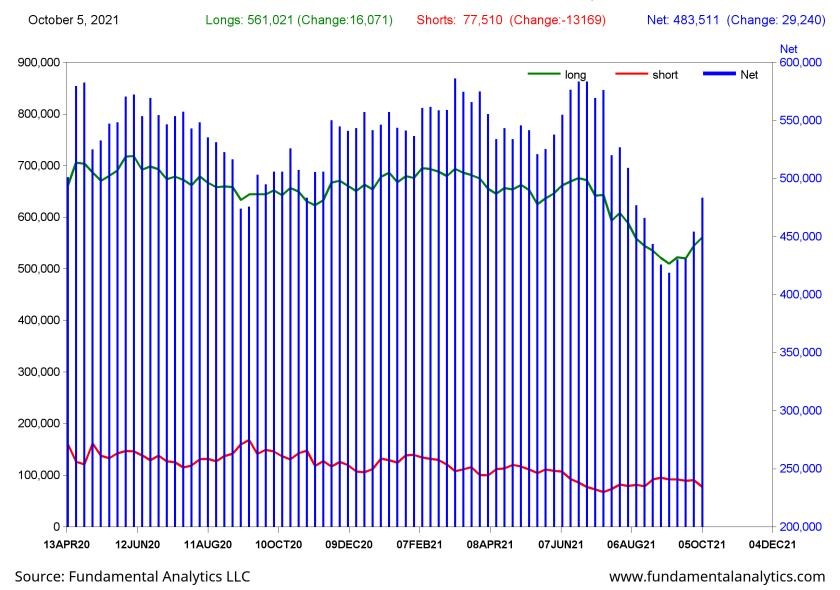




# NYMEX Front-Month WTI Crude Oil Contract (\$/Barrel)



Sources: CFTC Fundamental Analytics LLC



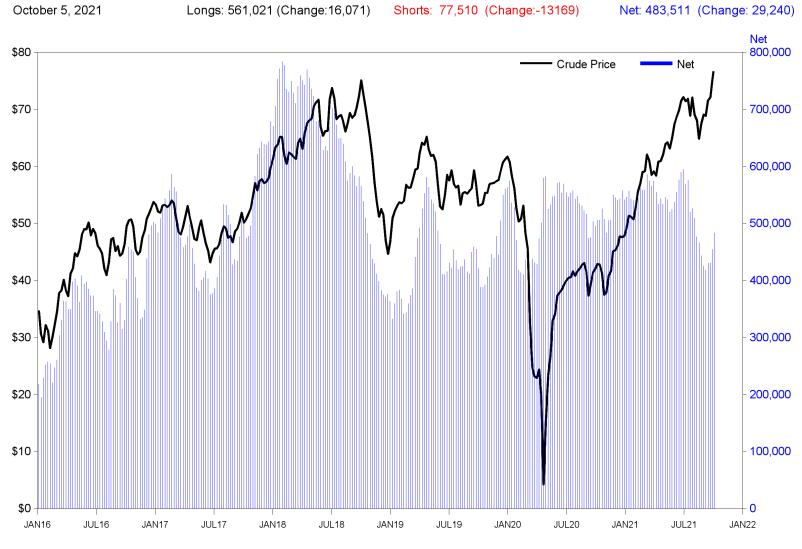
## Net Position of the Funds in Crude Oil: NYMEX Futures & Options

Net Position of the Funds in WTI Crude Oil : NYMEX Futures & Options





Source: Fundamental Analytics LLC



### Net Position of the Funds in Crude Oil: NYMEX Futures & Options with NYMEX WTI Crude Price

Source: Fundamental Analytics LLC