

## **Net Long Positions of the Funds in NYMEX Crude Oil Futures + Options**

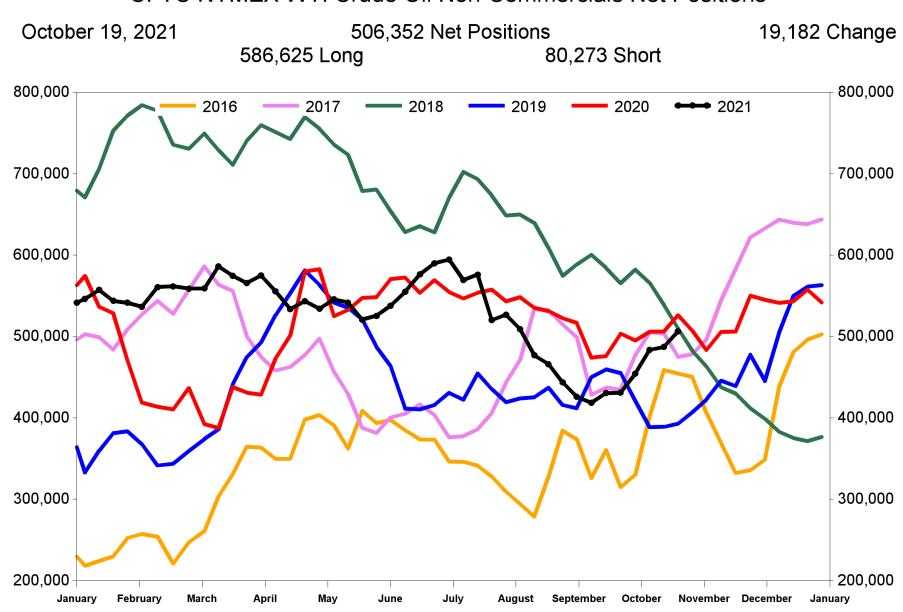
# COMMODITY FUTURES TRADING COMMISSION NYMEX WTI Crude Oil Commitment of Traders

Data for week ending October 19, 2021 Release Date: October 22, 2021

	Funds Long	Week Change Funds	Short Week	Change	Net Long Positions	Week Change
05OCT21	561,021	16,071	77,510	-13,169	483,511	29,240
12OCT21	571,883	10,862	84,713	7,203	487,170	3,659
19OCT21	586,625	14,742	80,273	-4,440	506,352	19,182

The CFTC Commitment of Traders Report as of Tuesday, October 19, 2021 shows the Non-Commercials Net Long Positions in WTI Crude Oil increased during the week by 19,182 contracts to 506,352 contracts. 14,742 Long positions were added and 4,440 Short positions were covered.

## CFTC NYMEX WTI Crude Oil Non-Commercials Net Positions

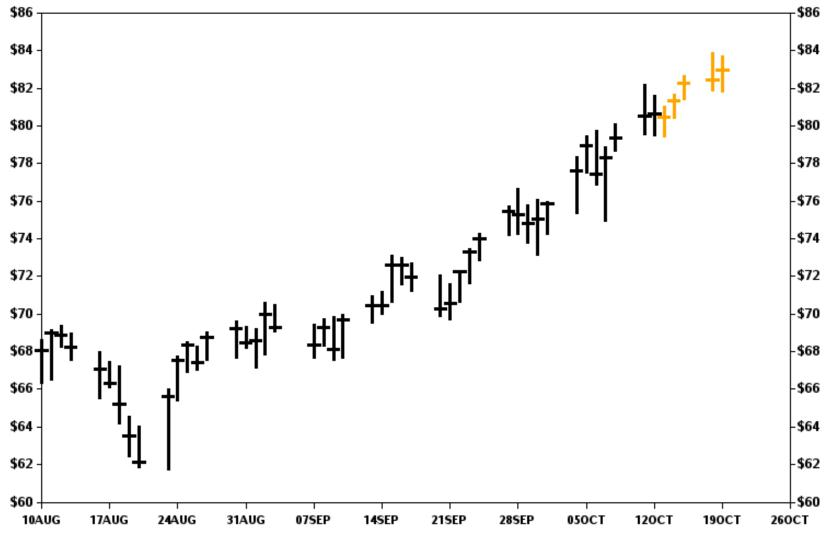


Source: Fundamental Analytics LLC

www.fundamentalanalytics.com

#### NYMEX Front-Month WTI Crude Oil Contract (\$/Barrel)

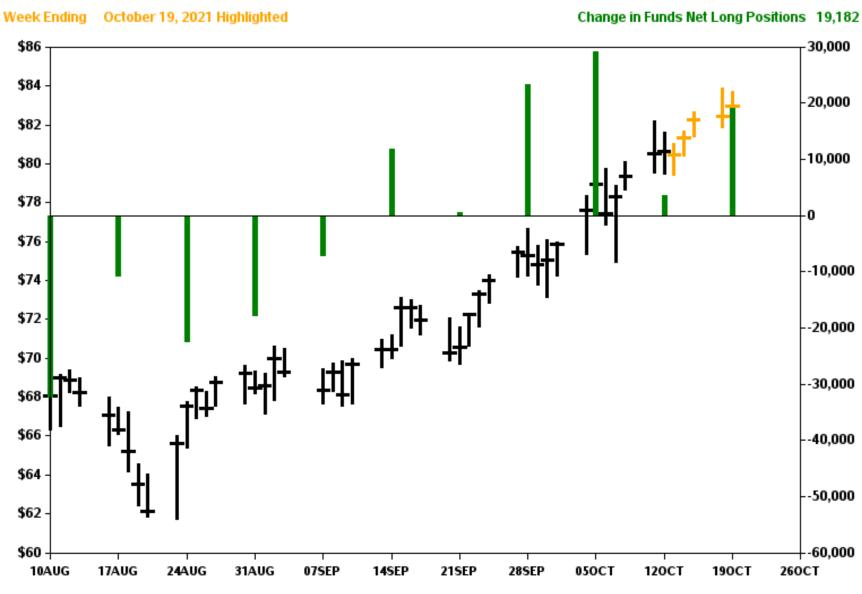
Week Ending October 19, 2021 Highlighted



Sources: CFTC Fundamental Analytics LLC

www.fundamentalanalytics.com

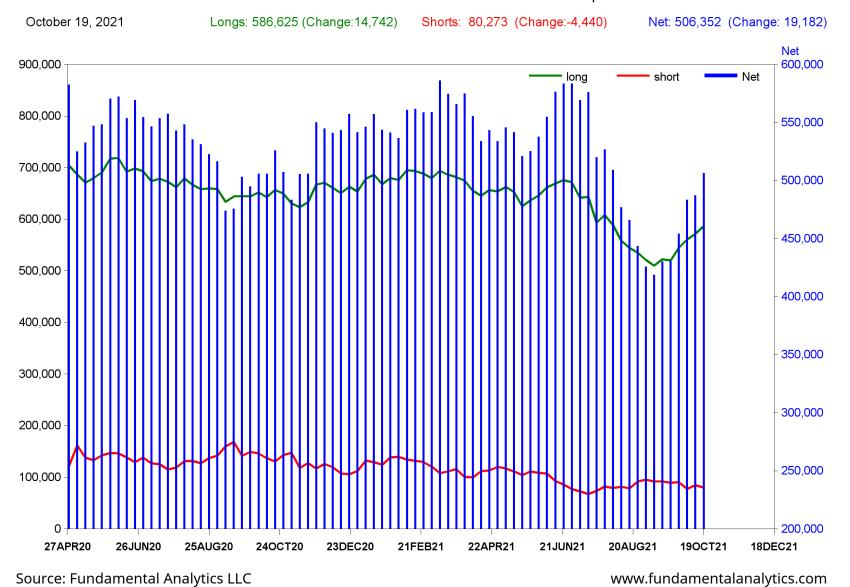
### NYMEX Front-Month WTI Crude Oil Contract (\$/Barrel)



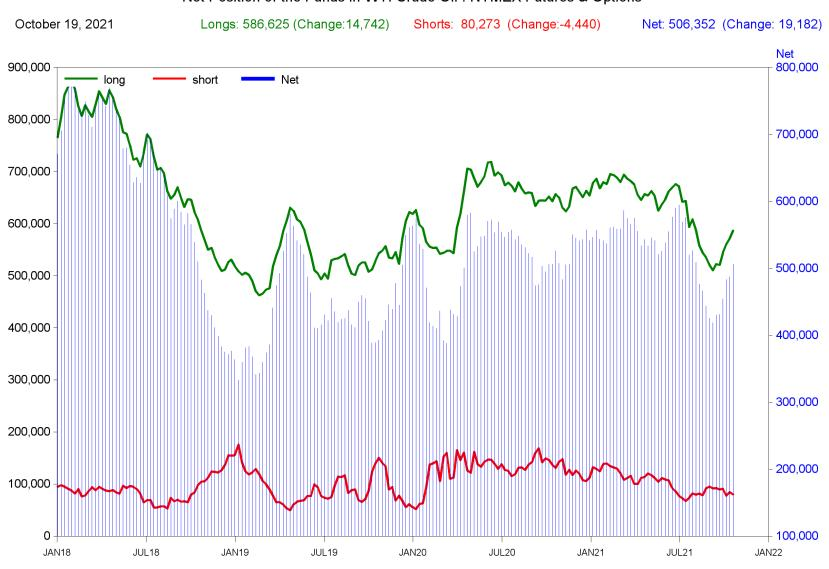
Sources: CFTC Fundamental Analytics LLC

www.fundamentalanalytics.com

#### Net Position of the Funds in Crude Oil: NYMEX Futures & Options



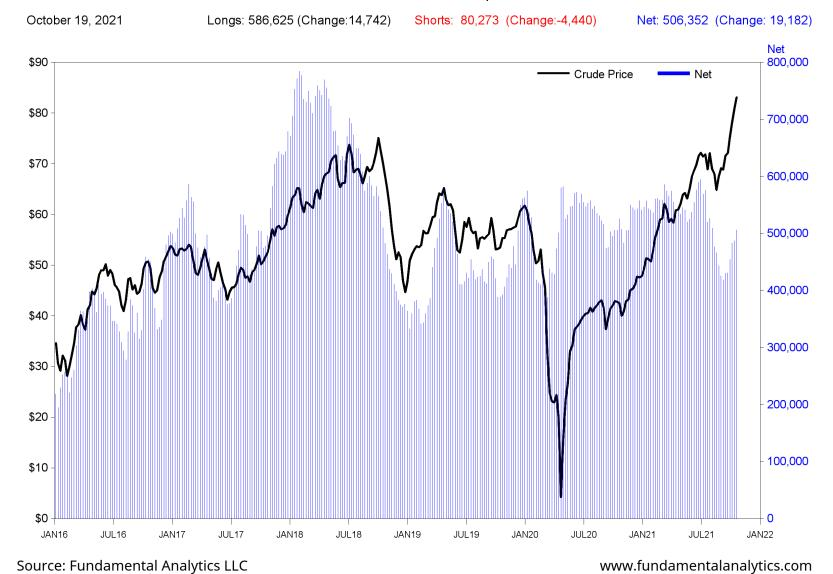
## Net Position of the Funds in WTI Crude Oil : NYMEX Futures & Options

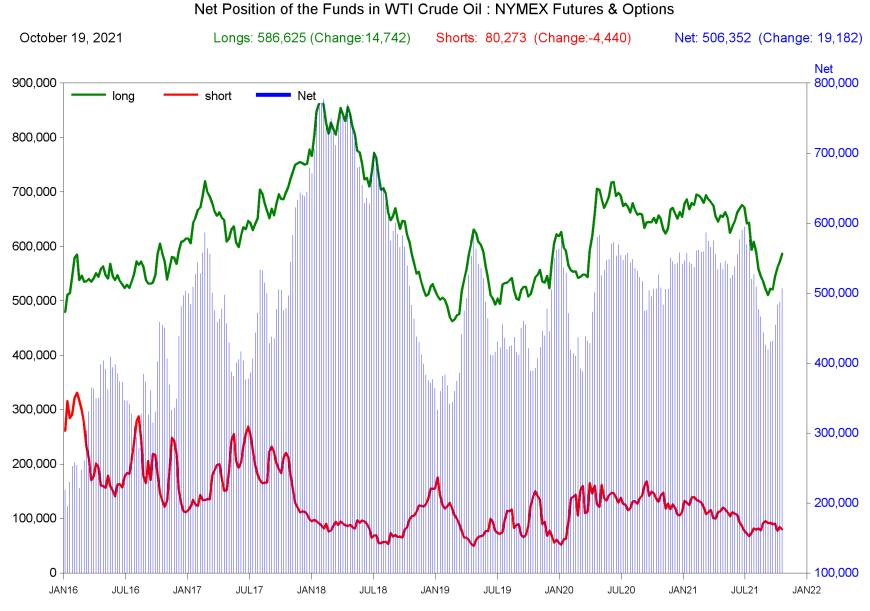


Source: Fundamental Analytics LLC

www.fundamentalanalytics.com

#### Net Position of the Funds in Crude Oil: NYMEX Futures & Options with NYMEX WTI Crude Price





Source: Fundamental Analytics LLC www.fundamentalanalytics.com