

# **Net Long Positions of the Funds in NYMEX Crude Oil Futures + Options**

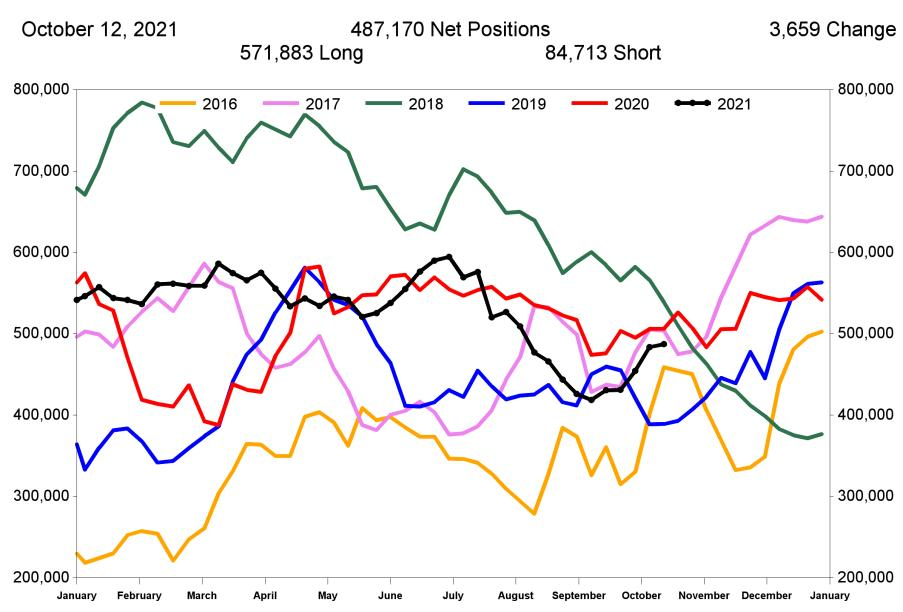
# CFTC NYMEX WTI Crude Oil Commitment of Traders COMMODITY FUTURES TRADING COMMISSION

Data for week ending October 12, 2021 Release Date: October 15, 2021

	Funds Long	Week Change	Funds Short Weel	κ Change	Net Long Positions	Week Change
28SEP21	544,950	24,280	90,679	1,025	454,271	23,255
05OCT21	561,021	16,071	77,510	-13,169	483,511	29,240
12OCT21	571,883	10,862	84,713	7,203	487,170	3,659

The CFTC Commitment of Traders Report as of Tuesday, October 12, 2021 shows the Non-Commercials Net Long Positions in WTI Crude Oil increased during the week by only 3,659 contracts to 487,170 contracts. 10,862 Long positions were added and 17,203 new Short positions were established.

### CFTC NYMEX WTI Crude Oil Non-Commercials Net Positions

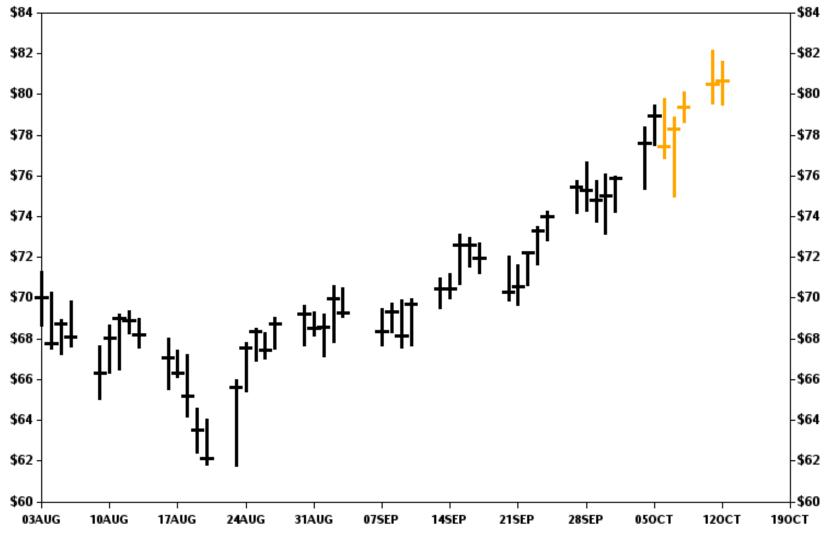


Source: Fundamental Analytics LLC

www.fundamentalanalytics.com

#### NYMEX Front-Month WTI Crude Oil Contract (\$/Barrel)

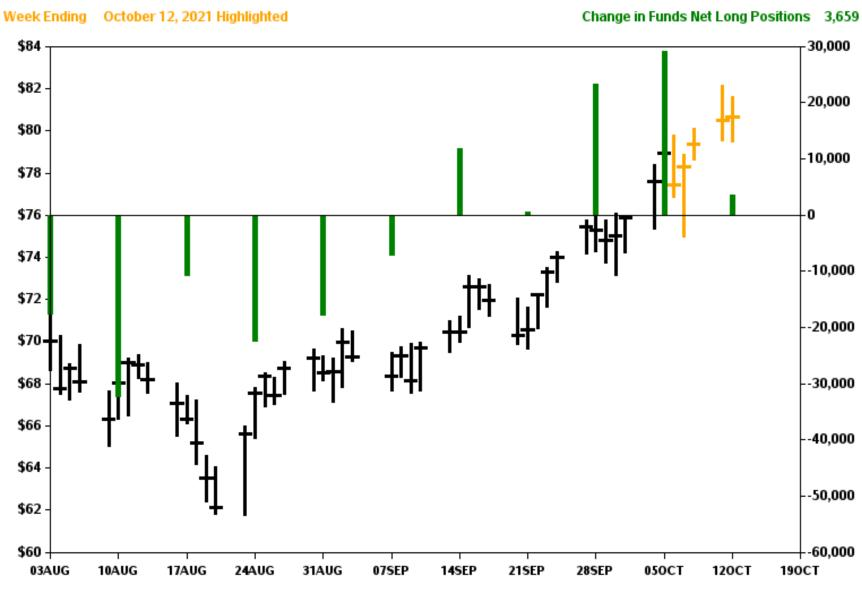
Week Ending October 12, 2021 Highlighted



Sources: CFTC Fundamental Analytics LLC

www.fundamentalanalytics.com

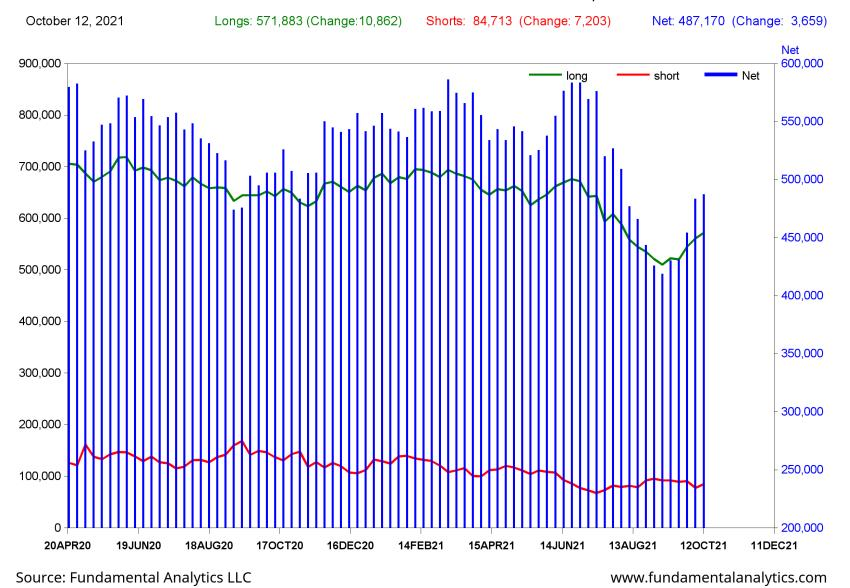
## NYMEX Front-Month WTI Crude Oil Contract (\$/Barrel)



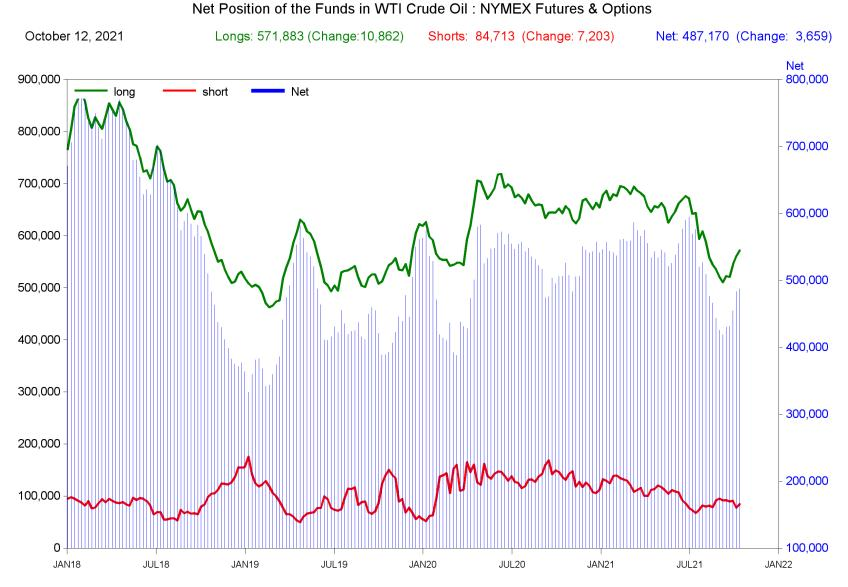
Sources: CFTC Fundamental Analytics LLC

www.fundamentalanalytics.com

#### Net Position of the Funds in Crude Oil: NYMEX Futures & Options

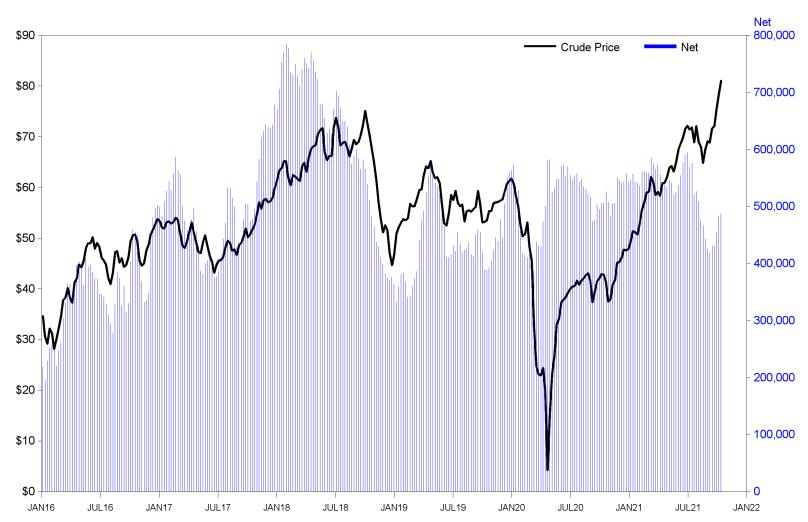


#### ....



Source: Fundamental Analytics LLC

www.fundamentalanalytics.com



Source: Fundamental Analytics LLC

www.fundamental analytics.com