

Net Long Positions of the Funds in NYMEX Crude Oil Futures + Options

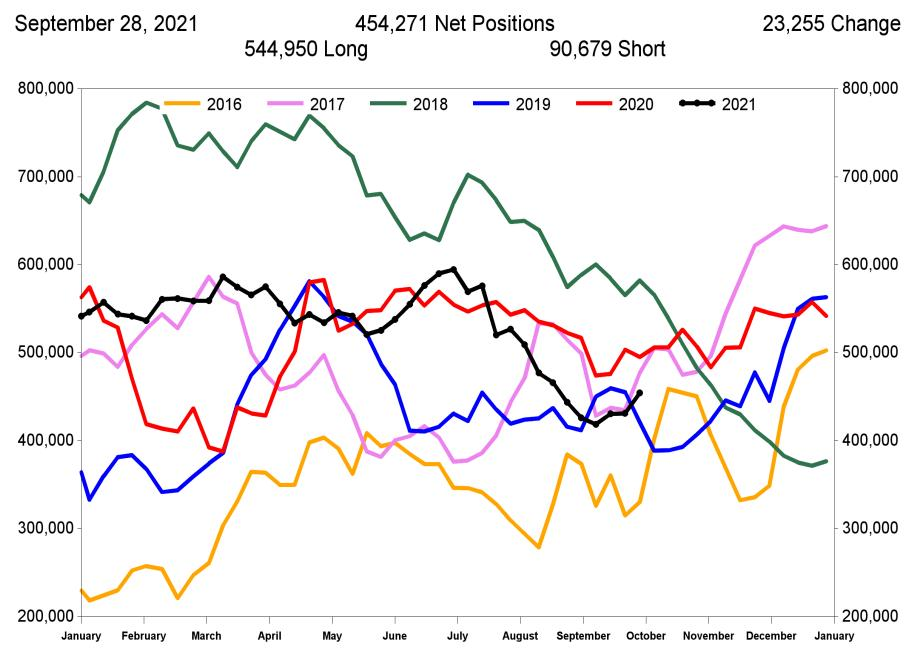
COMMODITY FUTURES TRADING COMMISSION NYMEX WTI Crude Oil Commitment of Traders

Data for week ending September 28, 2021 Release Date: October 1, 2021

	Funds Long	Week Change	Funds Short Week	Change	Net Long Positions	Week Change
14SEP21	522,609	12,167	92,226	417	430,383	11,750
21SEP21	520,670	-1,939	89,654	-2,572	431,016	633
28SEP21	544,950	24,280	90,679	1,025	454,271	23,255

The CFTC Commitment of Traders Report as of Tuesday, September 28, 2021 shows the Non-Commercials Net Long Positions in WTI Crude Oil increased during the week by only 23,255 contracts to 454,271 contracts. 24,280 Long positions were added and 1,025 Short positions were established.

CFTC NYMEX WTI Crude Oil Non-Commercials Net Positions

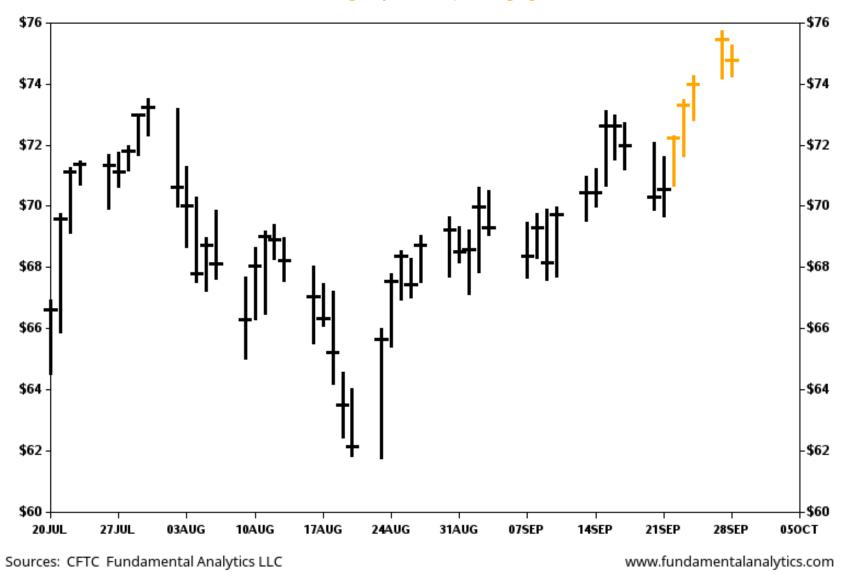


Source: Fundamental Analytics LLC

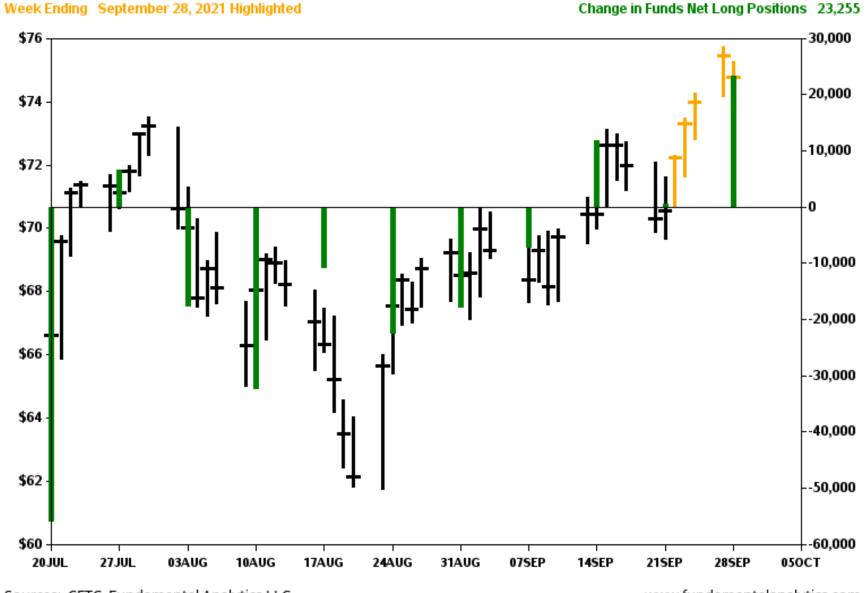
www.fundamentalanalytics.com

NYMEX Front-Month WTI Crude Oil Contract (\$/Barrel)

Week Ending September 28, 2021 Highlighted

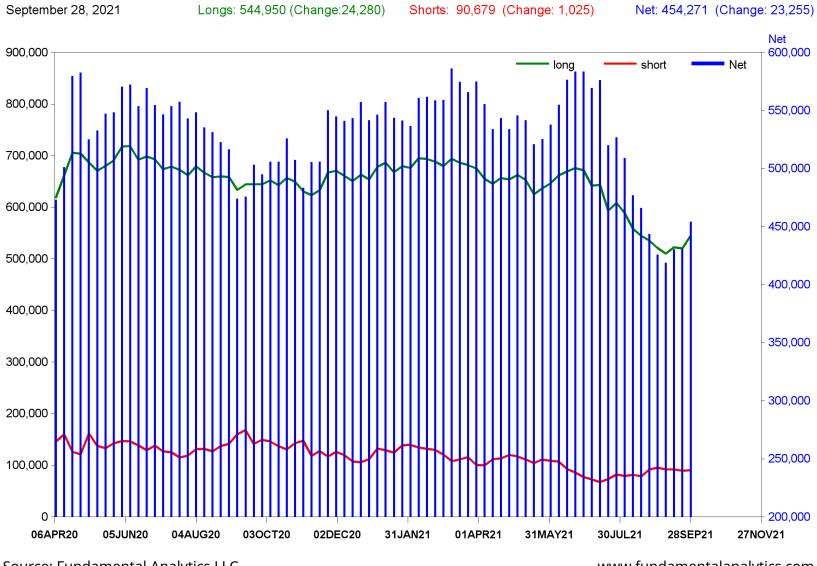


NYMEX Front-Month WTI Crude Oil Contract (\$/Barrel)



Sources: CFTC Fundamental Analytics LLC

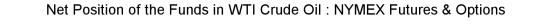
www.fundamentalanalytics.com



Net Position of the Funds in Crude Oil: NYMEX Futures & Options

Source: Fundamental Analytics LLC

www.fundamentalanalytics.com

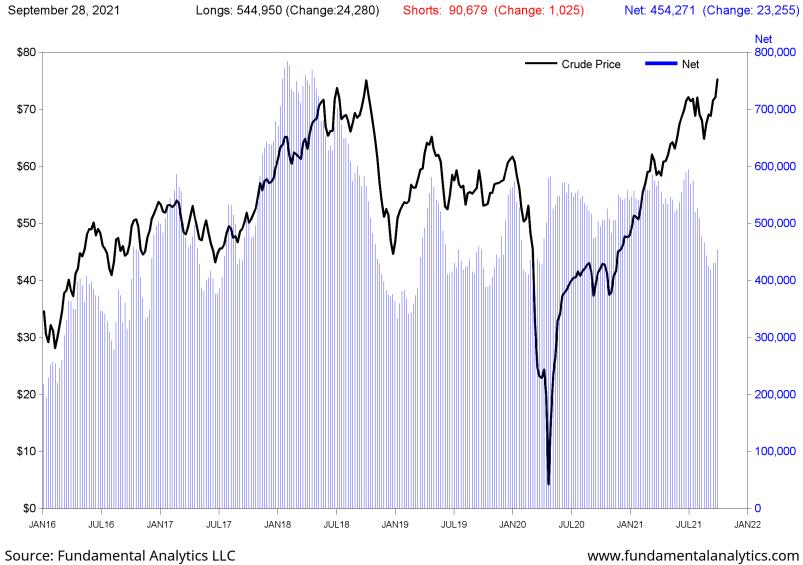






Source: Fundamental Analytics LLC

www.fundamentalanalytics.com



Net Position of the Funds in Crude Oil: NYMEX Futures & Options with NYMEX WTI Crude Price