

Net Long Positions of the Funds in NYMEX Crude Oil Futures + Options

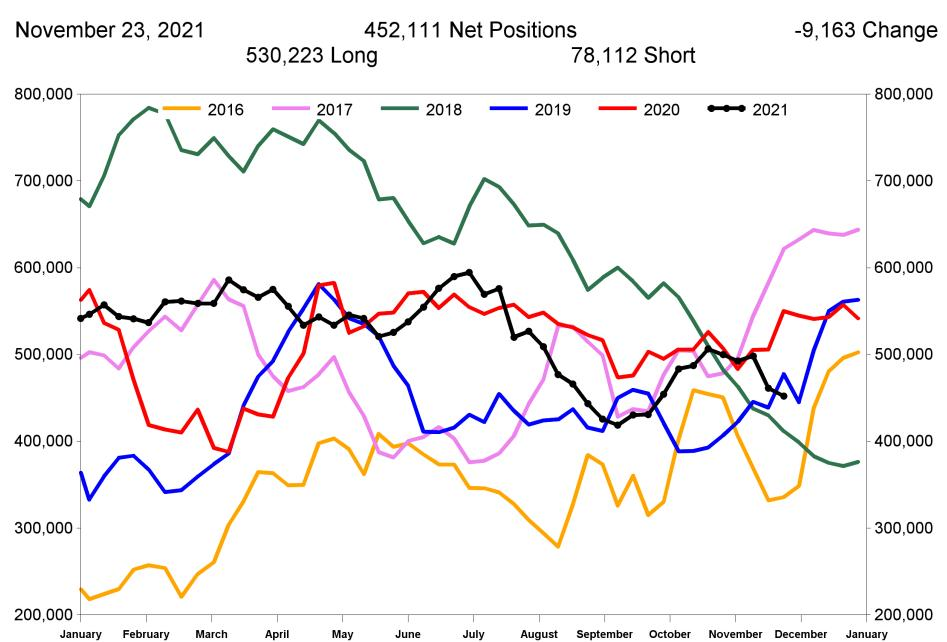


Data for week ending November 23, 2021 Release Date: November 29, 2021

	Funds Long	Week Change	Funds Short We	ek Change	Net Long Positions	Week Change
09NOV21	569,710	7,397	71,420	1,746	498,290	5,651
16NOV21	527,856	-41,854	66,582	-4,838	461,274	-37,016
23NOV21	530,223	2,367	78,112	11,530	452,111	-9,163

The CFTC Commitment of Traders Report as of Tuesday, November 23, 2021 shows the Non-Commercials Net Long Positions in WTI Crude Oil decreased during the week by 9,163 contracts to 452,111 contracts. 2,367 Long positions were added and 11,530 Short positions were established.

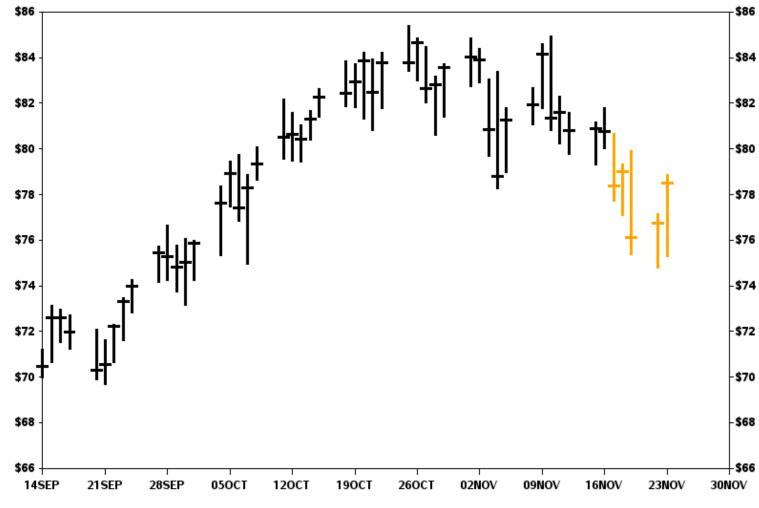
CFTC NYMEX WTI Crude Oil Non-Commercials Net Positions



Source: Fundamental Analytics LLC www.fundamentalanalytics.com

NYMEX Front-Month WTI Crude Oil Contract (\$/Barrel)

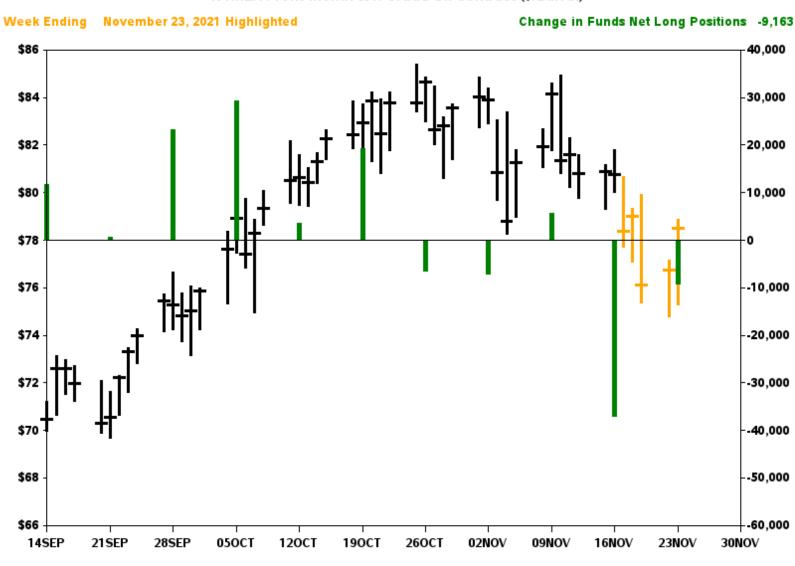
Week Ending November 23, 2021 Highlighted



Sources: CFTC Fundamental Analytics LLC

www.fundamentalanalytics.com

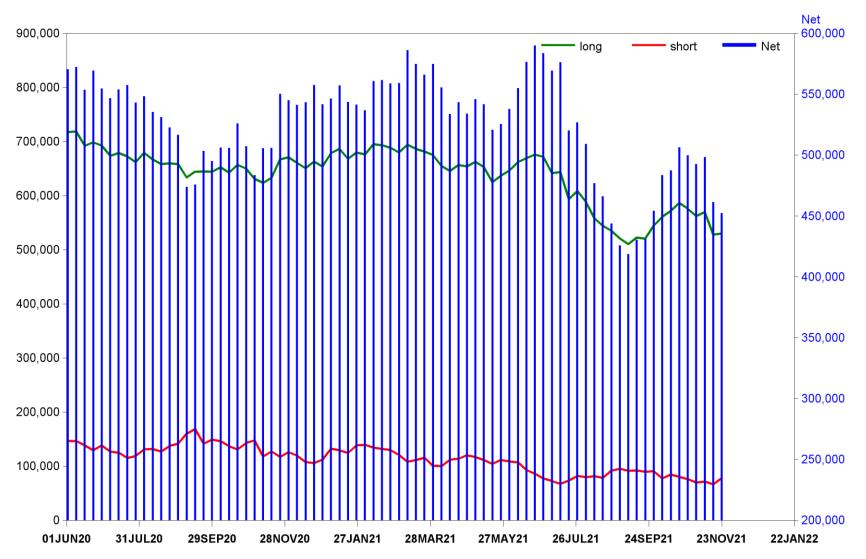
NYMEX Front-Month WTI Crude Oil Contract (\$/Barrel)



Sources: CFTC Fundamental Analytics LLC

www.fundamentalanalytics.com

November 23, 2021 Longs: 530,223 (Change: 2,367) Shorts: 78,112 (Change: 11,530) Net: 452,111 (Change: -9,163)

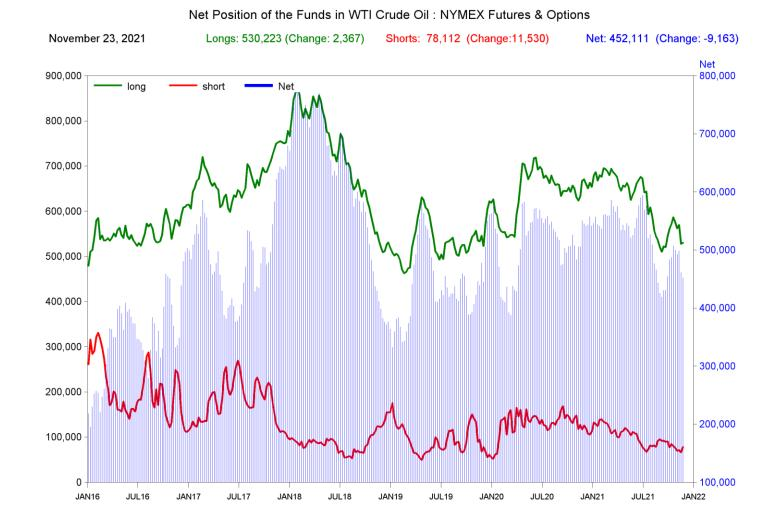


Source: Fundamental Analytics LLC

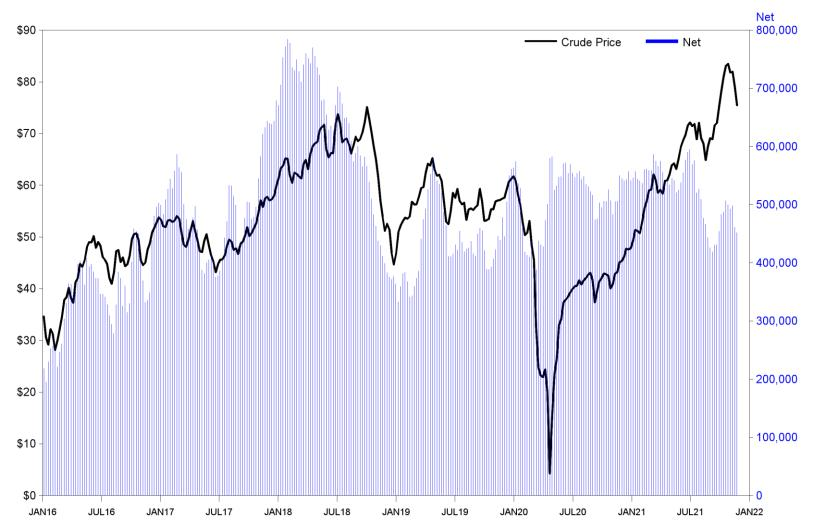
Source: Fundamental Analytics LLC

www.fundamentalanalytics.com

www.fundamentalanalytics.com







Source: Fundamental Analytics LLC

www.fundamental analytics.com