

Net Long Positions of the Funds in NYMEX Crude Oil Futures + Options

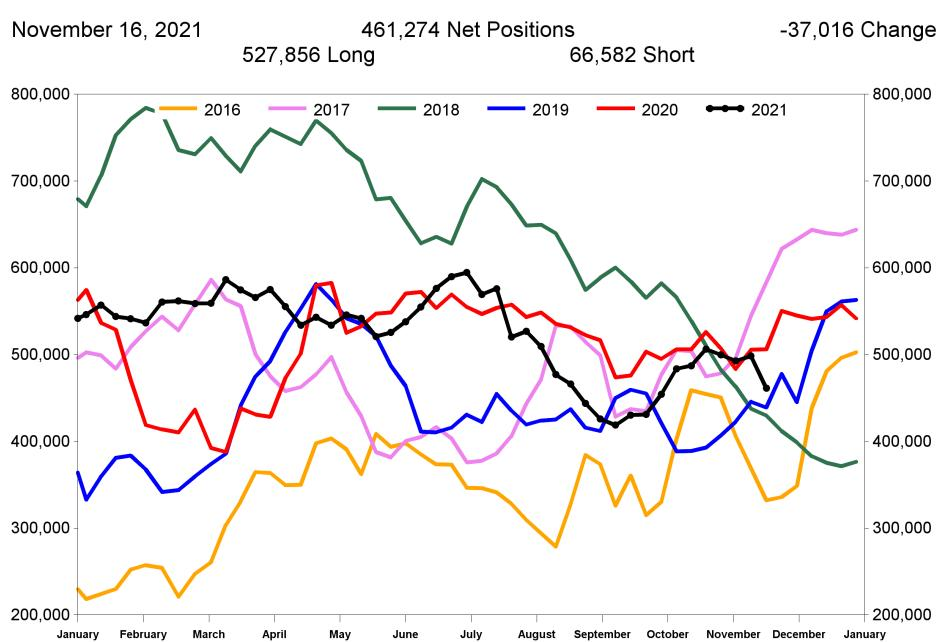
COMMODITY FUTURES TRADING COMMISSION NYMEX WTI Crude Oil Commitment of Traders

Data for week ending November 16, 2021 Release Date: November 19, 2021

	Funds Long	Week Change	Funds Short We	ek Change	Net Long Positions	Week Change
02NOV21	562,313	-13,656	69,674	-6,513	492,639	-7,143
09NOV21	569,710	7,397	71,420	1,746	498,290	5,651
16NOV21	527,856	-41,854	66,582	-4,838	461,274	-37,016

The CFTC Commitment of Traders Report as of Tuesday, November 16, 2021 shows the Non-Commercials Net Long Positions in WTI Crude Oil decreased during the week by 37,017 contracts to 461,274 contracts. 41,854 Long positions were closed and 4,838 Short positions were covered.

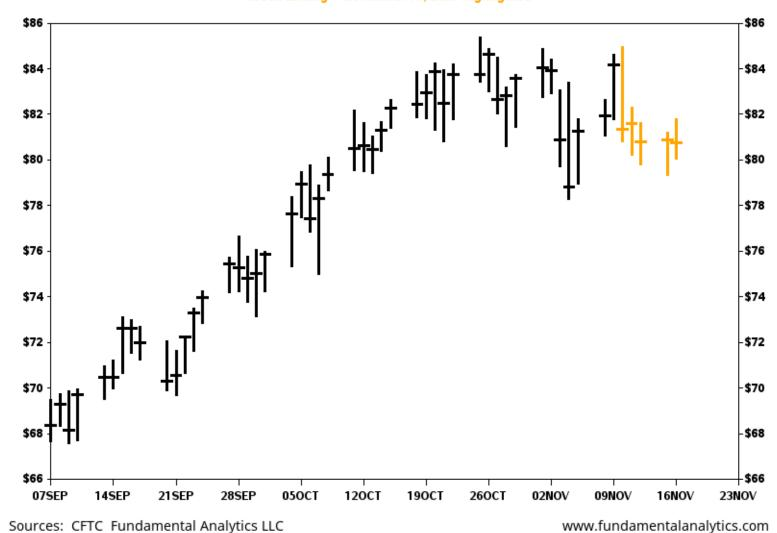
CFTC NYMEX WTI Crude Oil Non-Commercials Net Positions



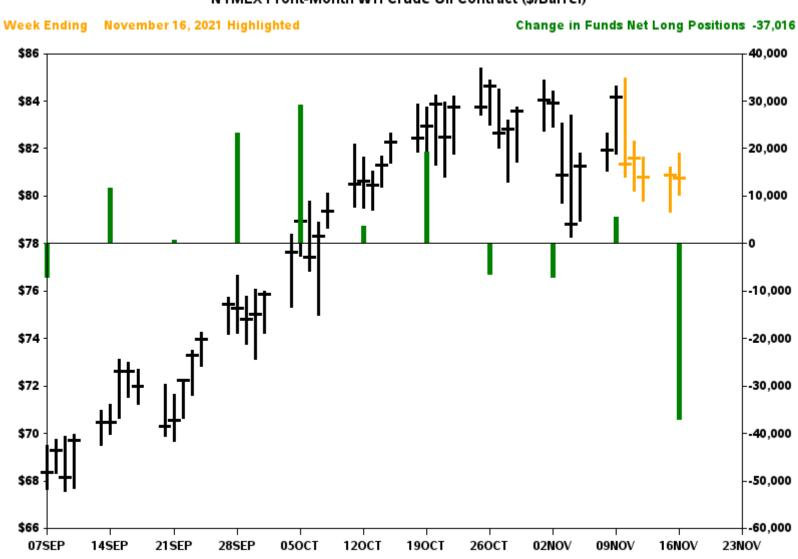
Source: Fundamental Analytics LLC www.fundamentalanalytics.com

NYMEX Front-Month WTI Crude Oil Contract (\$/Barrel)

Week Ending November 16, 2021 Highlighted



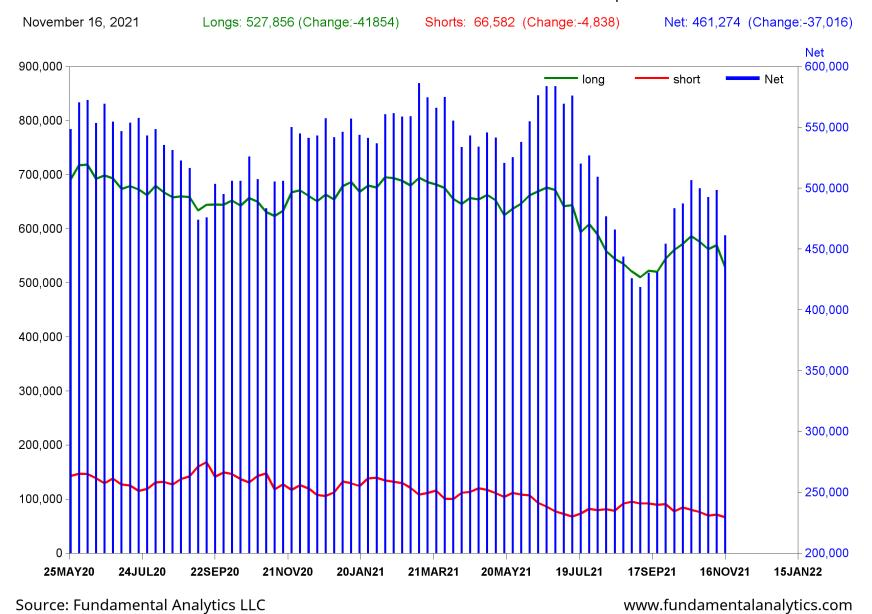
NYMEX Front-Month WTI Crude Oil Contract (\$/Barrel)



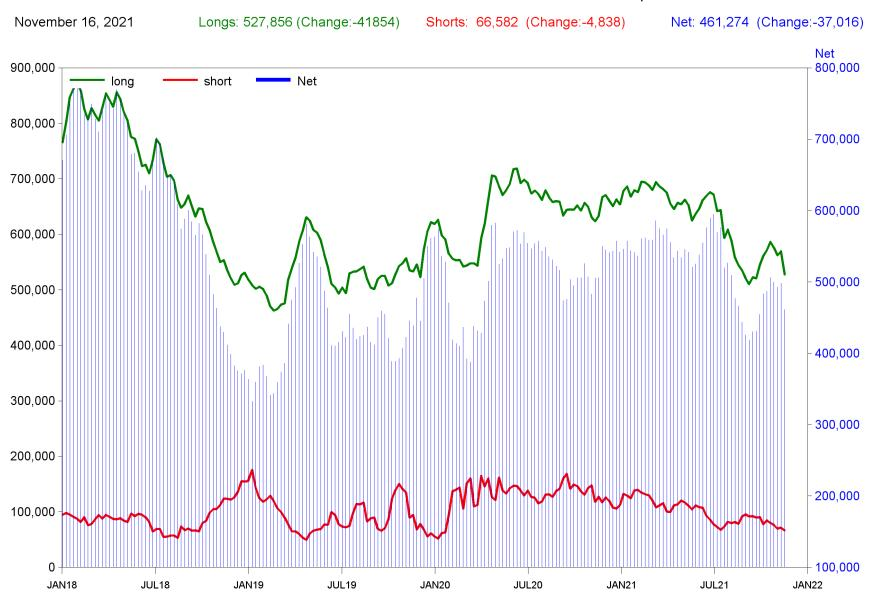
Sources: CFTC Fundamental Analytics LLC

www.fundamental analytics.com

Net Position of the Funds in Crude Oil: NYMEX Futures & Options



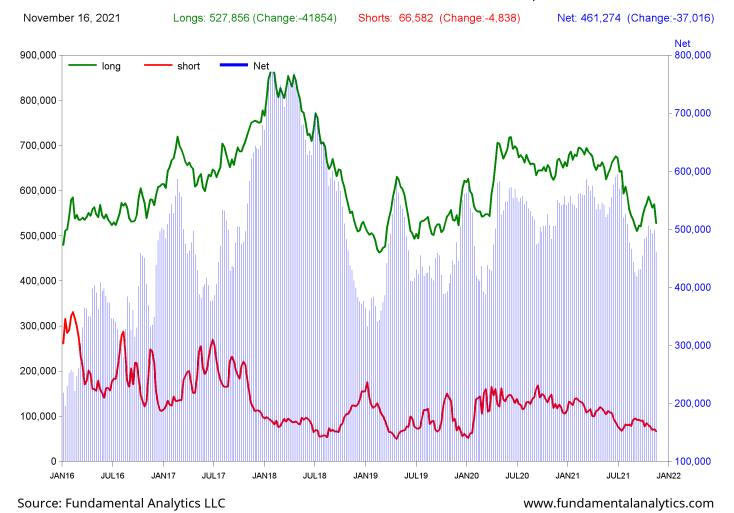
Net Position of the Funds in WTI Crude Oil : NYMEX Futures & Options



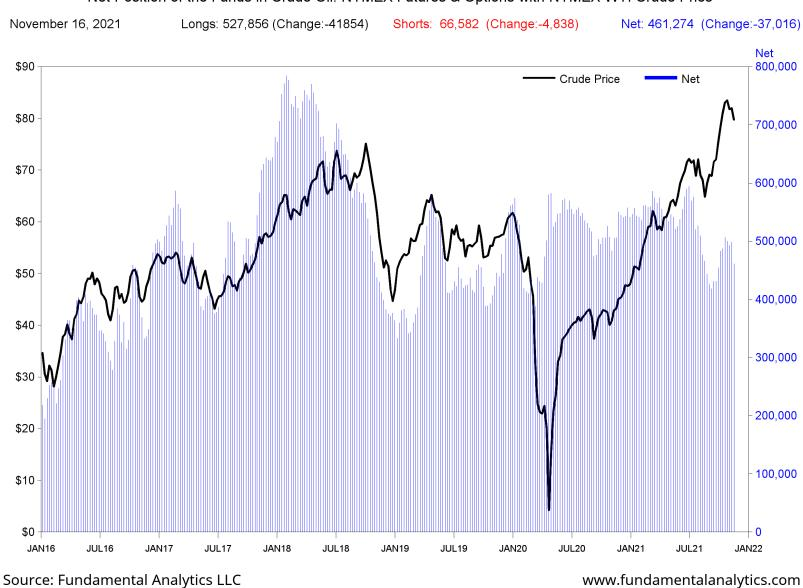
Source: Fundamental Analytics LLC

www.fundamentalanalytics.com

Net Position of the Funds in WTI Crude Oil : NYMEX Futures & Options



Net Position of the Funds in Crude Oil: NYMEX Futures & Options with NYMEX WTI Crude Price



www.fundamentalanalytics.com