

# **Net Long Positions of the Funds in NYMEX Crude Oil Futures + Options**

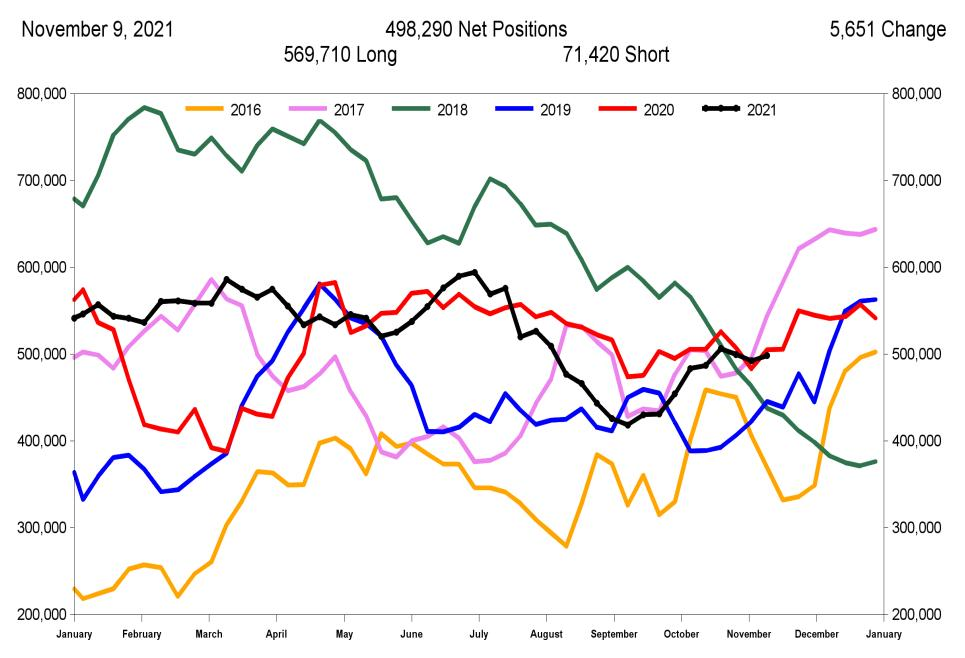
# CFTC NYMEX WTI Crude Oil Commitment of Traders COMMODITY FUTURES TRADING COMMISSION

Data for week ending November 9, 2021 Release Date: November 15, 2021

	Funds Long	Week Change	Funds Short Wee	ek Change	Net Long Positions	Week Change
26OCT21	575,969	-10,656	76,187	-4,086	499,782	-6,570
02NOV21	562,313	-13,656	69,674	-6,513	492,639	-7,143
09NOV21	569,710	7,397	71,420	1,746	498,290	5,651

The CFTC Commitment of Traders Report as of Tuesday, November 9, 2021 shows the Non-Commercials Net Long Positions in WTI Crude Oil increased during the week by 5,651 contracts to 498,290 contracts. 7,397 Long positions were added and 1,746 Short positions were added.

# CFTC NYMEX WTI Crude Oil Non-Commercials Net Positions

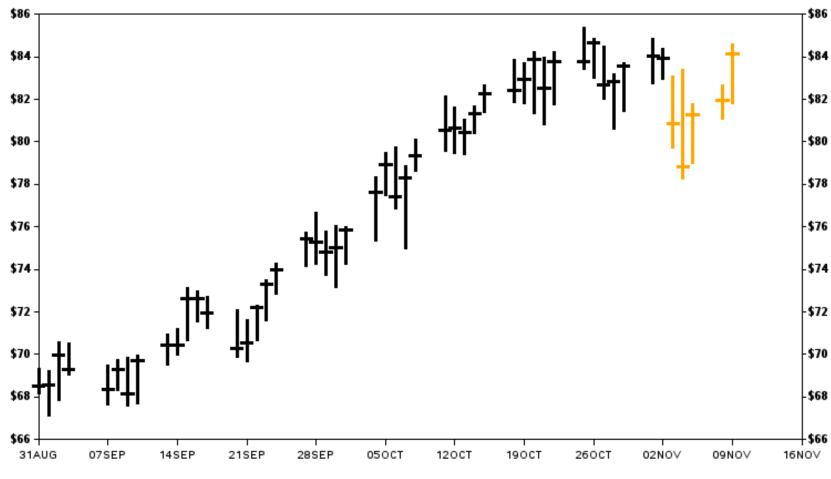


Source: Fundamental Analytics LLC

www.fundamentalanalytics.com

#### NYMEX Front-Month WTI Crude Oil Contract (\$/Barrel)

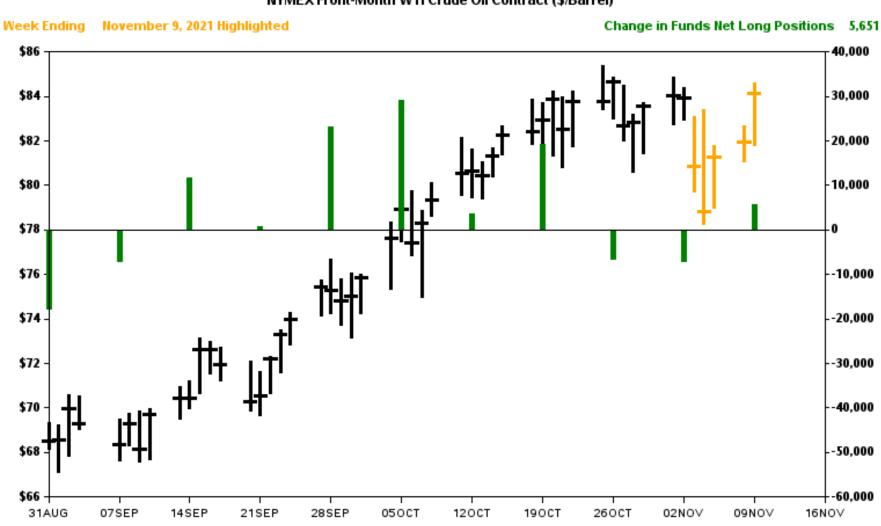
Week Ending November 9, 2021 Highlighted



## Sources: CFTC Fundamental Analytics LLC

#### www.fundamentalanalytics.com

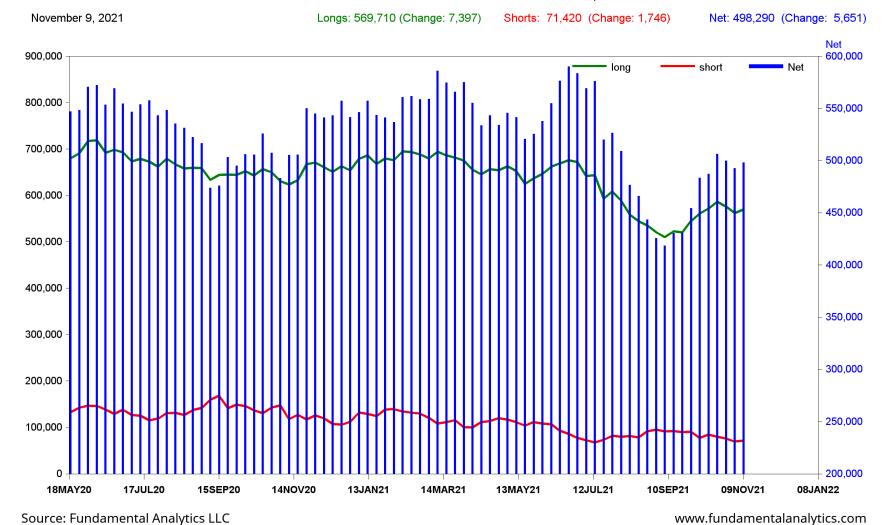
#### NYMEX Front-Month WTI Crude Oil Contract (\$/Barrel)



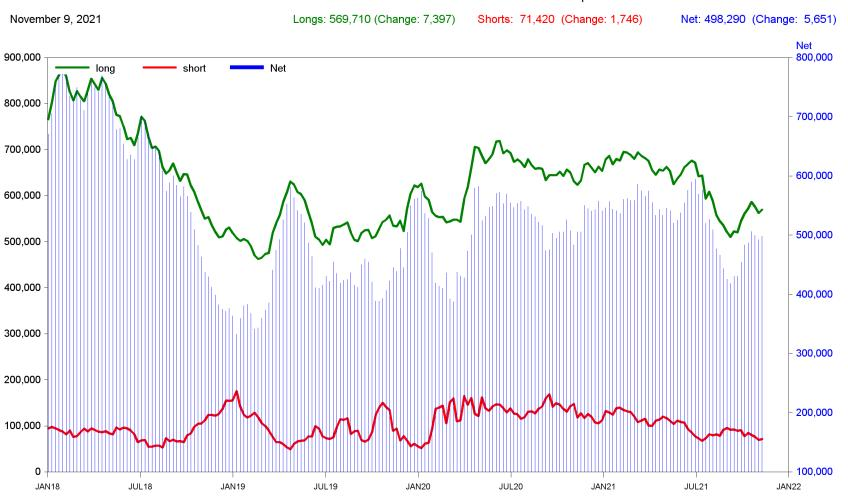
Sources: CFTC Fundamental Analytics LLC

www.fundamentalanalytics.com

#### Net Position of the Funds in Crude Oil: NYMEX Futures & Options



# Net Position of the Funds in WTI Crude Oil: NYMEX Futures & Options



Source: Fundamental Analytics LLC www.fundamentalanalytics.com

www.fundamentalanalytics.com

www.fundamentalanalytics.com

## Net Position of the Funds in Crude Oil: NYMEX Futures & Options with NYMEX WTI Crude Price

Source: Fundamental Analytics LLC

Source: Fundamental Analytics LLC

