

Net Long Positions of the Funds in NYMEX Crude Oil Futures + Options

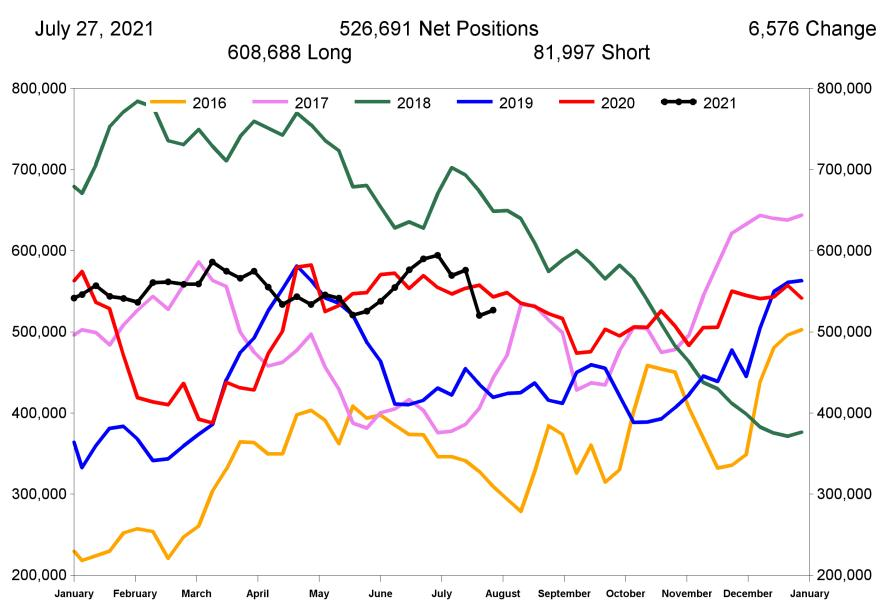
COMMODITY ELITIDES TRADING COMMISSION NYMEX WTI Crude Oil Commitment of Traders

Data for week ending July 27, 2021 Release Date: July 30, 2021

	Funds Long	Week Change	Funds Short	Week Change	Net Long Positions	Week Change
13JUL21	643,621	1,621	67,587	-5,063	576,034	6,684
20JUL21	593,580	-50,041	73,465	5,878	520,115	-55,919
27JUL21	608,688	15,108	81,997	8,532	526,691	6,576

The CFTC Commitment of Traders Report as of Tuesday, July 27, 2021 shows the Non-Commercials Net Long Positions in WTI Crude Oil increased during the week by 6,576 contracts to 526,691 contracts. 15,108 Long positions were established and 8,523 Short positions were added.

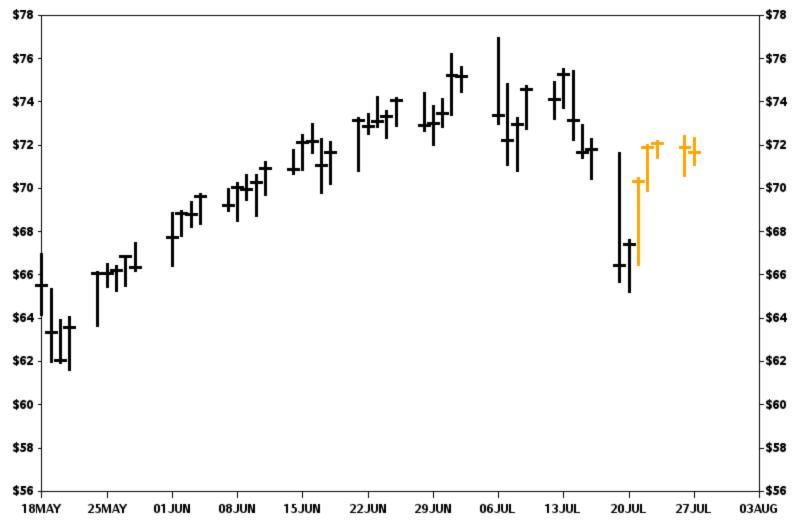
CFTC NYMEX WTI Crude Oil Non-Commercials Net Positions



Source: Fundamental Analytics LLC www.fundamentalanalytics.com

NYMEX Front-Month WTI Crude Oil Contract (\$/Barrel)

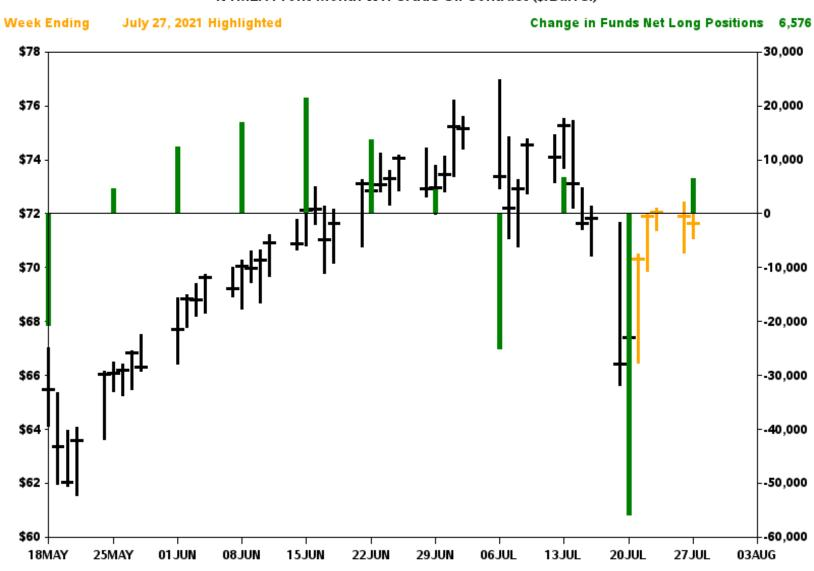
Week Ending July 27, 2021 Highlighted



Sources: CFTC Fundamental Analytics LLC

www.fundamentalanalytics.com

NYMEX Front-Month WTI Crude Oil Contract (\$/Barrel)



Sources: CFTC Fundamental Analytics LLC

www.fundamentalanalytics.com

30SEP20

Net Position of the Funds in WTI Crude Oil: NYMEX Futures & Options

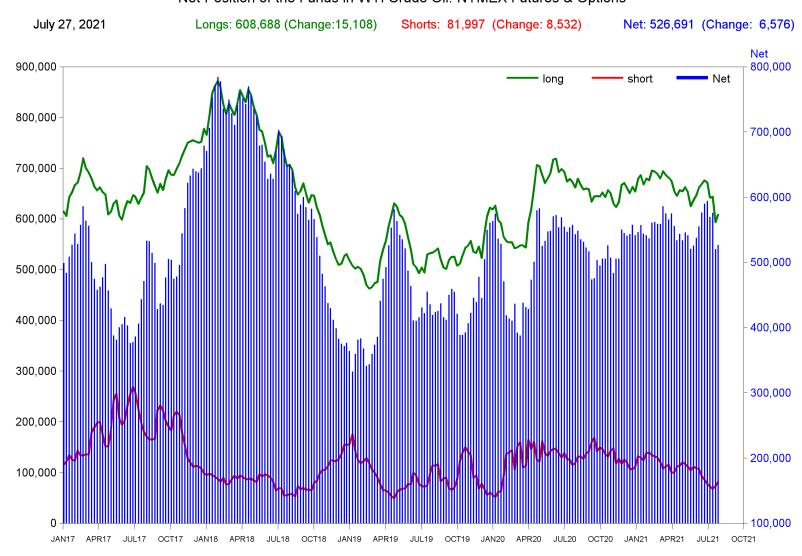
28MAY21

27JUL21

www.fundamentalanalytics.com

29MAR21

25SEP21

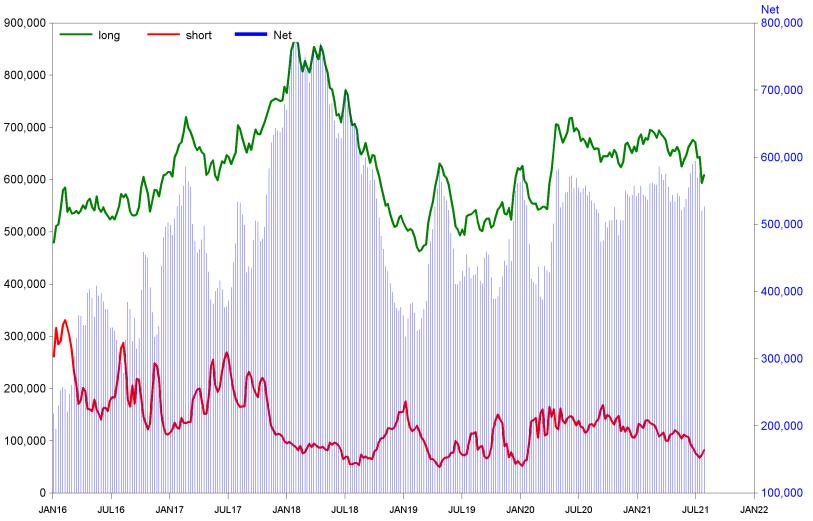


Source: Fundamental Analytics LLC

03FEB20

Source: Fundamental Analytics LLC

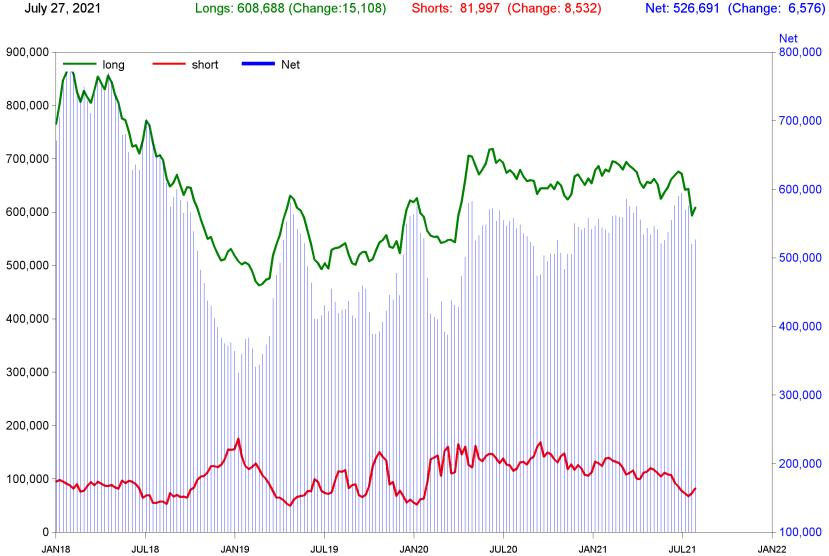
www.fundamental analytics.com



Source: Fundamental Analytics LLC

www.fundamentalanalytics.com

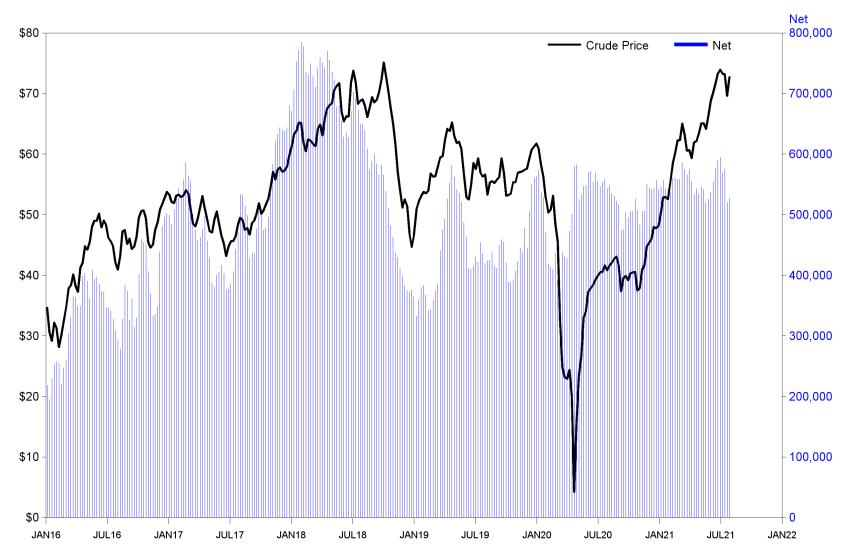
Net Position of the Funds in WTI Crude Oil : NYMEX Futures & Options Longs: 608,688 (Change:15,108) Shorts: 81,997 (Change: 8,532)



Source: Fundamental Analytics LLC

www.fundamentalanalytics.com





Source: Fundamental Analytics LLC

www.fundamental analytics.com