

Net Long Positions of the Funds in NYMEX Crude Oil Futures + Options

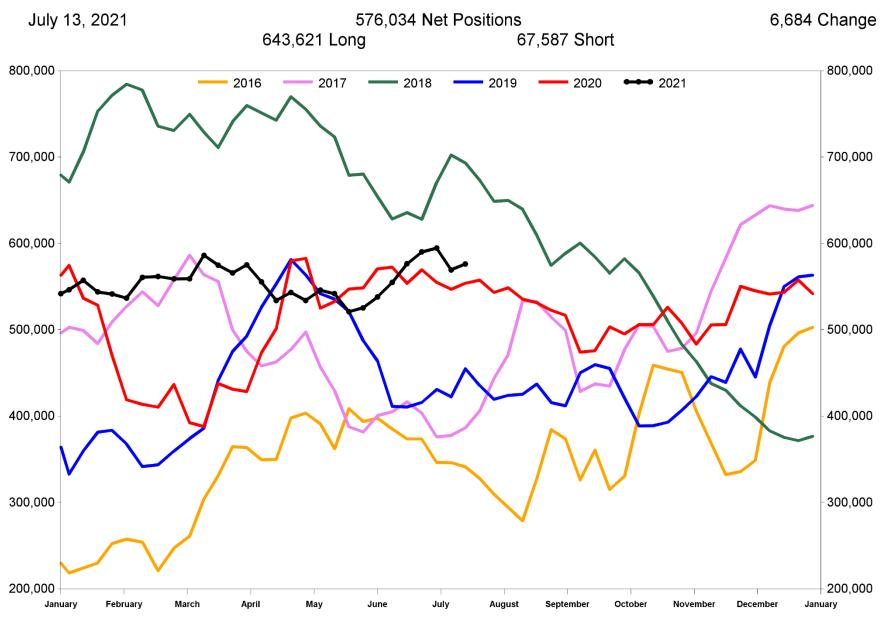
COMMODITY ELITHES TRADING COMMISSION NYMEX WTI Crude Oil Commitment of Traders

Data for week ending July 13, 2021 Release Date: July 16, 2021

Week Change	Net Long Positions	Week Change	Funds Short	Week Change	Funds Long	
4,496	594,465	-8,725	77,431	-4,229	671,896	29JUN21
-25,115	569,350	-4,781	72,650	-29,896	642,000	06JUL21
6,684	576,034	-5,063	67,587	1,621	643,621	13JUL21

The CFTC Commitment of Traders Report as of Tuesday, July 13, 2021 shows the Non-Commercials Net Long Positions in WTI Crude Oil increased during the week by 6,684 contracts to 576,034 contracts. 1,621 Long positions were established and 5,063 Short positions were covered.

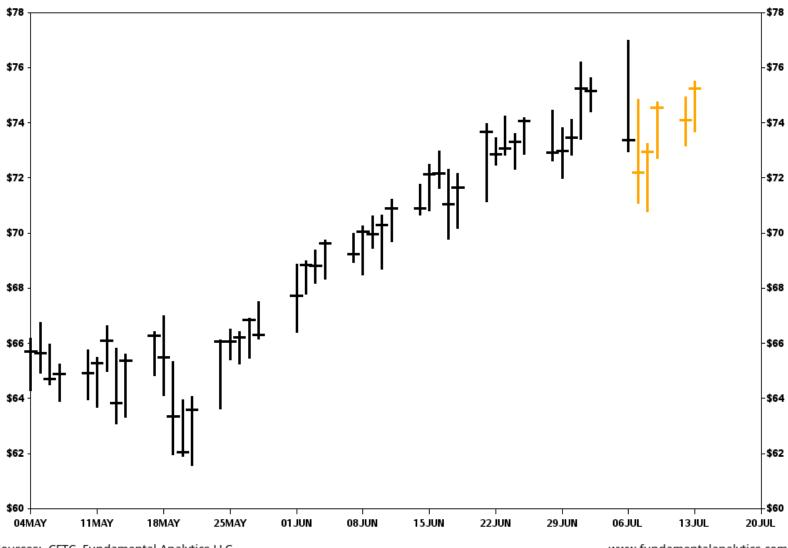
CFTC NYMEX WTI Crude Oil Non-Commercials Net Positions



Source: Fundamental Analytics LLC

www.fundamentalanalytics.com

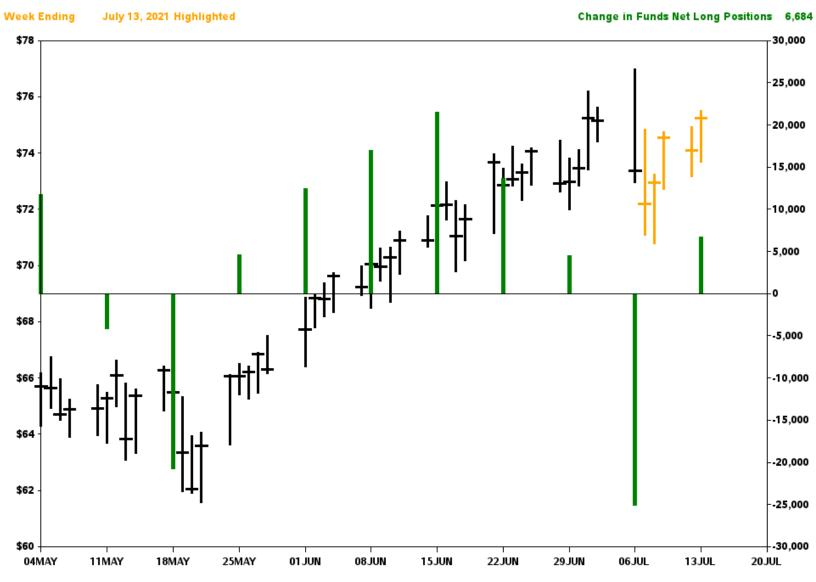
Week Ending July 13, 2021 Highlighted



Sources: CFTC Fundamental Analytics LLC

www.fundamentalanalytics.com

NYMEX Front-Month WTI Crude Oil Contract (\$/Barrel)



Sources: CFTC Fundamental Analytics LLC

www.fundamental analytics.com

15NOV20

Source: Fundamental Analytics LLC

18JUL20

20JAN20

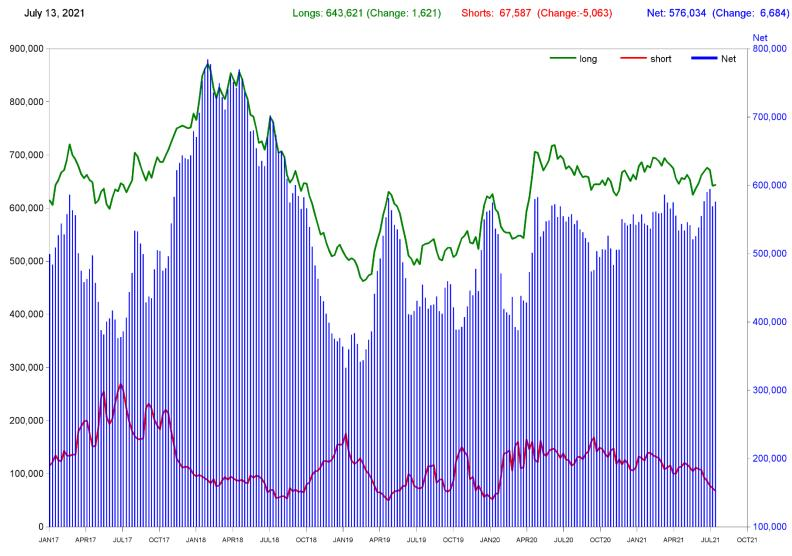
www.fundamentalanalytics.com

13JUL21

11SEP21

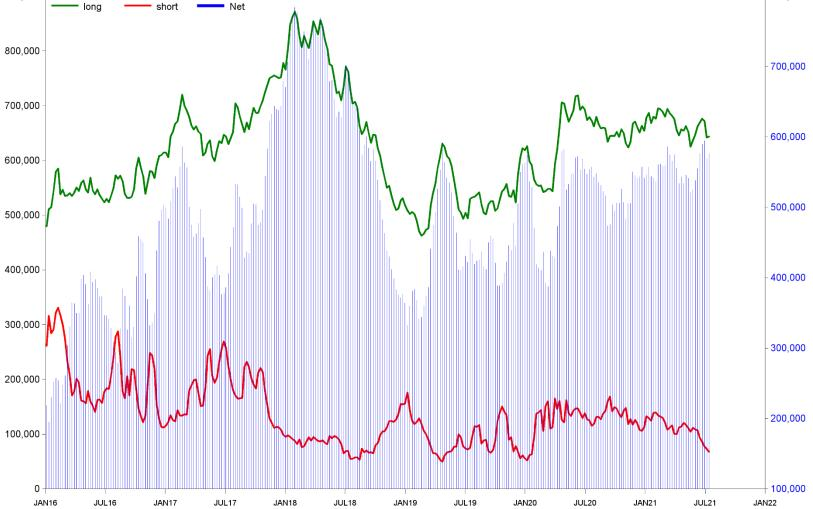
Net Position of the Funds in WTI Crude Oil: NYMEX Futures & Options

15MAR21



Source: Fundamental Analytics LLC

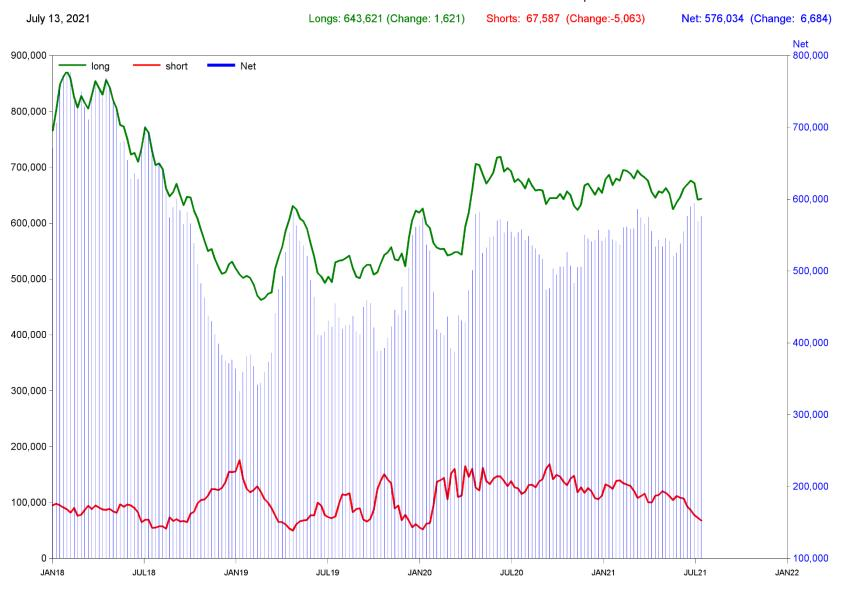
www.fundamental analytics.com



Source: Fundamental Analytics LLC

www.fundamentalanalytics.com

Net Position of the Funds in WTI Crude Oil : NYMEX Futures & Options



Source: Fundamental Analytics LLC

www.fundamental analytics.com

