

Net Long Positions of the Funds in NYMEX Crude Oil Futures + Options

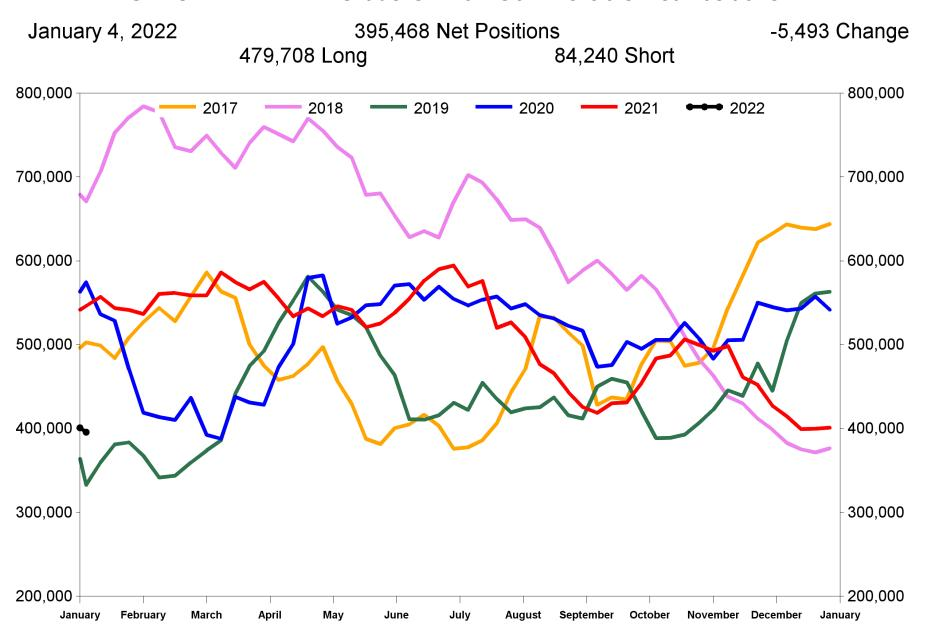


Data for week ending January 4, 2022 Release Date: January 7, 2022

	Funds Long	Week Change	Funds Short We	eek Change	Net Long Positions	Week Change
21DEC21	493,786	-4,490	94,088	-4,960	399,698	470
28DEC21	486,705	-7,081	85,744	-8,344	400,961	1,263
04JAN22	479,708	-6,997	84,240	-1,504	395,468	-5,493

The CFTC Commitment of Traders Report as of Tuesday, January 4, 2022 shows the Non-Commercials Net Long Positions in WTI Crude Oil decreased during the week by 5,493 contracts to 395,468 contracts. 6,997 Long positions were closed and 1,504 Short positions were covered.

CFTC NYMEX WTI Crude Oil Non-Commercials Net Positions

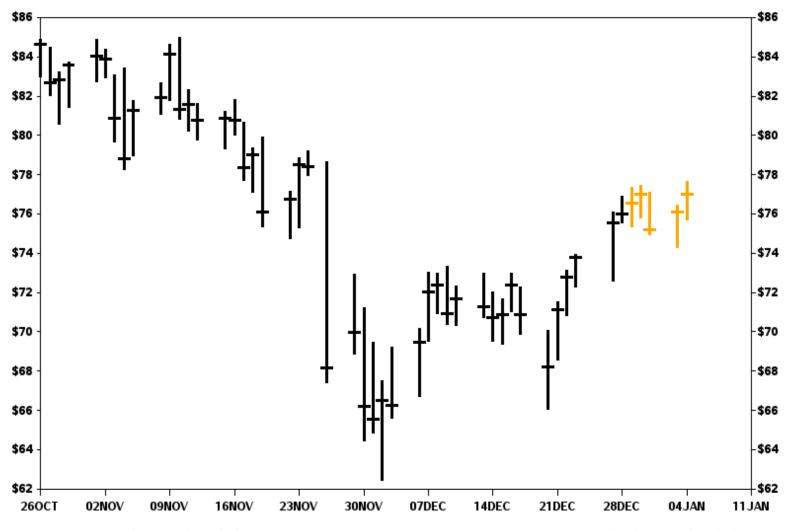


Source: Fundamental Analytics LLC

www.fundamentalanalytics.com

NYMEX Front-Month WTI Crude Oil Contract (\$/Barrel)

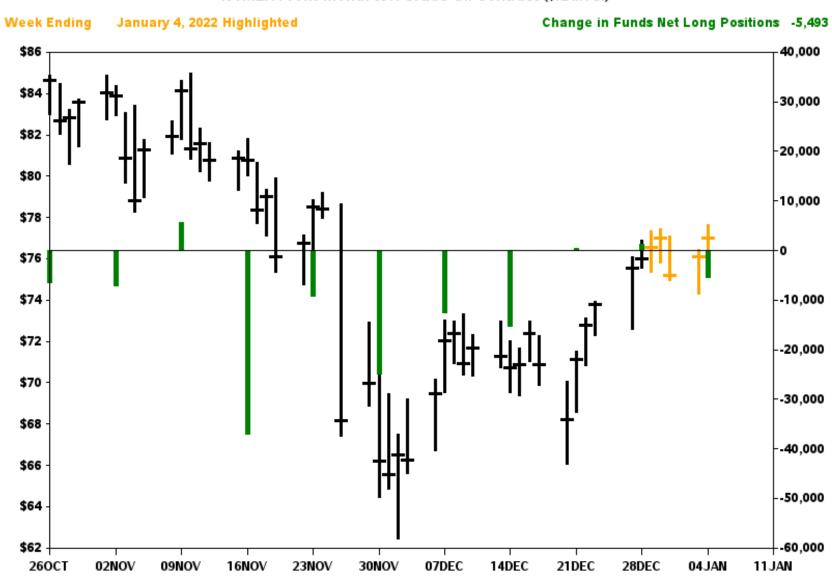
Week Ending January 4, 2022 Highlighted



Sources: CFTC Fundamental Analytics LLC

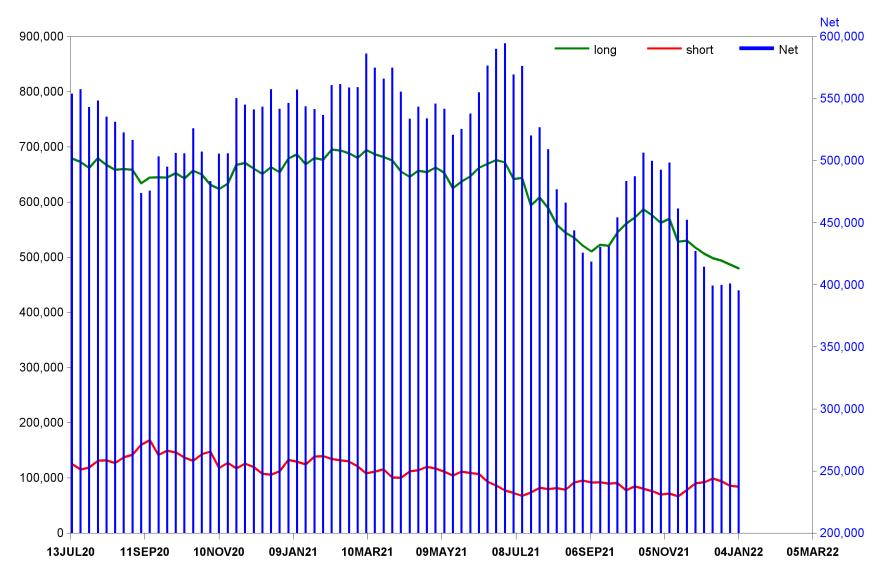
www.fundamentalanalytics.com

NYMEX Front-Month WTI Crude Oil Contract (\$/Barrel)



Sources: CFTC Fundamental Analytics LLC

www.fundamentalanalytics.com

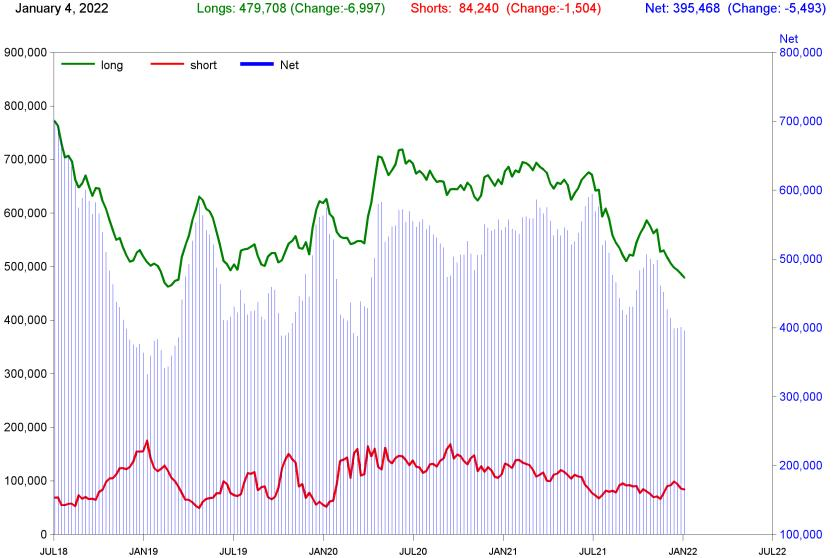


Source: Fundamental Analytics LLC

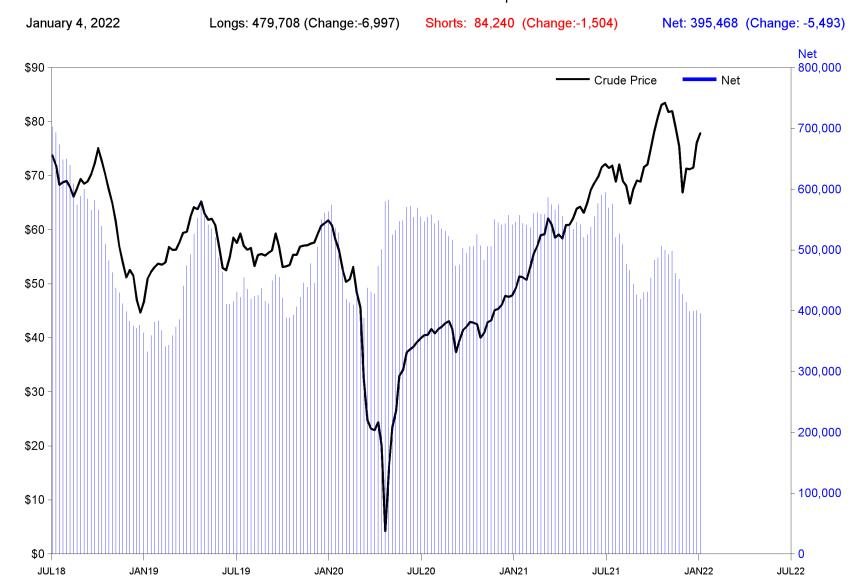
Longs: 479,708 (Change:-6,997) Shorts: 84,240 (Change:-1,504)

Net Position of the Funds in WTI Crude Oil: NYMEX Futures & Options

www.fundamentalanalytics.com



Source: Fundamental Analytics LLC www.fundamentalanalytics.com



www.fundamentalanalytics.com

Source: Fundamental Analytics LLC