

Net Long Positions of the Funds in NYMEX Crude Oil Futures + Options

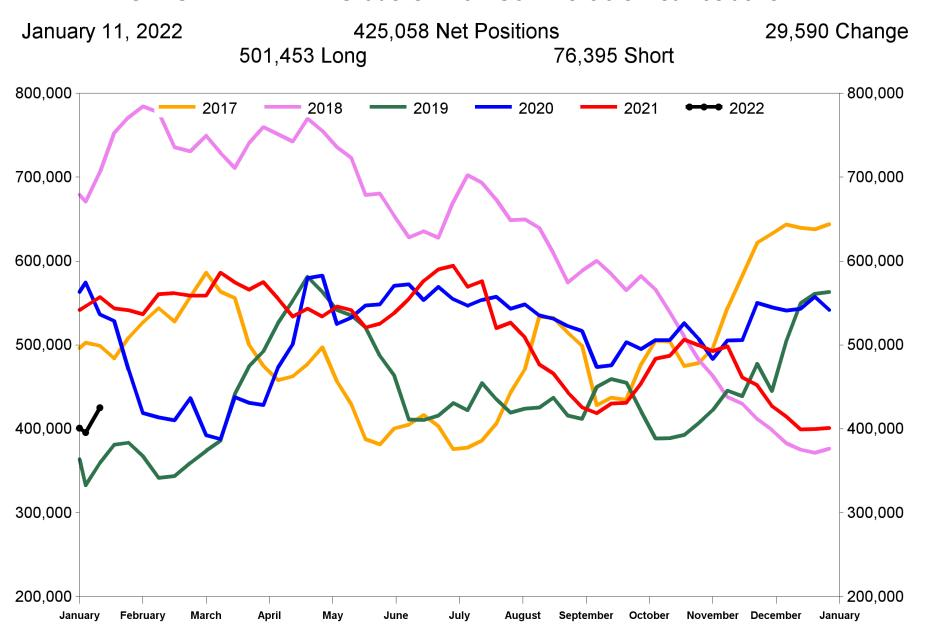
COMMODITY FUTURES TRADING COMMISSION NYMEX WTI Crude Oil Commitment of Traders

Data for week ending January 11, 2022 Release Date: January 14, 2022

	Funds Long	Week Change	Funds Short We	ek Change	Net Long Positions	Week Change
28DEC21	486,705	-7,081	85,744	-8,344	400,961	1,263
04JAN22	479,708	-6,997	84,240	-1,504	395,468	-5,493
11JAN22	501,453	21,745	76,395	-7,845	425,058	29,590

The CFTC Commitment of Traders Report as of Tuesday, January 11, 2022 shows the Non-Commercials Net Long Positions in WTI Crude Oil increased during the week by 29,590 contracts to 425,058 contracts. 21,745 Long positions were added and 7,845 Short positions were covered.

CFTC NYMEX WTI Crude Oil Non-Commercials Net Positions

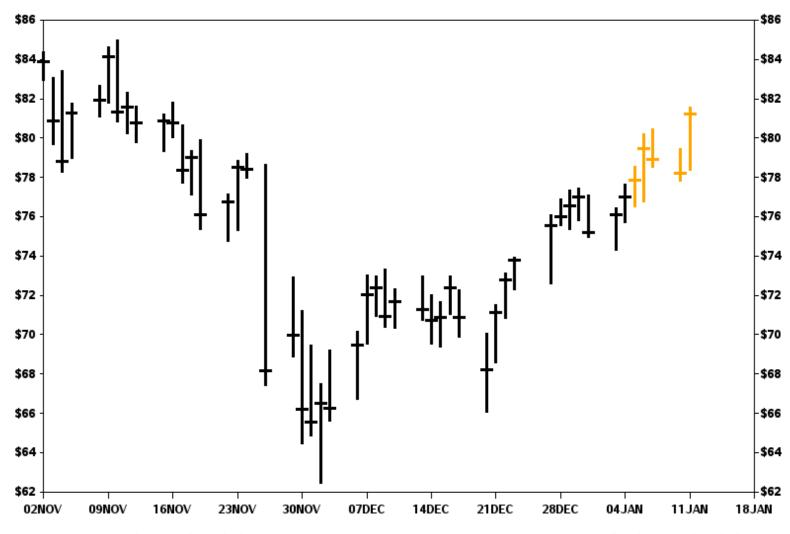


Source: Fundamental Analytics LLC

www.fundamentalanalytics.com

NYMEX Front-Month WTI Crude Oil Contract (\$/Barrel)

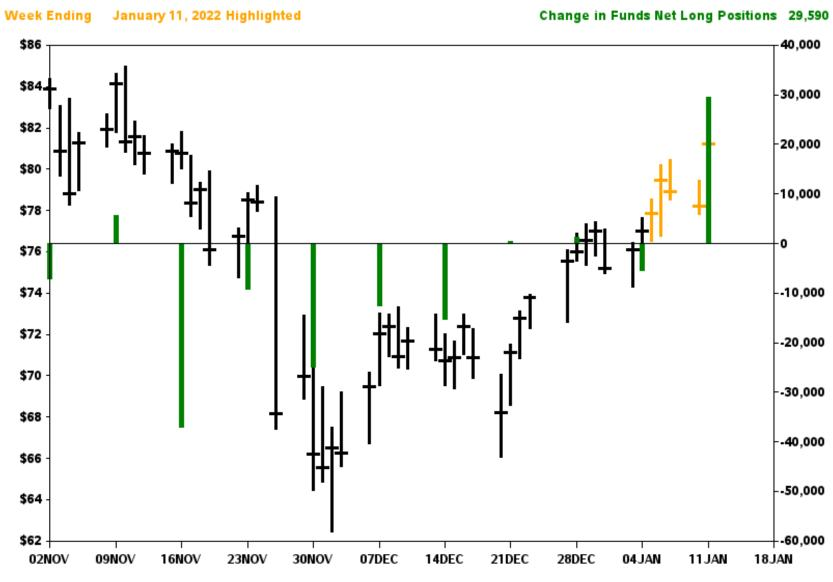
Week Ending January 11, 2022 Highlighted



Sources: CFTC Fundamental Analytics LLC

www.fundamentalanalytics.com

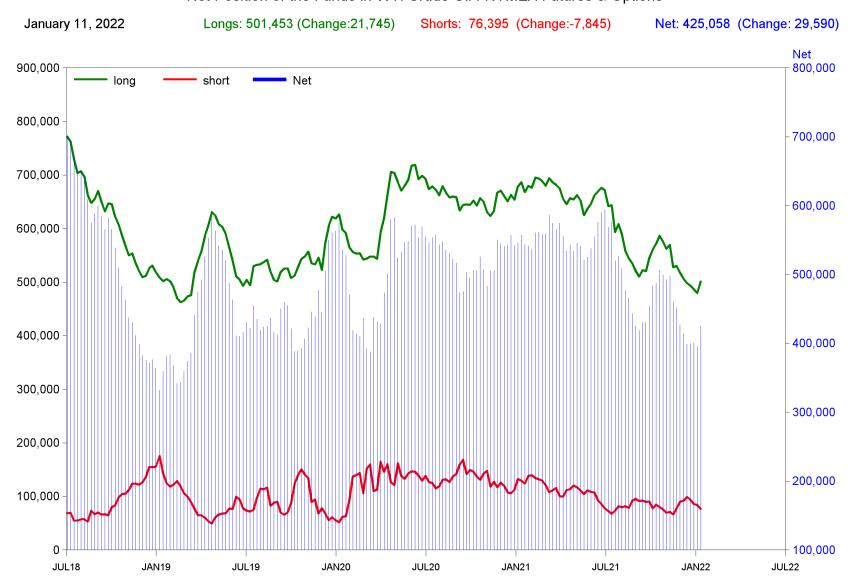
NYMEX Front-Month WTI Crude Oil Contract (\$/Barrel)



Sources: CFTC Fundamental Analytics LLC

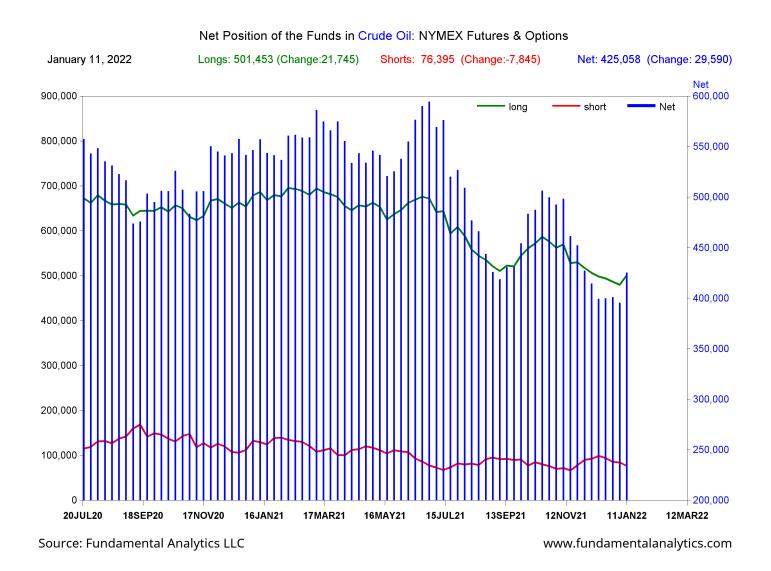
www.fundamentalanalytics.com

Net Position of the Funds in WTI Crude Oil: NYMEX Futures & Options

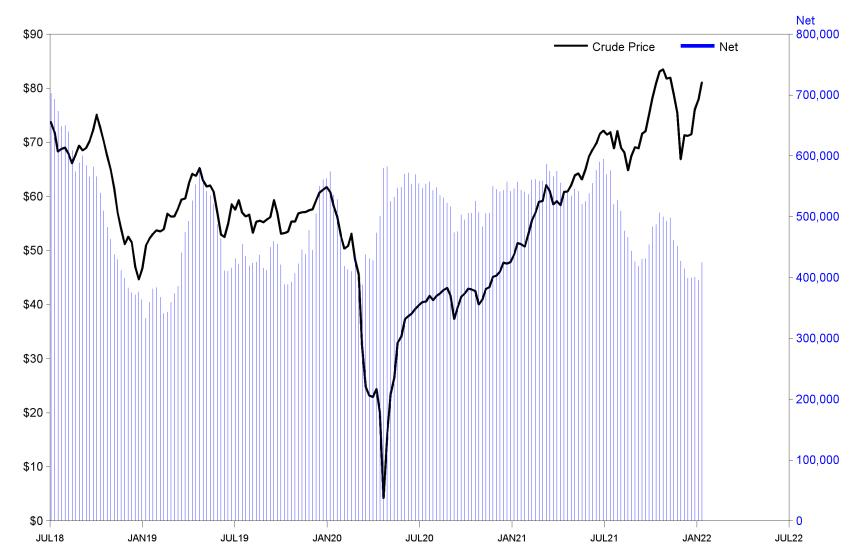


Source: Fundamental Analytics LLC

www.fundamentalanalytics.com







Source: Fundamental Analytics LLC

www.fundamentalanalytics.com