

Net Long Positions of the Funds in NYMEX Crude Oil Futures + Options

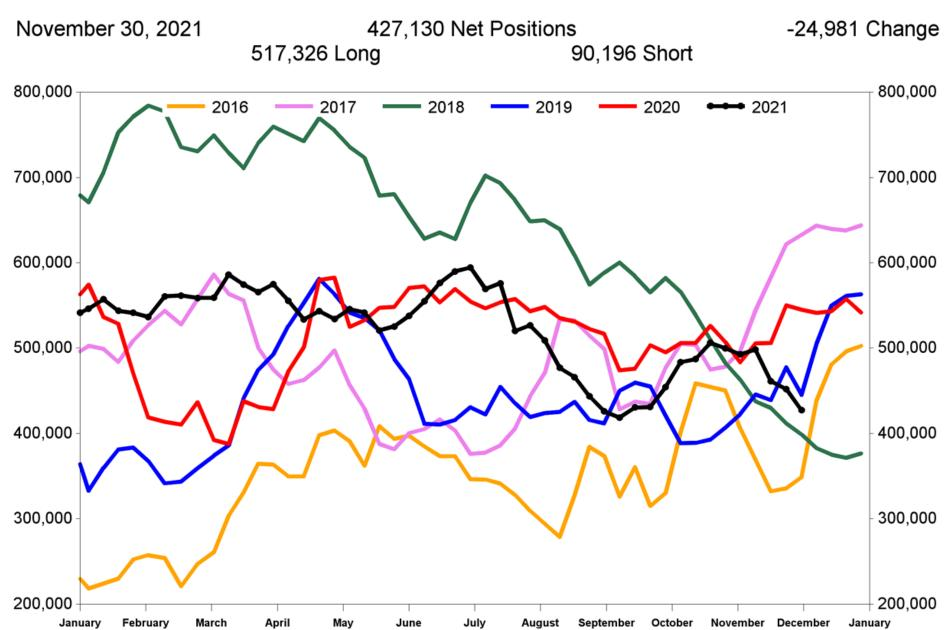
CFTC NYMEX WTI Crude Oil Commitment of Traders COMMODITY FUTURES TRADING COMMISSION

Data for week ending November 30, 2021 Release Date: December 3, 2021

	Funds Long	Week Change	Funds Short We	ek Change	Net Long Positions	Week Change
16NOV21	527,856	-41,854	66,582	-4,838	461,274	-37,016
23NOV21	530,223	2,367	78,112	11,530	452,111	-9,163
30NOV21	517,326	-12,897	90,196	12,084	427,130	-24,981

The CFTC Commitment of Traders Report as of Tuesday, November 30, 2021 shows the Non-Commercials Net Long Positions in WTI Crude Oil decreased during the week by 24,981 contracts to 427,130 contracts. 12,897 Long positions were closed and 12,084 Short positions were established.

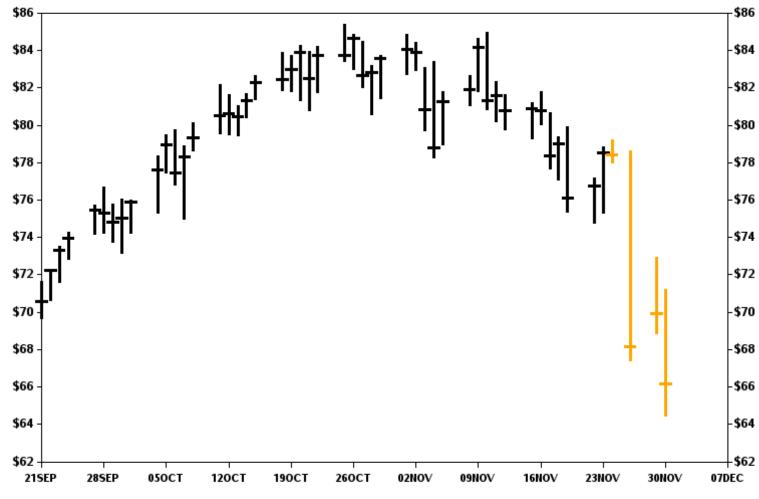
CFTC NYMEX WTI Crude Oil Non-Commercials Net Positions



Source: Fundamental Analytics LLC www.fundamentalanalytics.com

NYMEX Front-Month WTI Crude Oil Contract (\$/Barrel)

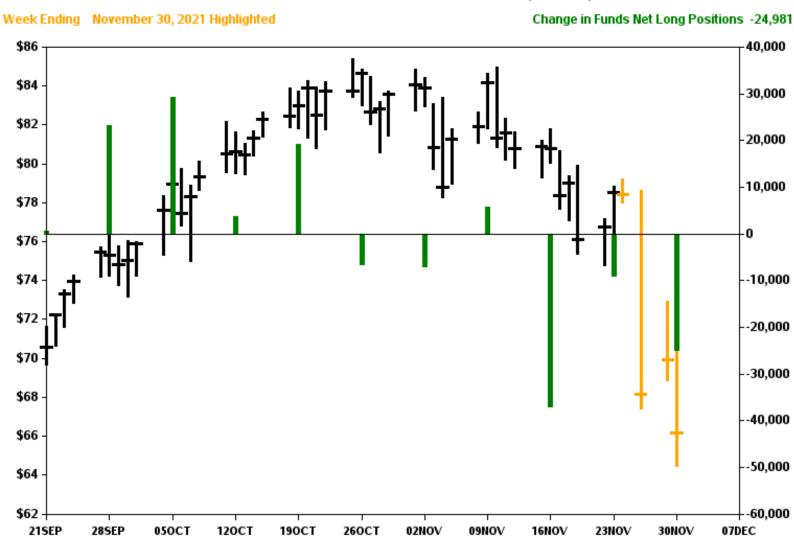
Week Ending November 30, 2021 Highlighted



Sources: CFTC Fundamental Analytics LLC

www.fundamentalanalytics.com

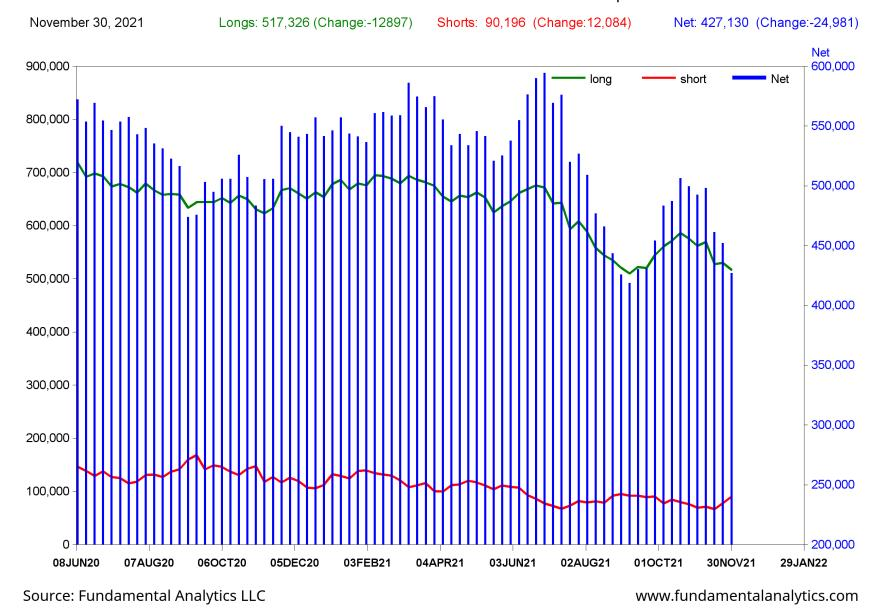
NYMEX Front-Month WTI Crude Oil Contract (\$/Barrel)



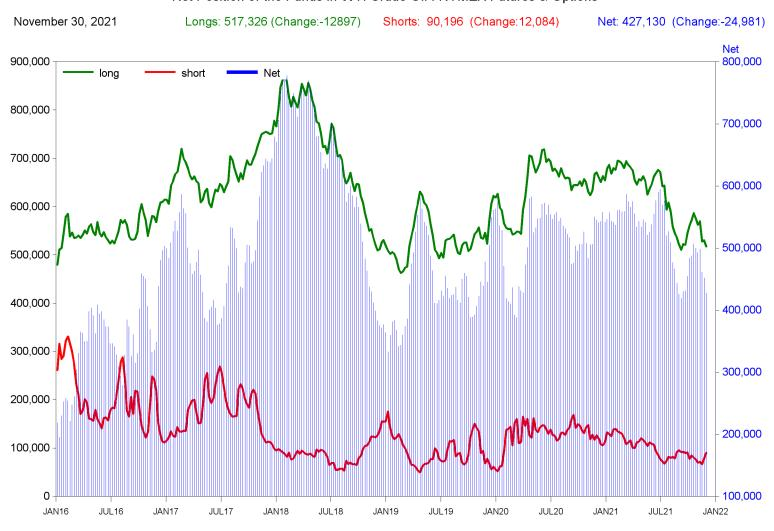
Sources: CFTC Fundamental Analytics LLC

www.fundamentalanalytics.com

Net Position of the Funds in Crude Oil: NYMEX Futures & Options



Net Position of the Funds in WTI Crude Oil : NYMEX Futures & Options



www.fundamentalanalytics.com

Source: Fundamental Analytics LLC

Net Position of the Funds in Crude Oil: NYMEX Futures & Options with NYMEX WTI Crude Price

