

Net Long Positions of the Funds in NYMEX Crude Oil Futures + Options

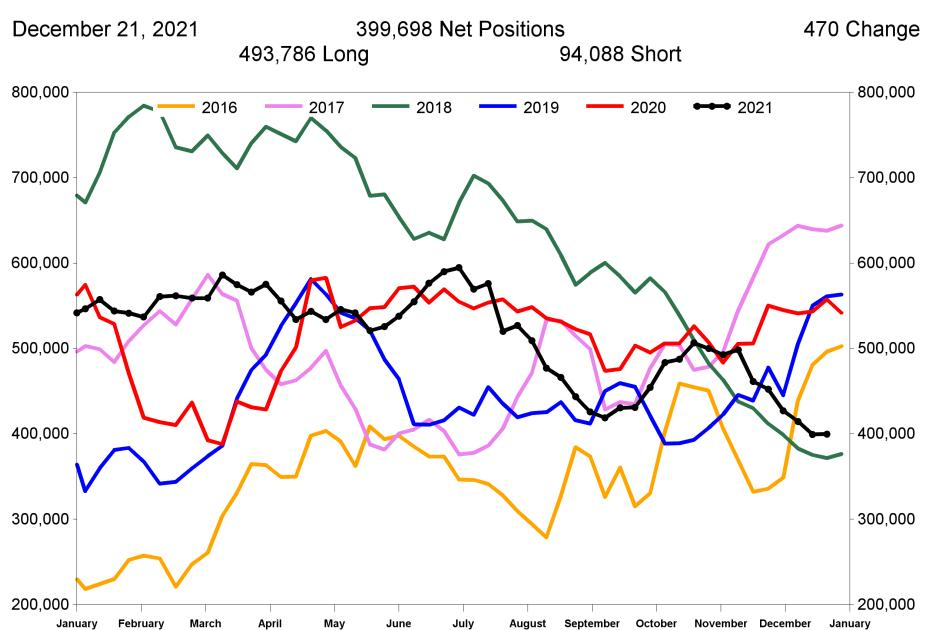
CFTC NYMEX WTI Crude Oil Commitment of Traders COMMODITY FUTURES TRADING COMMISSION

Data for week ending December 21, 2021 Release Date: December 27, 2021

Week Change	Net Long Positions	Week Change	Funds Short	Week Change	Funds Long	
-12,602	414,528	1,748	91,944	-10,854	506,472	07DEC21
-15,300	399,228	7,104	99,048	-8,196	498,276	14DEC21
470	399,698	-4,960	94,088	-4,490	493,786	21DEC21

The CFTC Commitment of Traders Report as of Tuesday, December 21, 2021 shows the Non-Commercials Net Long Positions in WTI Crude Oil increased during the week by 470 contracts to 399,698 contracts. 4,490 Long positions were closed and 4,960 Short positions were covered.

CFTC NYMEX WTI Crude Oil Non-Commercials Net Positions

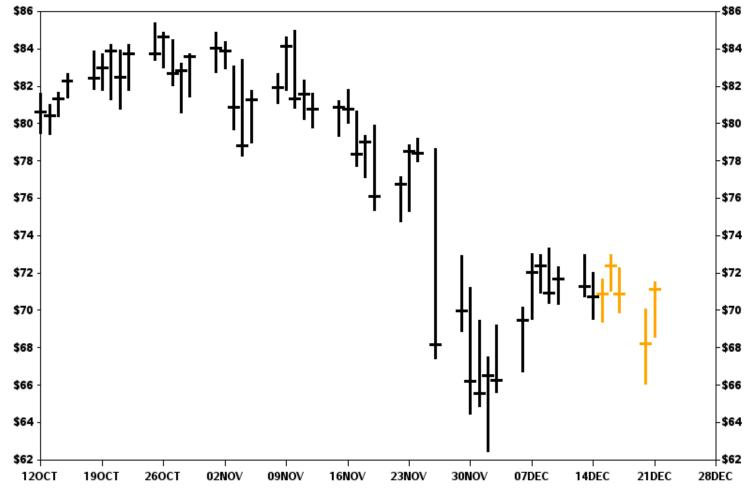


Source: Fundamental Analytics LLC

www.fundamentalanalytics.com

NYMEX Front-Month WTI Crude Oil Contract (\$/Barrel)

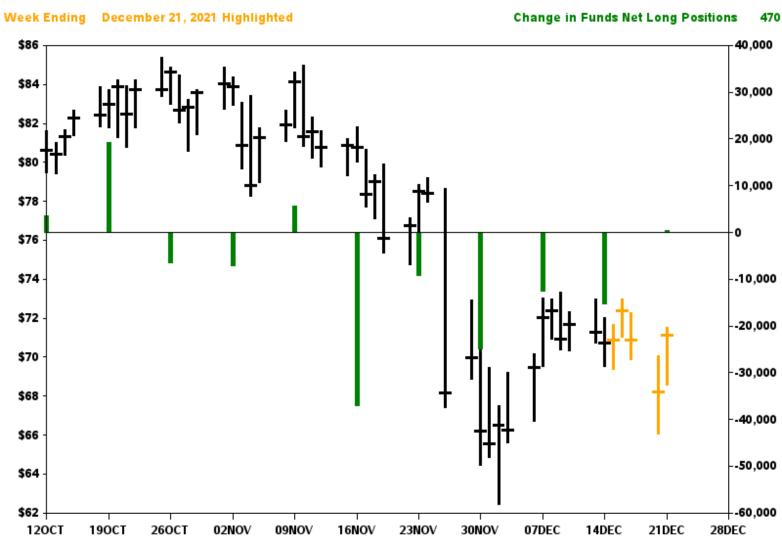
Week Ending December 21, 2021 Highlighted



Sources: CFTC Fundamental Analytics LLC

www.fundamentalanalytics.com

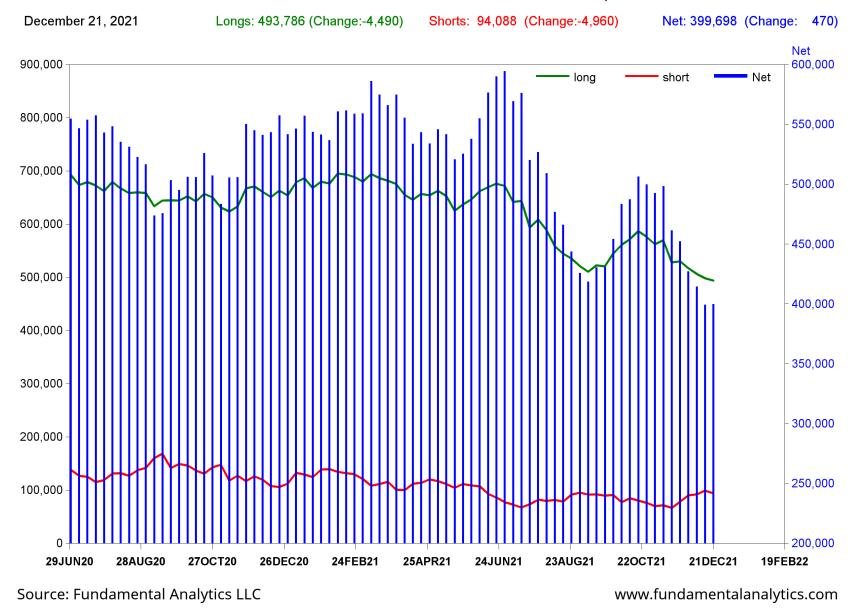
NYMEX Front-Month WTI Crude Oil Contract (\$/Barrel)



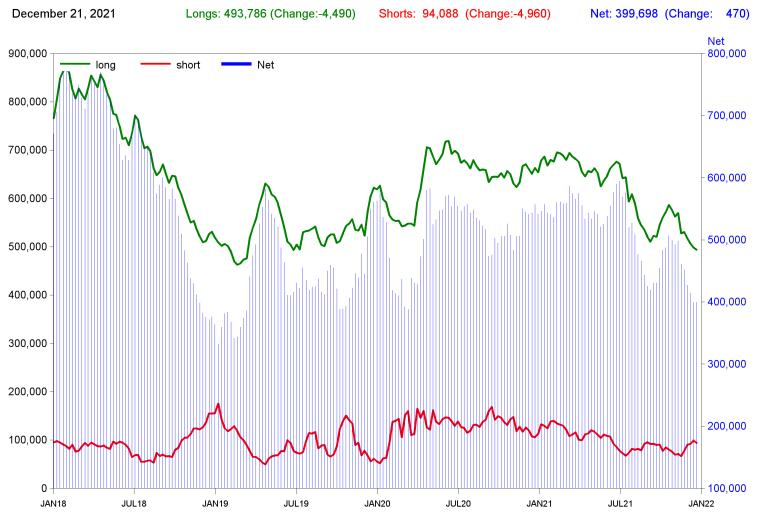
Sources: CFTC Fundamental Analytics LLC

www.fundamentalanalytics.com

Net Position of the Funds in Crude Oil: NYMEX Futures & Options



Net Position of the Funds in WTI Crude Oil : NYMEX Futures & Options



www.fundamental analytics.com

Source: Fundamental Analytics LLC



Source: Fundamental Analytics LLC

www.fundamental analytics.com