

## **Net Long Positions of the Funds in NYMEX Crude Oil Futures + Options**



**CFTC** NYMEX WTI Crude Oil Commitment of Traders


Data for week ending December 7, 2021 Release Date: December 10, 2021

	Funds Long	Week Change	Funds Short We	eek Change	Net Long Positions	Week Change
23NOV21	530,223	2,367	78,112	11,530	452,111	-9,163
30NOV21	517,326	-12,897	90,196	12,084	427,130	-24,981
07DEC21	506,472	-10,854	91,944	1,748	414,528	-12,602

The CFTC Commitment of Traders Report as of Tuesday, December 7, 2021 shows the Non-Commercials Net Long Positions in WTI Crude Oil decreased during the week by 12,602 contracts to 414,528 contracts. 10,854 Long positions were closed and 1,748 new Short positions were established.

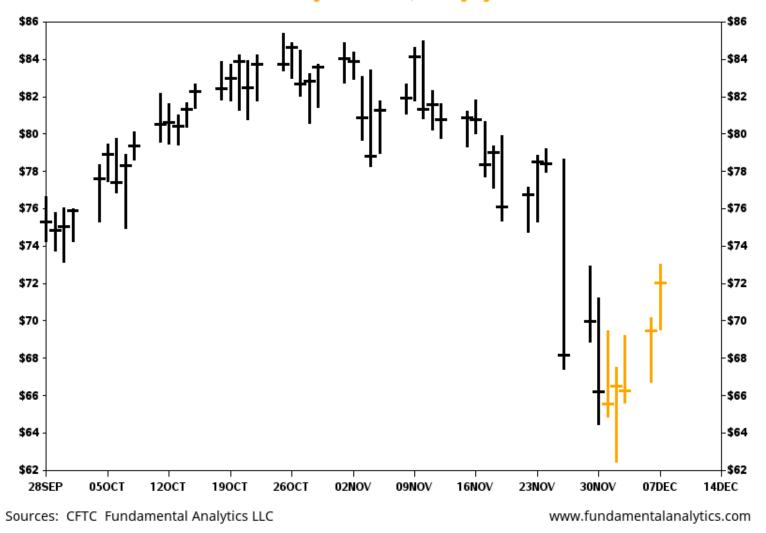
December 7, 2021 414,528 Net Positions -12,602 Change 506,472 Long 91,944 Short 800,000 800,000 2017 2018 2016 2019 2020 • 2021 700,000 700,000 600,000 600,000 500,000 500,000 400,000 400,000

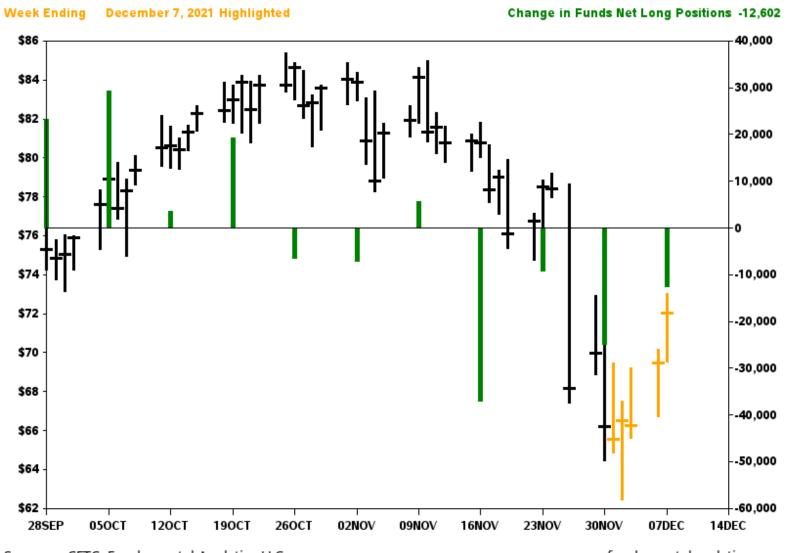
CFTC NYMEX WTI Crude Oil Non-Commercials Net Positions



NYMEX Front-Month WTI Crude Oil Contract (\$/Barrel)

Week Ending December 7, 2021 Highlighted

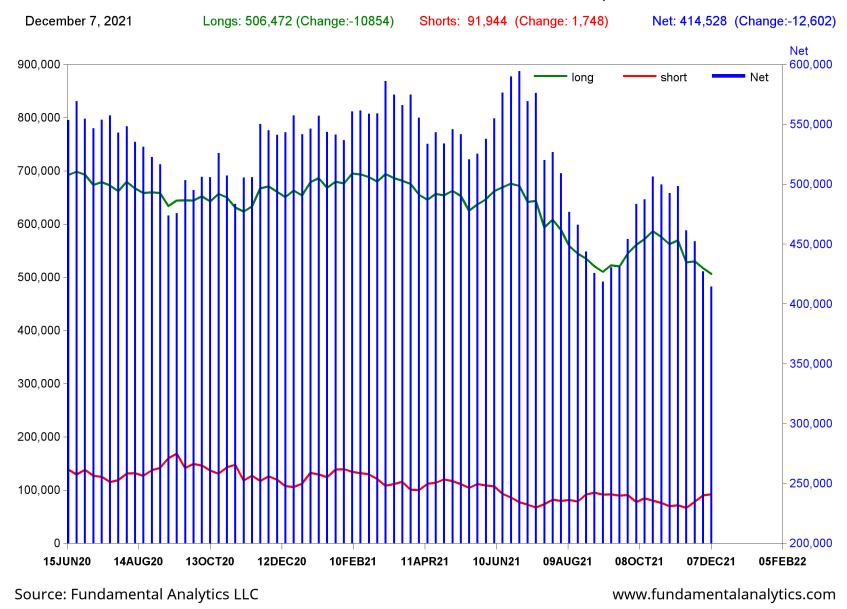




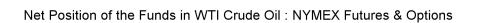
NYMEX Front-Month WTI Crude Oil Contract (\$/Barrel)

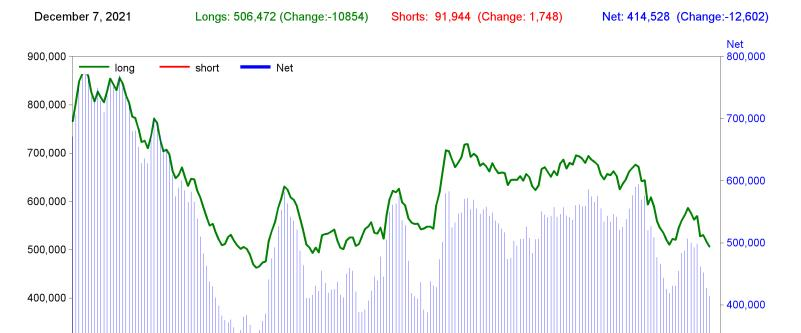
Sources: CFTC Fundamental Analytics LLC

www.fundamentalanalytics.com



## Net Position of the Funds in Crude Oil: NYMEX Futures & Options

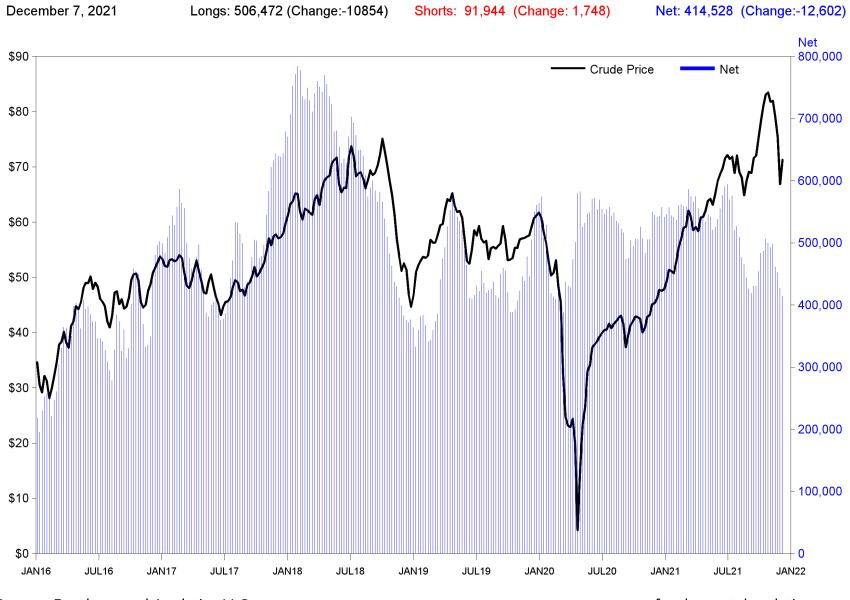






Source: Fundamental Analytics LLC

www.fundamentalanalytics.com



## Net Position of the Funds in Crude Oil: NYMEX Futures & Options with NYMEX WTI Crude Price

Source: Fundamental Analytics LLC

www.fundamentalanalytics.com