

Net Long Positions of the Funds in NYMEX Crude Oil Futures + Options

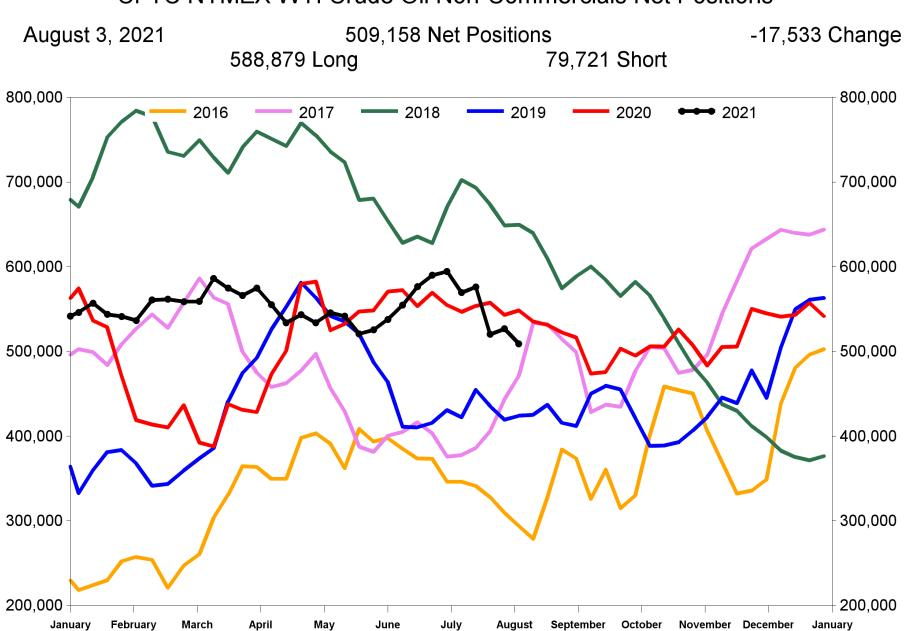
COMMODITY FUTURES TRADING COMMISSION NYMEX WTI Crude Oil Commitment of Traders

Data for week ending August 3, 2021 Release Date: August 6, 2021

	Funds Long	Week Change	Funds Short	Week Change	Net Long Positions	Week Change
20JUL21	593,580	-50,041	73,465	5,878	520,115	-55,919
27JUL21	608,688	15,108	81,997	8,532	526,691	6,576
03AUG21	588,879	-19,809	79,721	-2,276	509,158	-17,533

The CFTC Commitment of Traders Report as of Tuesday, July 27, 2021 shows the Non-Commercials Net Long Positions in WTI Crude Oil decreased during the week by 17,533 contracts to 509, 158 contracts. 19,809 Long positions were closed and 2,276 Short positions were covered.

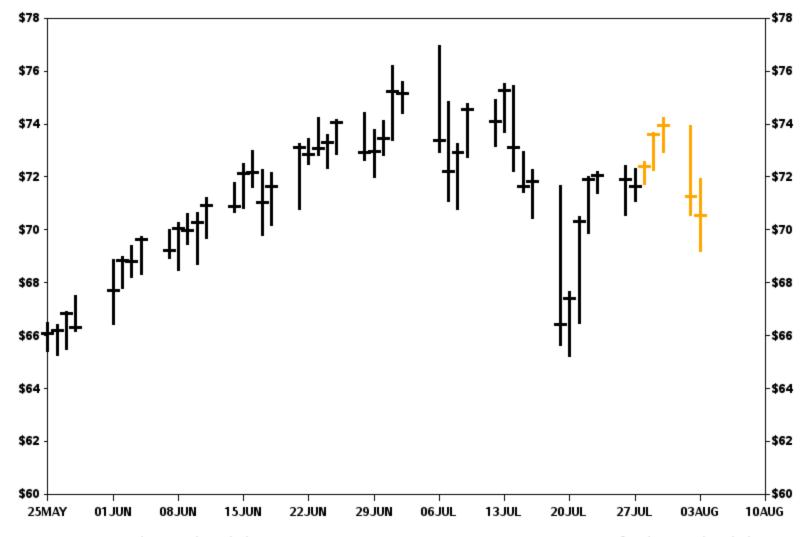
CFTC NYMEX WTI Crude Oil Non-Commercials Net Positions



Source: Fundamental Analytics LLC www.fundamentalanalytics.com

NYMEX Front-Month WTI Crude Oil Contract (\$/Barrel)

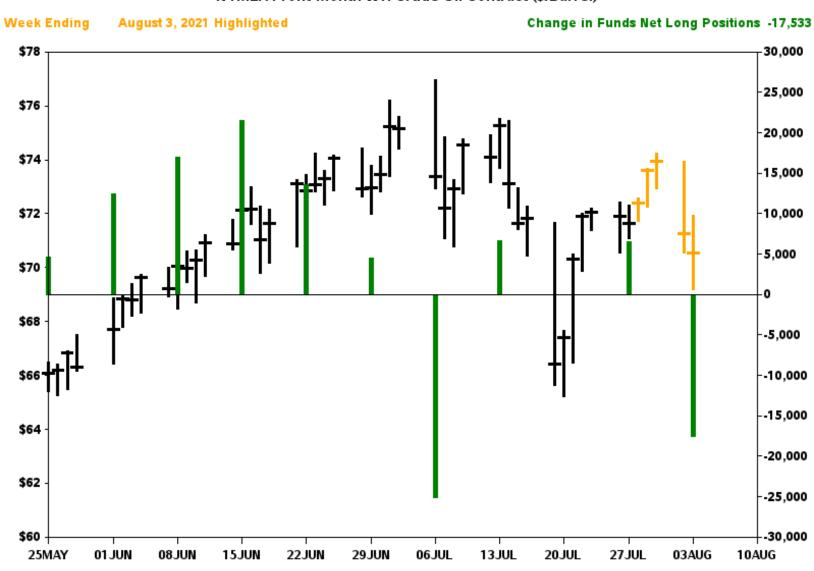
Week Ending August 3, 2021 Highlighted



Sources: CFTC Fundamental Analytics LLC

www.fundamentalanalytics.com

NYMEX Front-Month WTI Crude Oil Contract (\$/Barrel)

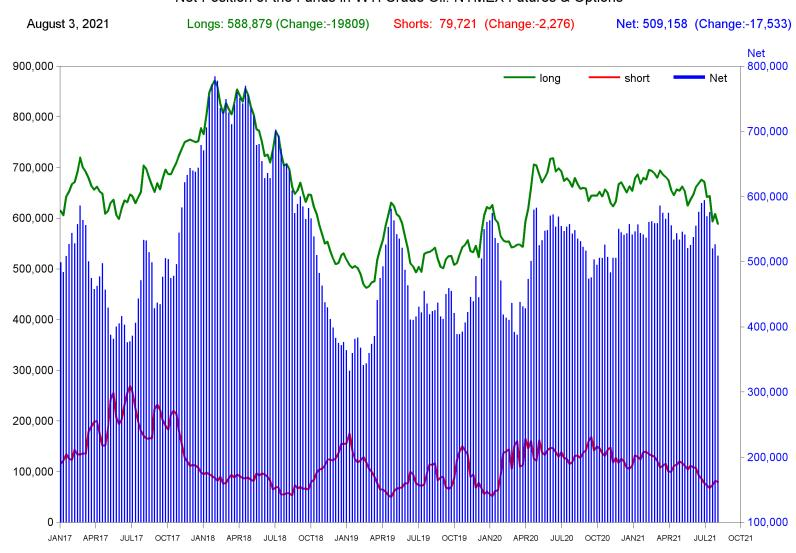


Sources: CFTC Fundamental Analytics LLC

www.fundamentalanalytics.com

Source: Fundamental Analytics LLC

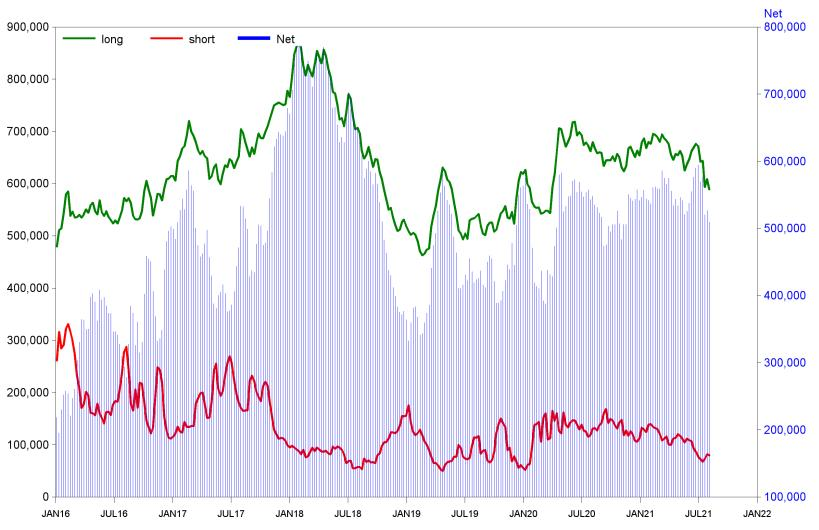
Net Position of the Funds in WTI Crude Oil: NYMEX Futures & Options



Source: Fundamental Analytics LLC

www.fundamentalanalytics.com

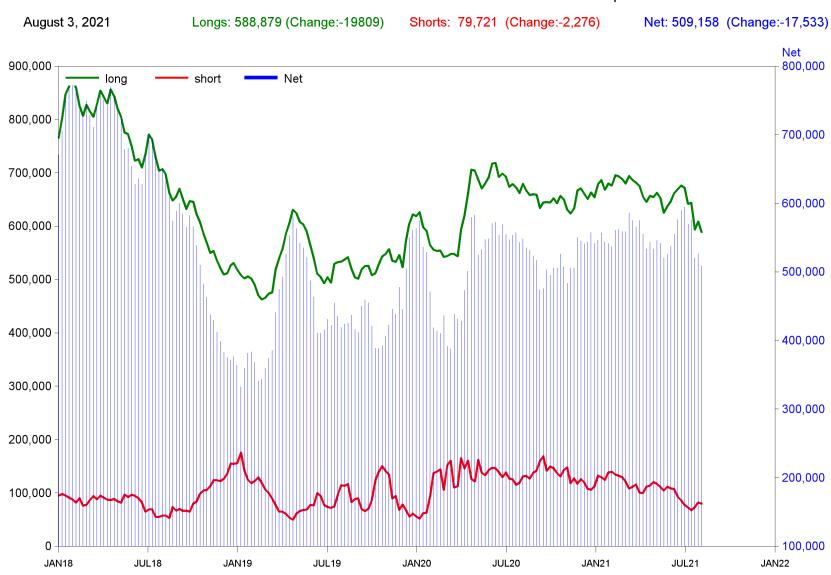
www.fundamentalanalytics.com



Source: Fundamental Analytics LLC

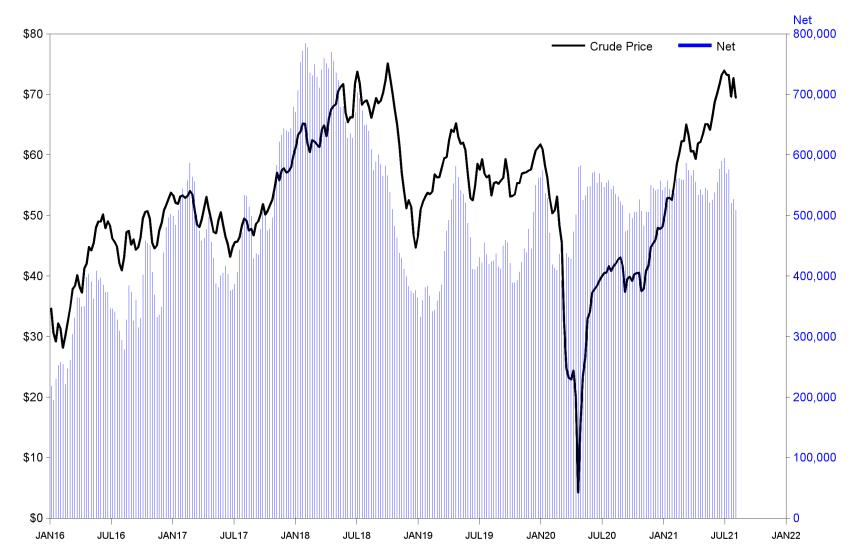
www.fundamentalanalytics.com

Net Position of the Funds in WTI Crude Oil: NYMEX Futures & Options



Source: Fundamental Analytics LLC

www.fundamentalanalytics.com



Source: Fundamental Analytics LLC

www.fundamentalanalytics.com