## FUNDAMENTAL ANALYTICS Baker Hughes > Weekly Baker Hughes Rig Count

Week ending November 26, 2021 US +6 at 569, Canada +4 at 171

US Rig Count is up 6 at 569, with oil rigsup 6 at 467, gas rigs unchanged at 102, and miscellaneous rigs unchanged at 0. Rig Count is now 249 rigs greater than last year at this time when the count was 320, with oil rigs up 226 gas rigs up 25 and miscellaneous rigs down 2.

## November 26, 2021 Baker Hughes Rig Counts Oil Rigs Week Gas Change Rigs Week Misc Change Rigs Week Total Change Rigs 05NOV 450 6 100 0 0 0 12NOV 454 4 102 2 0 0 556 6

	Rigs	Change	Rigs	Change	Rigs	Change	Rigs	Change	Percent	Percent
05NOV	450	6	100	0	0	0	550	6	82.0%	18.0%
12NOV	454	4	102	2	0	0	556	6	82.0%	18.0%
19NOV	461	7	102	0	0	0	563	7	82.0%	18.0%
26NOV	467	6	102	0	0	0	569	6	82.0%	18.0%

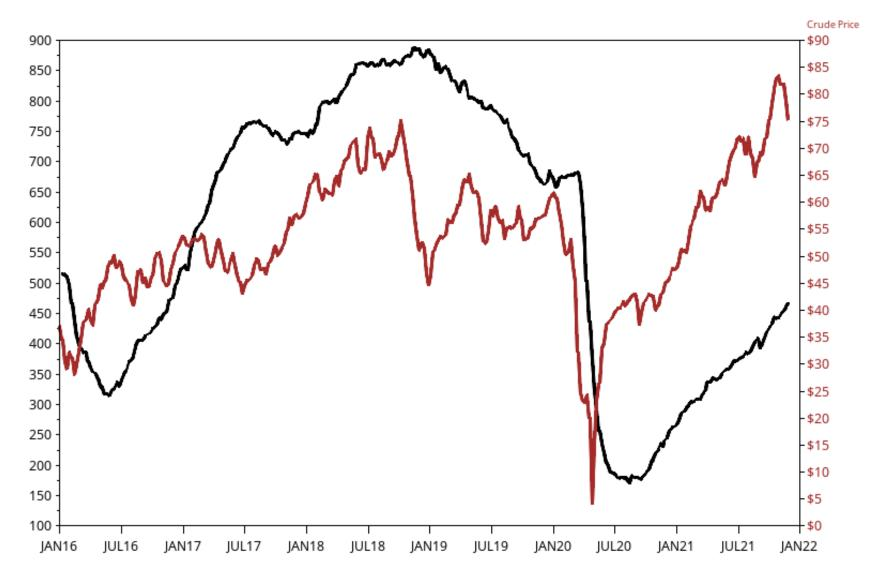
Oil

Gas

	Total Types	Week Change	Directional Rigs	Week Change	Horizontal Drilling Rigs	Week Change	Vertical Drilling Rigs	Week Change
05NOV	550	6	33	1	492	9	25	-4
12NOV	556	6	35	2	499	7	22	-3
19NOV	563	7	35	0	506	7	22	0
26NOV	569	6	34	-1	513	7	22	0

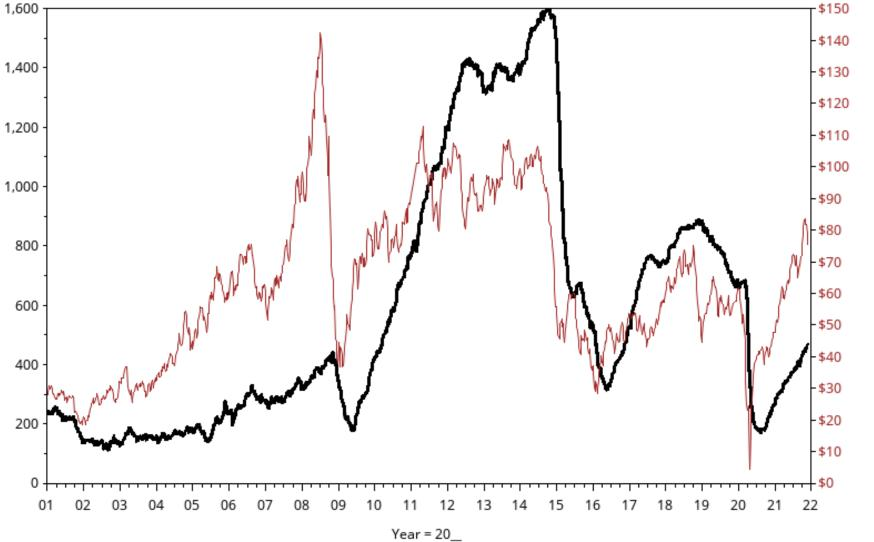
	Permian Oil	Week Change	Permian Gas	Week Change	Permian Misc.	Week Change	Permian Total	Week Change	
05NOV	271	5	0	-2	0	0	271	3	
12NOV	271	0	1	1	0	0	272	1	
19NOV	278	7	0	-1	0	0	278	6	
26NOV	280	2	0	0	0	0	280	2	

## Baker HughesCrude OilRig CountNovember 26, 2021Rig Count: 467Week Change: 6NYMEX Front-Month Crude Oil Price - Weekly Average Price



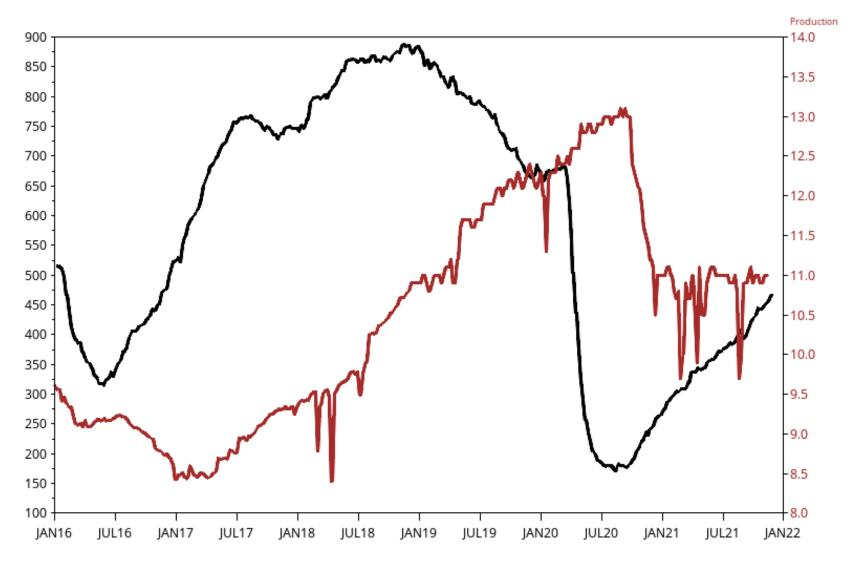
Baker Hughes Crude Oil Rig Count November 26, 2021 Rig Count: 467 Week Change: 6 NYMEX Front-Month Crude Oil Price - Weekly Average Price

Crude Price

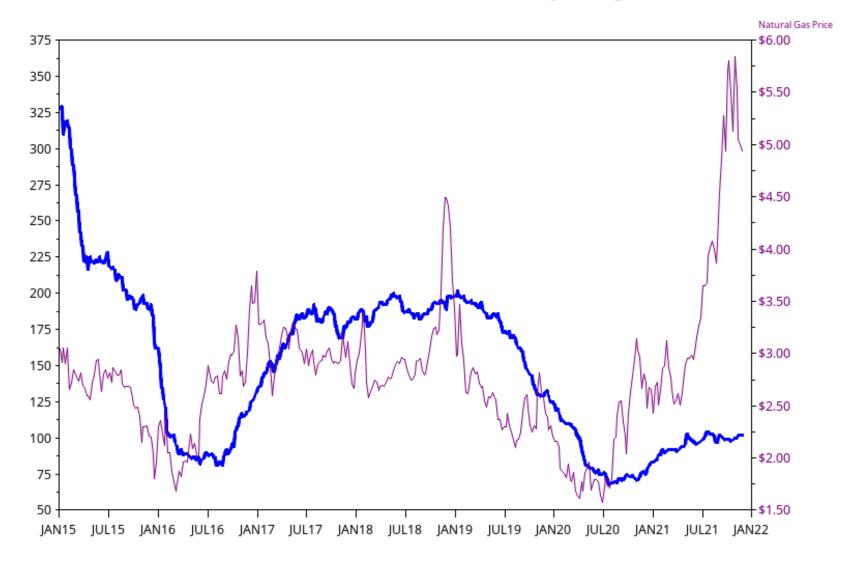


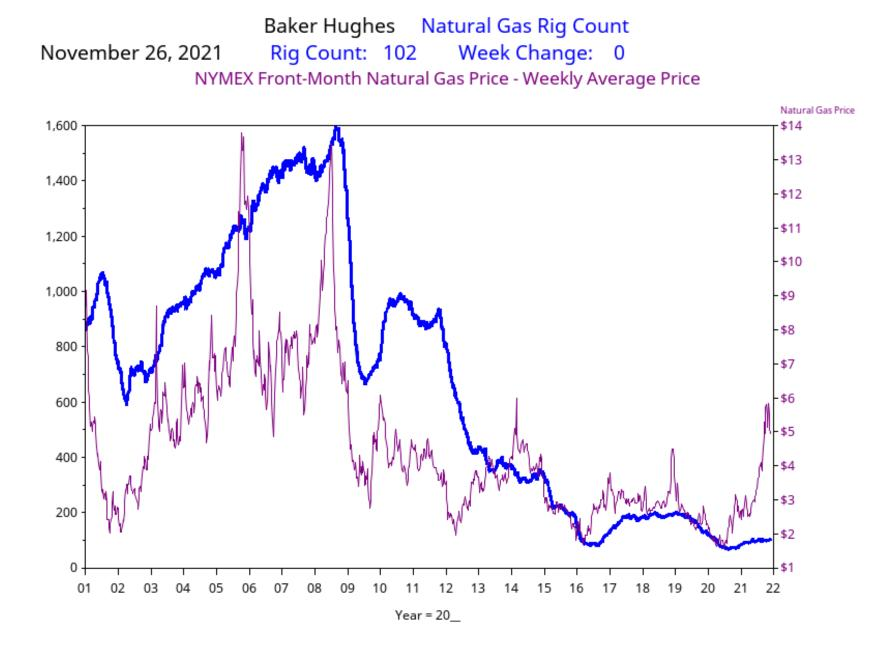
Baker Hughes Crude Oil Rig Count Rig Count: 467 Week Change: 6 Crude Production





Baker HughesNatural Gas Rig CountNovember 26, 2021Rig Count: 102Week Change: 0NYMEX Front-Month Natural Gas Price - Weekly Average Price



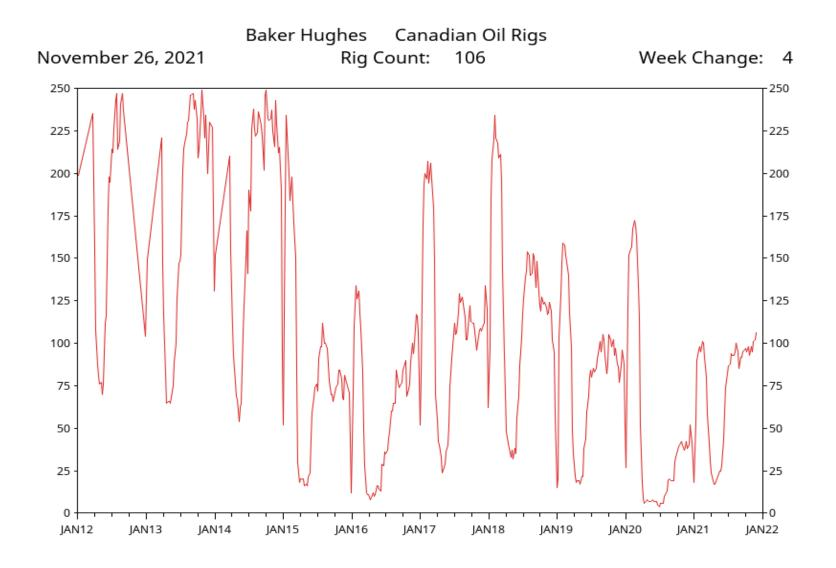


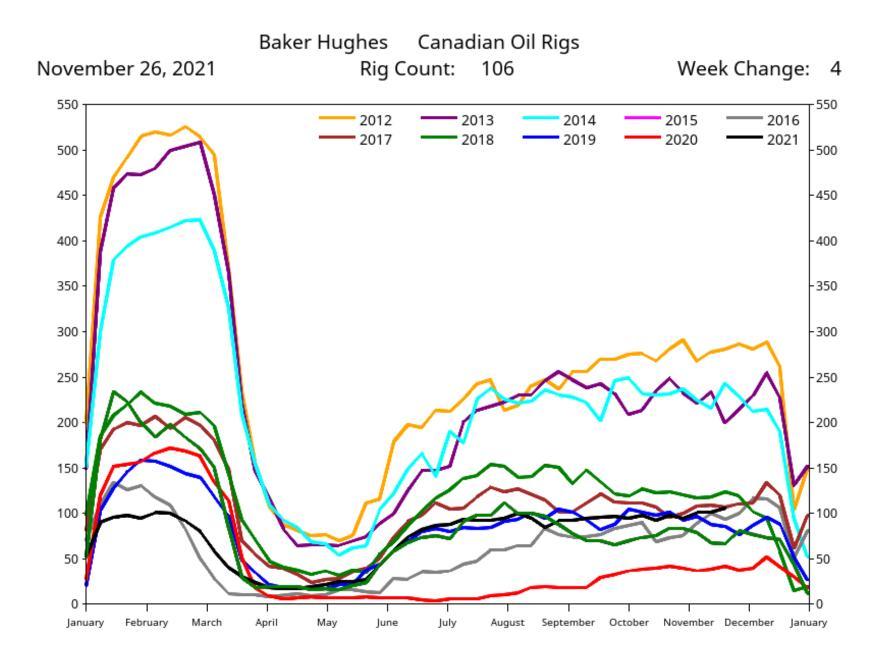
•

November 26, 2021 Rig Count: 280 Week Change: 2 600 600 550 -550 500 -500 450 -450 400 -400 350 -350 300 -300 250 -250 200 -200 150 · -150 +100 100 -JAN15 JUL15 JAN16 JUL16 JAN17 JUL17 JAN18 JUL18 JAN19 JUL19 JAN20 JUL20 JUL22 JAN21

Baker Hughes Permian Basin Rig Count

	Canada Oil	Week Change	Canada Gas	Week Change	Canada Total	Week Change
05NOV	95	-3	65	-3	160	-6
12NOV	101	6	67	2	168	8
19NOV	102	1	65	-2	167	-1
26NOV	106	4	65	0	171	4





•