

Baker Hughes > Weekly Baker Hughes Rig Count

Week ending July 23, 2021 US +7 at 491, Canada -1 at 149

US Rig Count is up 7 from last week to 491 with oil rigs up 7 to 387, gas rigs unchanged at 104, and miscellaneous rigs unchanged at 0. Rig Count is up 240 rigs from last year's count of 251, with oil rigs up 206 gas rigs up 36 and miscellaneous rigs down 2.

	Oil Rigs			Week Change						Gas Percent
02JUL	376	4	99	1	0	0	475	5	79.2%	20.8%
09JUL	378	2	101	2	0	0	479	4	78.9%	21.1%
16JUL	380	2	104	3	0	0	484	5	78.5%	21.5%
23JUL	387	7	104	0	0	0	491	7	78.8%	21.2%

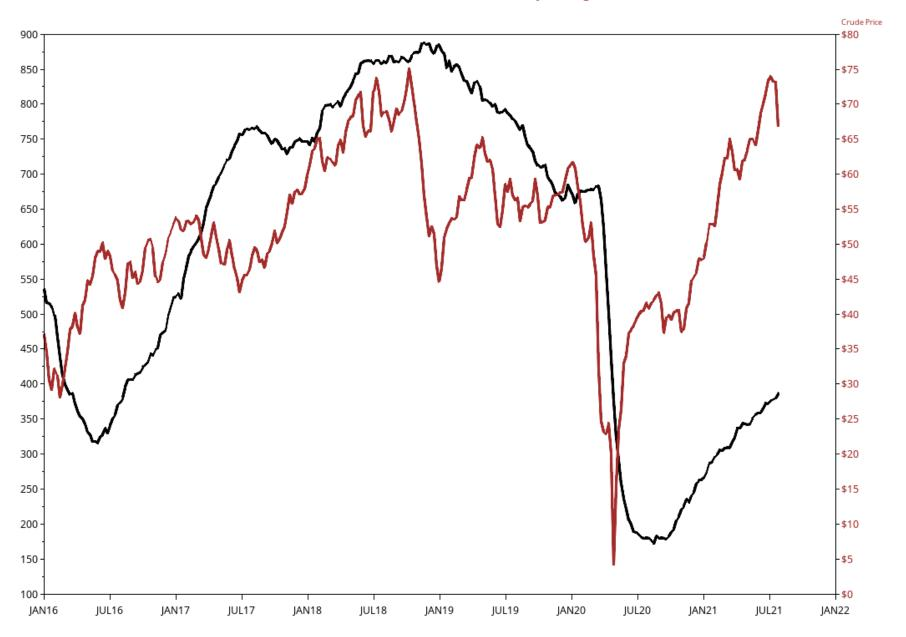
	Total Types	Week Change	Directional Rigs	Week Change	Horizontal Drilling Rigs	Week Change	Vertical Drilling Rigs	Week Change
02JUL	475	5	30	0	429	8	16	-3
09JUL	479	4	31	1	433	4	15	-1
16JUL	484	5	32	1	434	1	18	3
23JUL	491	7	33	1	439	5	19	1

	Permian Oil	Week Change			Permian Misc.		Permian Total	
02JUL	237	1	0	0	0	0	237	1
09JUL	237	0	0	0	0	0	237	0
16JUL	237	0	1	1	0	0	238	1
23JUL	242	5	0	-1	0	0	242	4

Baker Hughes Crude Oil Rig Count

Rig Count: 387 Week Change: 7

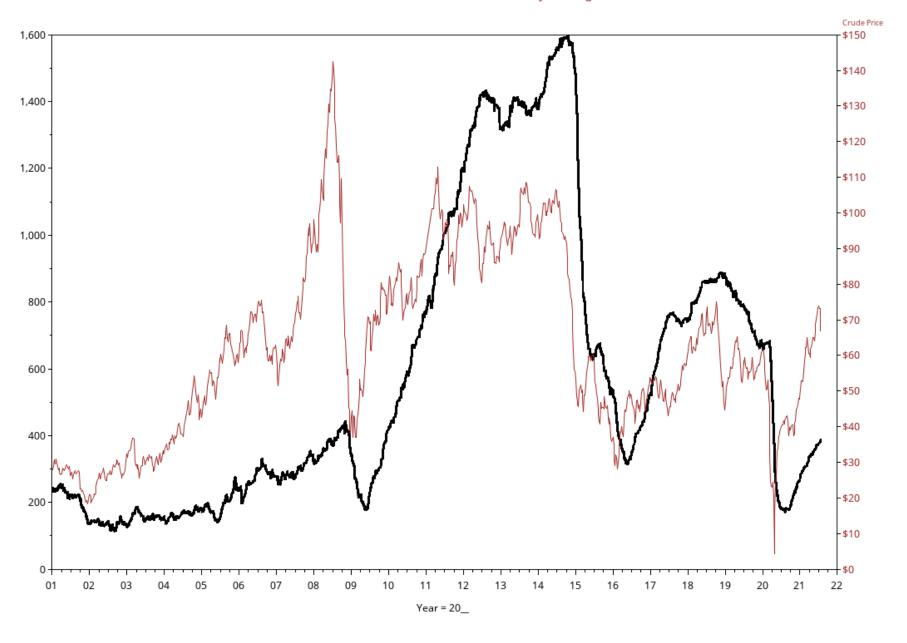
NYMEX Front-Month Crude Oil Price - Weekly Average Price



Baker Hughes Crude Oil Rig Count

Rig Count: 387 Week Change: 7

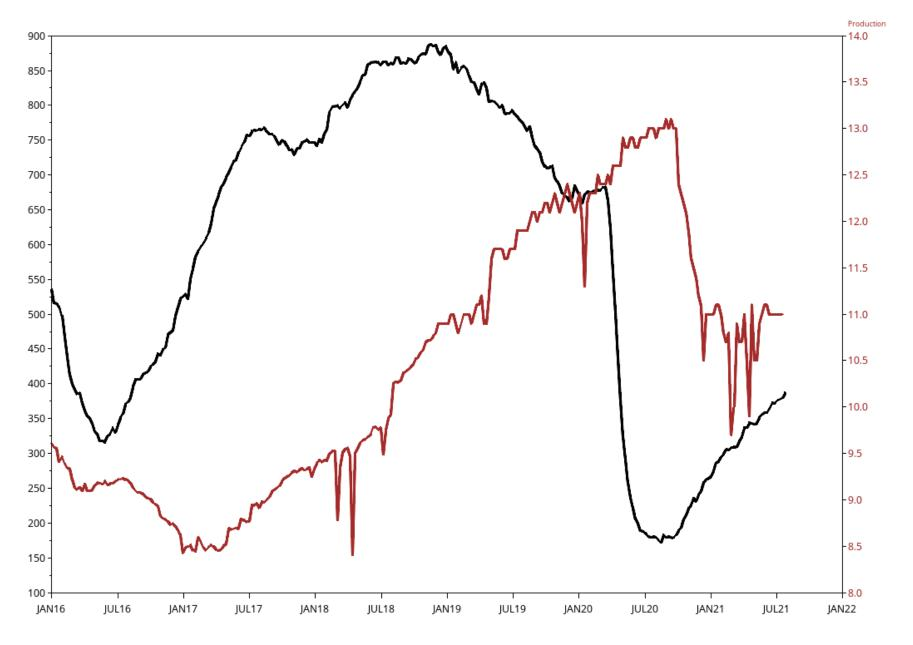
NYMEX Front-Month Crude Oil Price - Weekly Average Price



Baker Hughes Crude Oil Rig Count

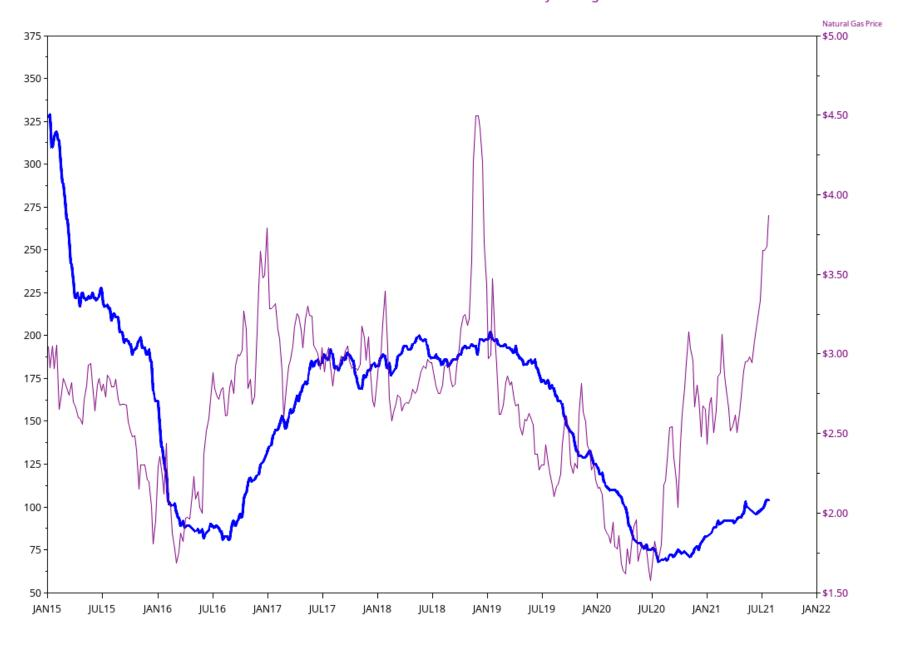
Rig Count: 387 Week Change: 7

Crude Production



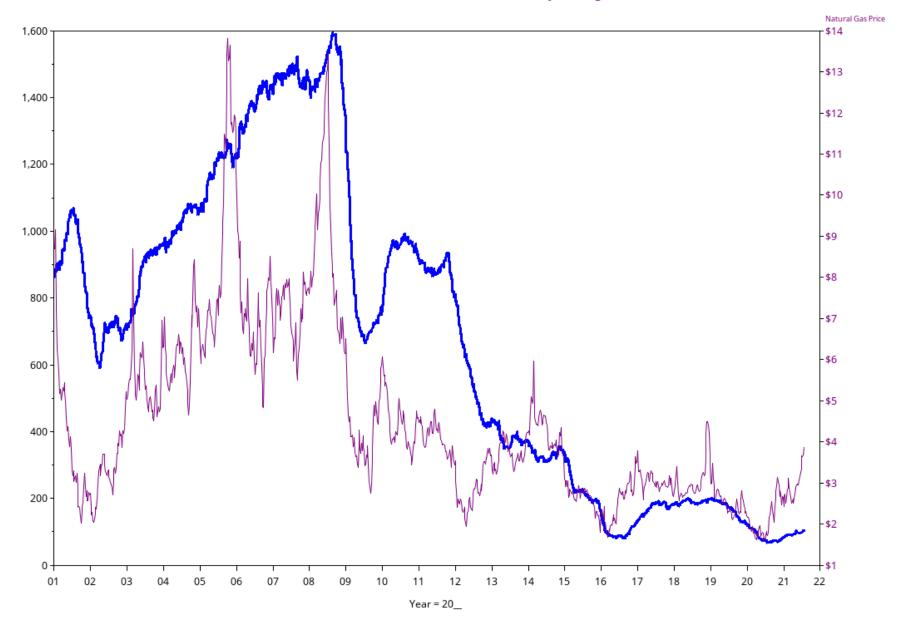
Baker Hughes Natural Gas Rig Count Rig Count: 104 Week Change: 0

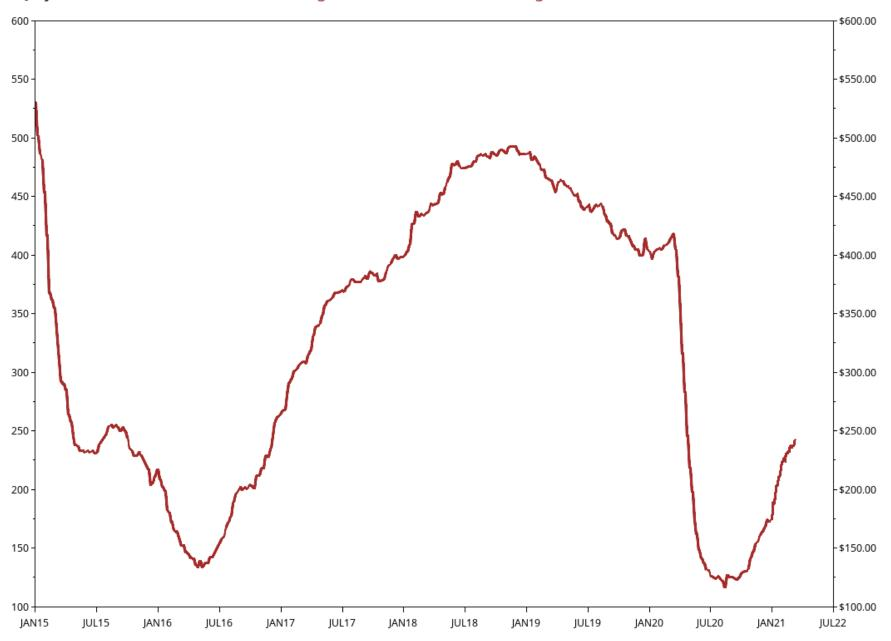
NYMEX Front-Month Natural Gas Price - Weekly Average Price



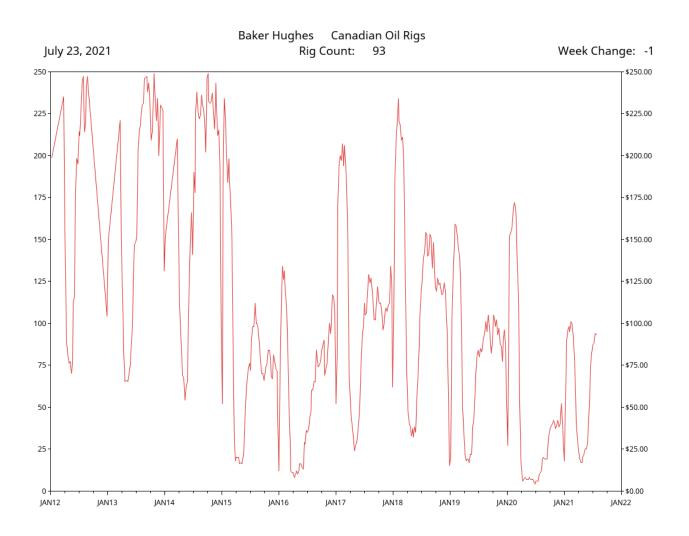
Baker Hughes Natural Gas Rig Count Rig Count: 104 Week Change: 0

NYMEX Front-Month Natural Gas Price - Weekly Average Price





	Canada Oil	Week Change	Canada Gas	Week Change	Canada Total	Week Change
02JUL	87	5	47	3	136	10
09JUL	88	1	48	1	137	1
16JUL	94	6	55	7	150	13
23JUL	93	-1	55	0	149	-1



July 23, 2021

