FUNDAMENTAL ANALYTICS Baker Hughes > Weekly Baker Hughes Rig Count

Week ending July 16, 2021 US +5 at 485, Canada +13 at 150

US. Rig Count is up 5 from last week to 484 with oil rigs up 2 to 380, gas rigs up 3 to 104, and miscellaneous rigs unchanged at 0. U.S. Rig Count is up 231 rigs from last year's count of 253, with oil rigs up 200 gas rigs up 33 and miscellaneous rigs down 2.

	Oil Rigs	Week Change				Week Change				Gas Percent
25JUN	372	-1	98	1	0	0	470	0	\$0.79	\$0.21
02JUL	376	4	99	1	0	0	475	5	\$0.79	\$0.21
09JUL	378	2	101	2	0	0	479	4	\$0.79	\$0.21
16JUL	380	2	104	3	0	0	484	5	\$0.79	\$0.21
		Total Types		Directiona Rig				Vertica eek Drilling nge Rigs		
	25J	UN 470	0	3	0	5 42	21	-4 19) -1	
	02.	IUL 475	5	3	0	0 42	29	8 16	5 - 3	
	09.	JUL 479	4	3	1	1 43	33	4 15	5 -1	
	16.	IUL 484	5	33	2	1 43	34	1 18	3 3	
	Per		Week I lange	Permian Gas	We Chan	ek Perm ge M		Week P hange		Week Change
25JU	N	236	-1	0		0	0	0	236	-1
02JU	L	237	1	0		0	0	0	237	1
09JU	L	237	0	0		0	0	0	237	0
16JUI	JUL 23		0	1		1	0	0	238	1

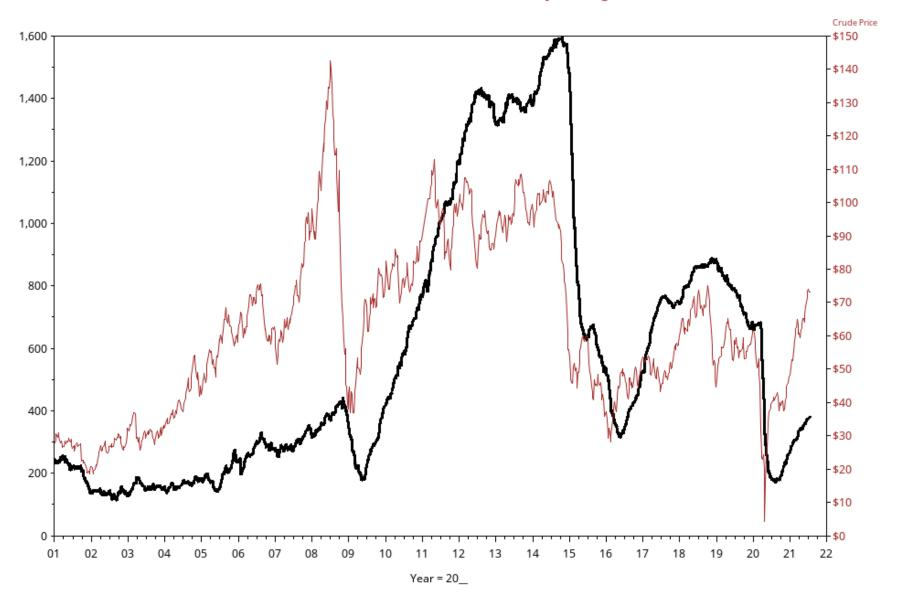
Baker Hughes Crude Oil Rig Count Rig Count: 380 Week Change: 2 NYMEX Front-Month Crude Oil Price - Weekly Average Price

Crude Price 900 \$80 850 -\$75 800 -\$70 750 -\$65 700 -\$60 650 -\$55 600 -\$50 550 -\$45 500 -\$40 450 -\$35 400 -\$30 350 -\$25 300 -\$20 250 -\$15 200 -\$10 150 -\$5 100 + +\$0 JUL16 JUL21 JAN16 JAN17 JUL17 JAN18 JUL18 JAN19 JUL19 JAN20 JUL20 JAN21 JAN22

July 16, 2021

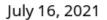
July 16, 2021

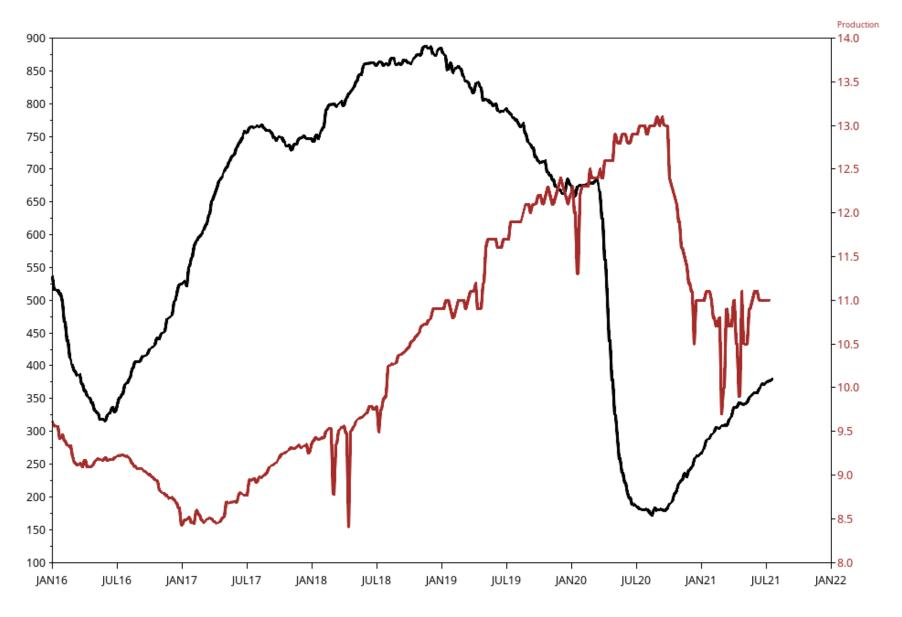
Baker Hughes Crude Oil Rig Count Rig Count: 380 Week Change: 2 NYMEX Front-Month Crude Oil Price - Weekly Average Price

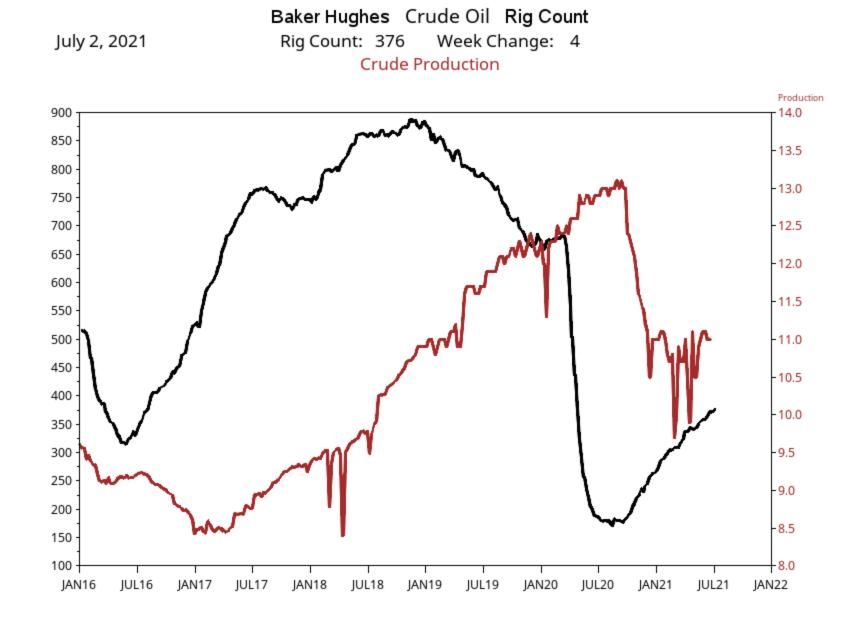


۰

Baker Hughes Crude Oil Rig Count Rig Count: 380 Week Change: 2 Crude Production

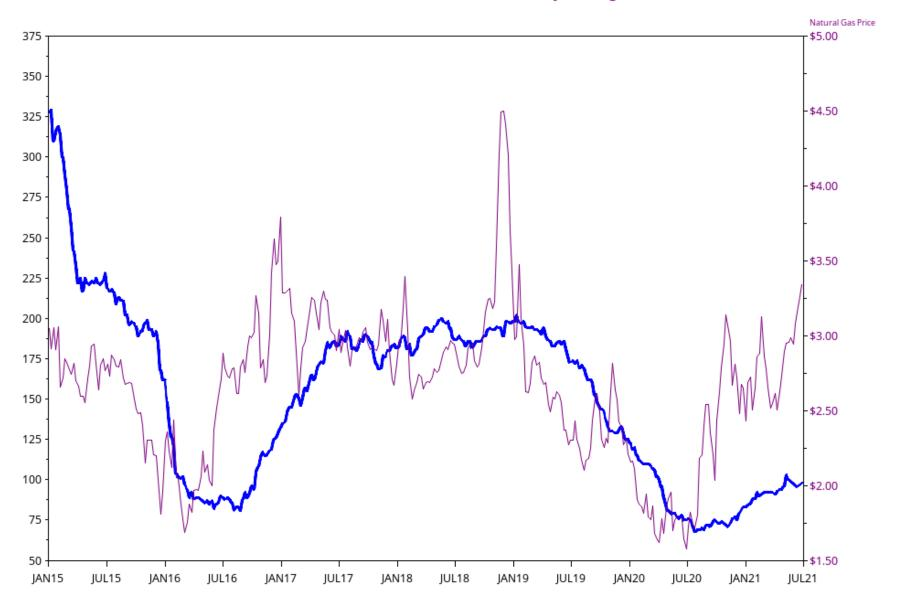






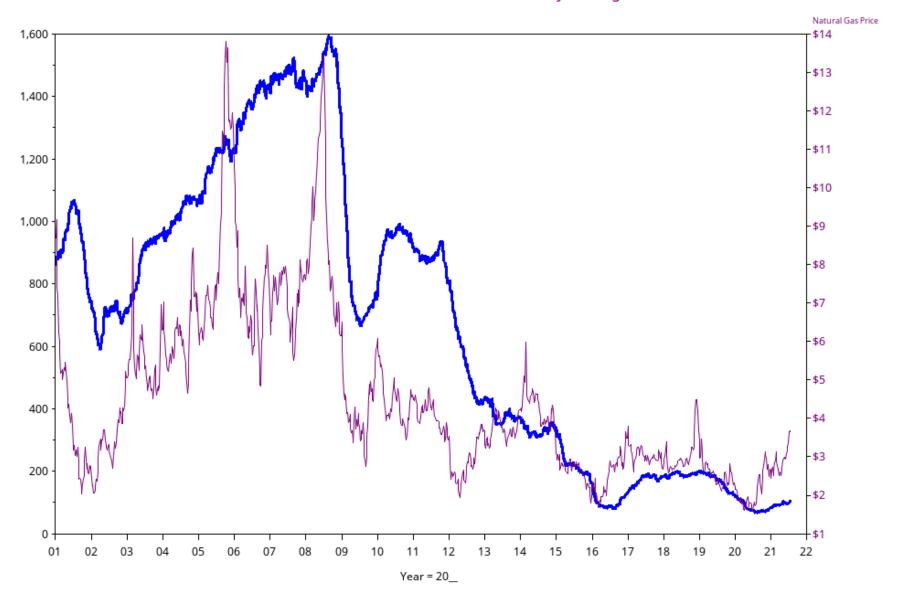
July 16, 2021

Baker Hughes Natural Gas Rig Count Rig Count: 104 Week Change: 3 NYMEX Front-Month Natural Gas Price - Weekly Average Price



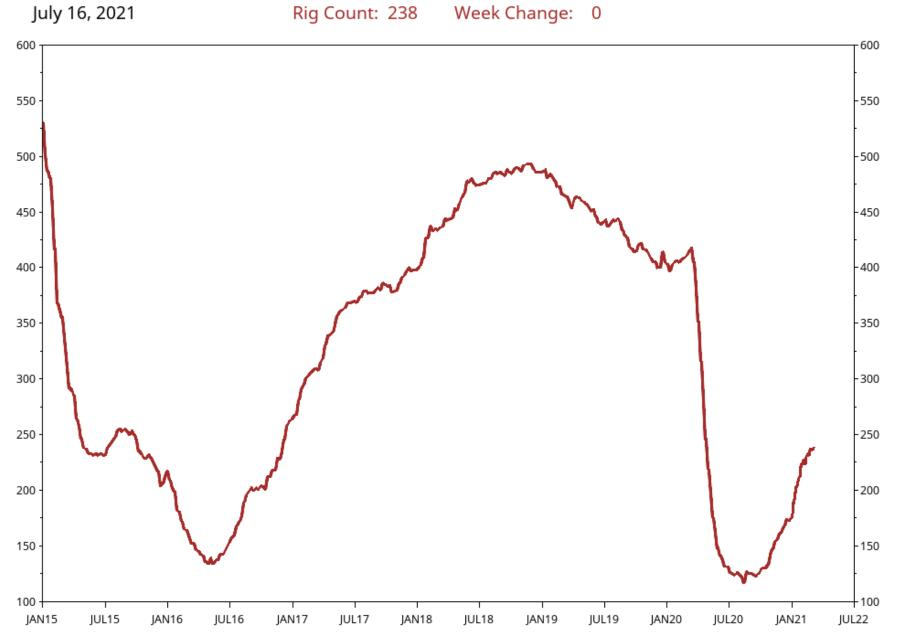
July 16, 2021

Baker HughesNatural Gas Rig CountRig Count:104Week Change:3NYMEX Front-Month Natural Gas Price - Weekly Average Price



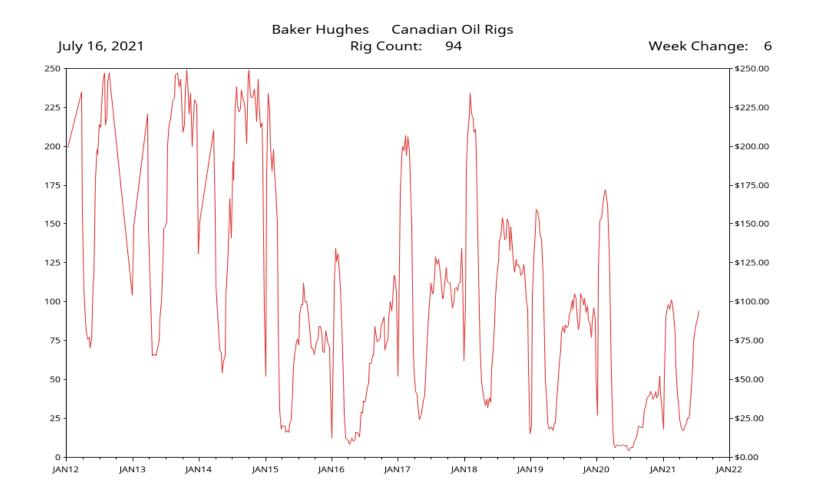
۰





`

	Canada Oil	Week Change	Canada Gas	Week Change	Canada Total	Week Change
25JUN	82	8	44	1	126	9
02JUL	87	5	47	3	136	10
09JUL	88	1	48	1	137	1
16JUL	94	6	55	7	150	13



- -

