## FUNDAMENTAL ANALYTICS Baker Hughes S Weekly Baker Hughes Rig Count

Week ending December 17, 2021 US +3 at 579, Canada -10 at 167

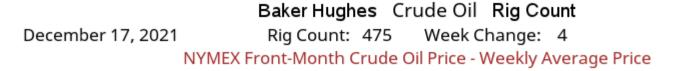
US Rig Count is up 3 at 579, with oil rigs up 4 at 475, gas rigs down 1 at 104, and miscellaneous rigs unchanged at 0. Rig Count is now 233 rigs greater than last year at this time when the count was 346, with oil rigs up 212 gas rigs up 23 and miscellaneous rigs down 2.

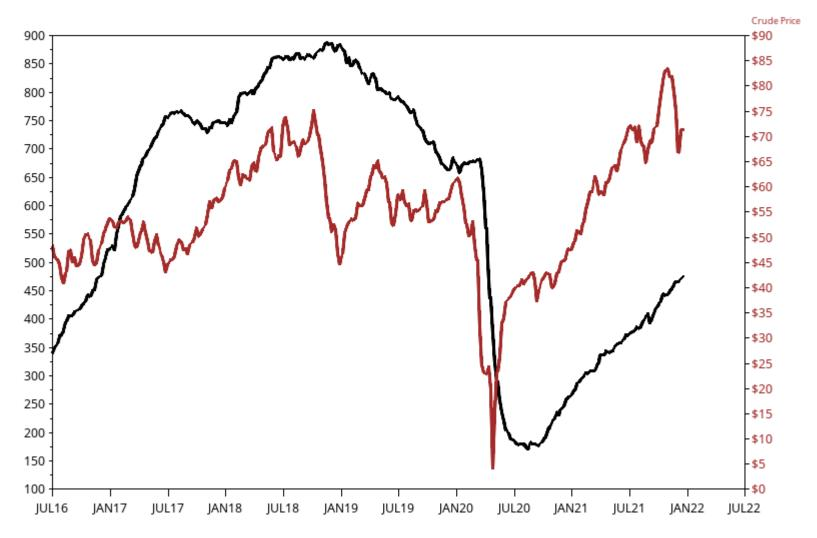
December 17, 2021				Baker Hughes Rig Counts							
		Oil Rigs	Week Change		Week Change		Week Change		Week Change	Oil Percent	Gas Percent
	26NOV	467	6	102	0	0	0	569	6	82.0%	18.0%
	03DEC	467	0	102	0	0	0	569	0	82.0%	18.0%
	10DEC	471	4	105	3	0	0	576	7	82.0%	18.0%
	17DEC	475	4	104	-1	0	0	579	3	82.0%	18.0%

Baker	Hughes	Ria	Counts

	Total Types	Week Change	Directional Rigs	Week Change	Horizontal Drilling Rigs	Week Change		Week Change
26NOV	569	6	34	-1	513	7	22	0
03DEC	569	0	31	-3	513	0	25	3
10DEC	576	7	31	0	521	8	24	-1
17DEC	579	3	32	1	521	0	26	2

	Permian Oil	Week Change	Permian Gas	Week Change	Permian Misc.	Week Change	Permian Total	Week Change	
26NOV	280	2	0	0	0	0	280	2	
03DEC	283	3	0	0	0	0	283	3	
10DEC	286	3	0	0	0	0	286	3	
17DEC	288	2	0	0	0	0	288	2	

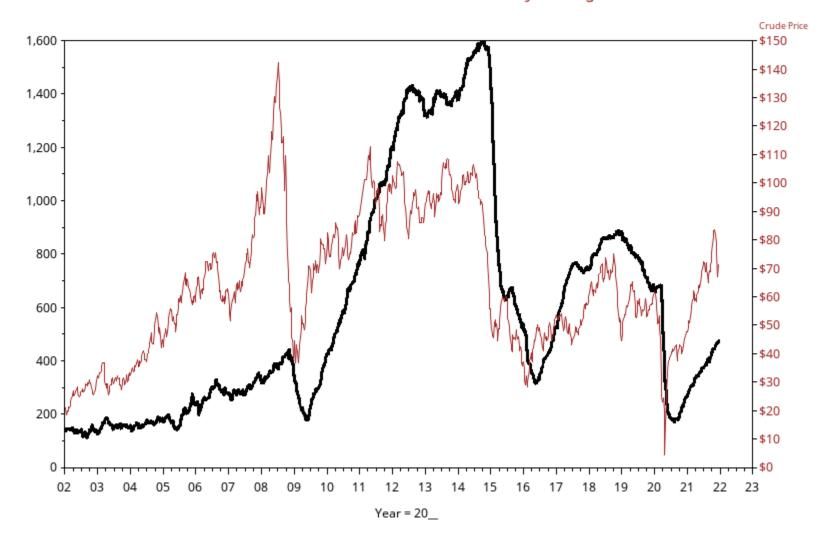




Baker Hughes Crude Oil Rig Count

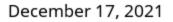
December 17, 2021

Rig Count: 475 Week Change: 4 NYMEX Front-Month Crude Oil Price - Weekly Average Price

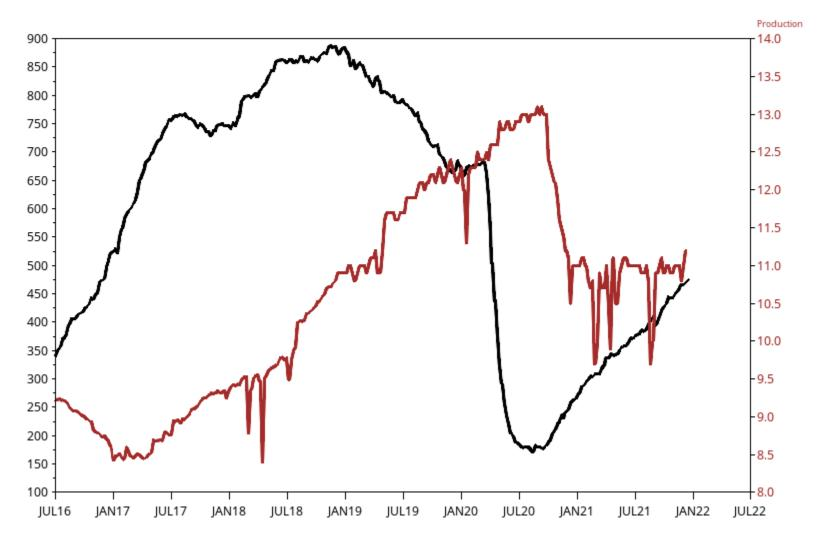


۰

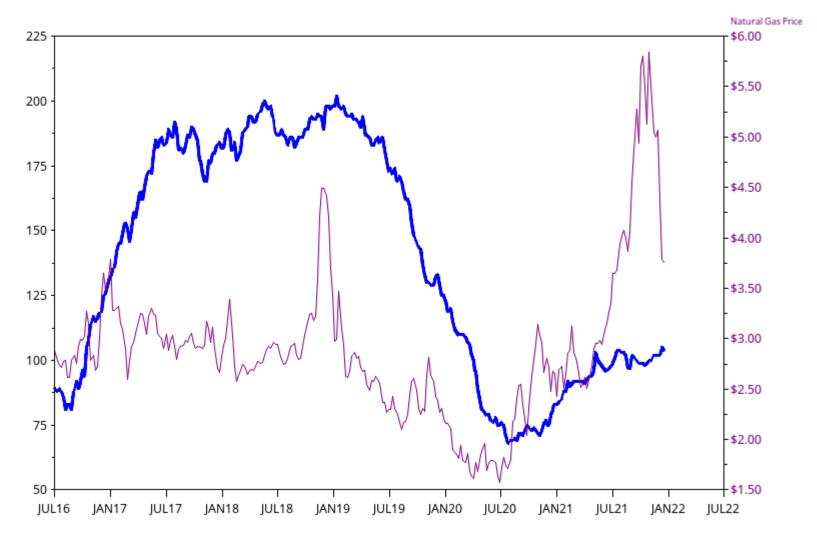
## Baker Hughes Crude Oil Rig Count



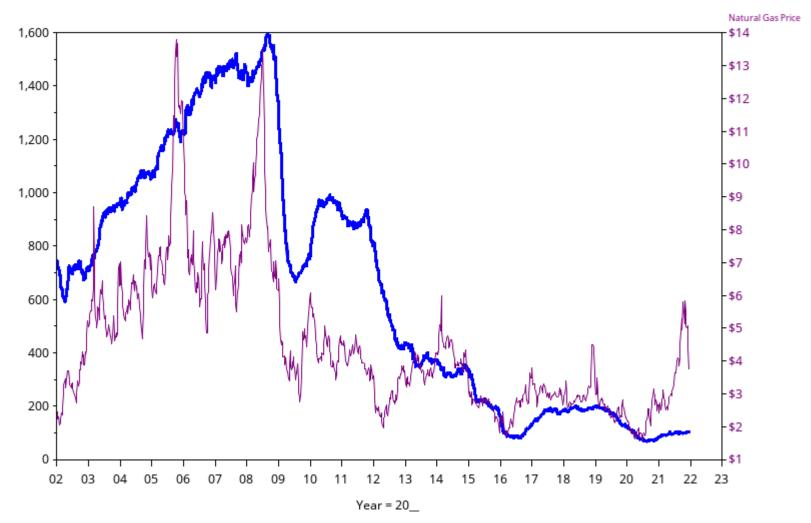
Rig Count: 475 Week Change: 4 Crude Production



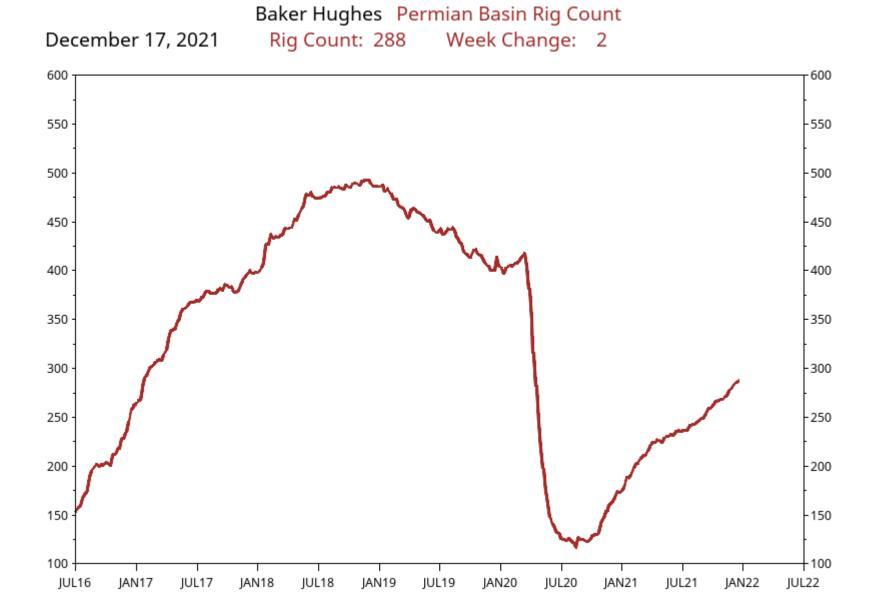
Baker HughesNatural Gas Rig CountDecember 17, 2021Rig Count: 104Week Change: -1NYMEX Front-Month Natural Gas Price - Weekly Average Price







•



	Canada Oil	Week Change	Canada Gas	Week Change	Canada Total	Week Change
26NOV	106	4	65	0	171	4
03DEC	113	7	67	2	180	9
10DEC	110	-3	67	0	177	-3
17DEC	104	-6	62	-5	167	-10

