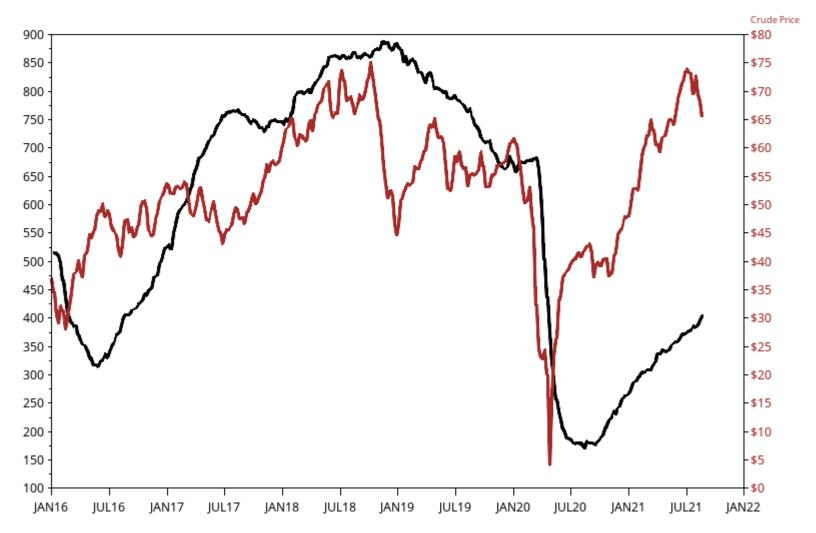
FUNDAMENTAL ANALYTICS Baker Hughes > Weekly Baker Hughes Rig Count

Week ending August 20, 2021 US +3 at 503, Canada -8 at 156

US Rig Count is up 3 at 503, with oil rigs up 8 to 405 gas rigs down 5 to 97, and miscellaneous rigs unchanged at 1. Rig Count is now 249 rigs greater than last year at this when the count was 254, with oil rigs up 222, gas rigs up 28 and miscellaneous rigs down 1.

August 20, 2021		Baker Hughes Rig Counts									
		Oil Rigs	Week Change		Week Change		Week Change		Week Change		Gas Percent
	30JUL	385	-2	103	-1	0	0	488	-3	78.9%	21.1%
	06AUG	387	2	103	0	1	1	491	3	78.8%	21.0%
	13AUG	397	10	102	-1	1	0	500	9	79.4%	20.4%
	20AUG	405	8	97	-5	1	0	503	3	80.5%	19.3%
			Tota Type			l Wee s Chang			Vertica eek Drilling nge Rig	j Week	
		30.	UL 48	3 -3	29		-4 44	2	3 17	-2	
		06A	UG 49	1 3	27	· -	-2 44	9	7 19	5 -2	
		13A	UG 50) 9	27	7	0 45	6	7 13	2	
		20A	UG 50	3 3	30)	3 45	4	-2 19	2	
		Per	mian Oil C	Week hange	Permian Gas	Wee Chang	ek Perm ge Mi		Week P hange		Week Change
	30JU	L	243	1	0		0	0	0	243	1
	06AU	6	243	0	0		0	0	0	243	0
	13AU0	3	244	1	1		1	0	0	245	2
	20AU0	3	246	2	1		0	0	0	247	2

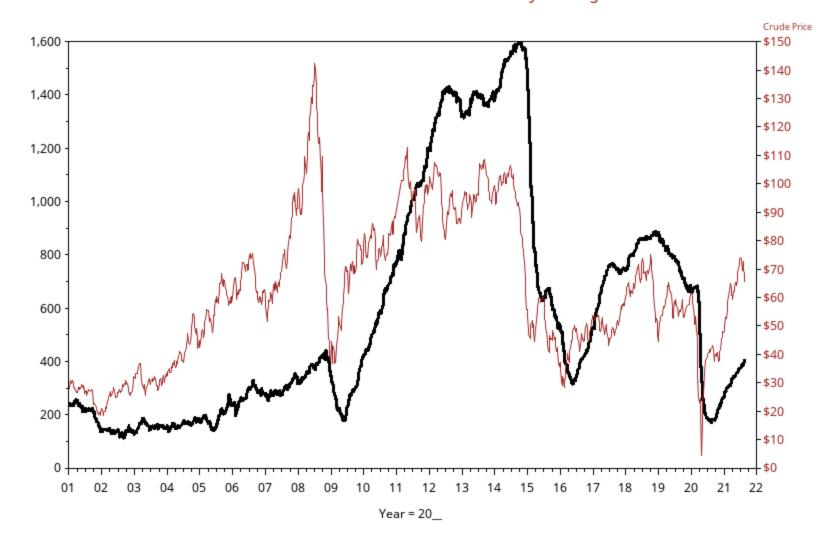




Baker Hughes Crude Oil Rig Count

August 20, 2021

Rig Count: 405 Week Change: 8 NYMEX Front-Month Crude Oil Price - Weekly Average Price

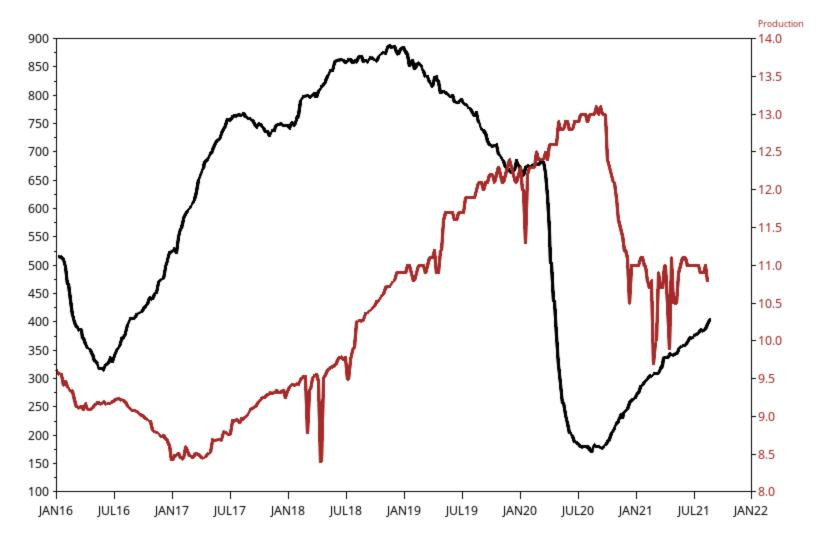


•

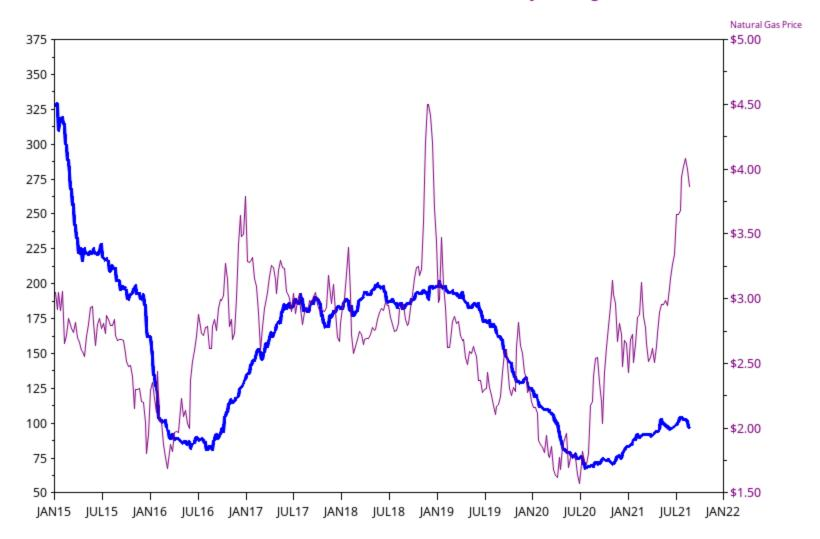
Baker Hughes Crude Oil Rig Count

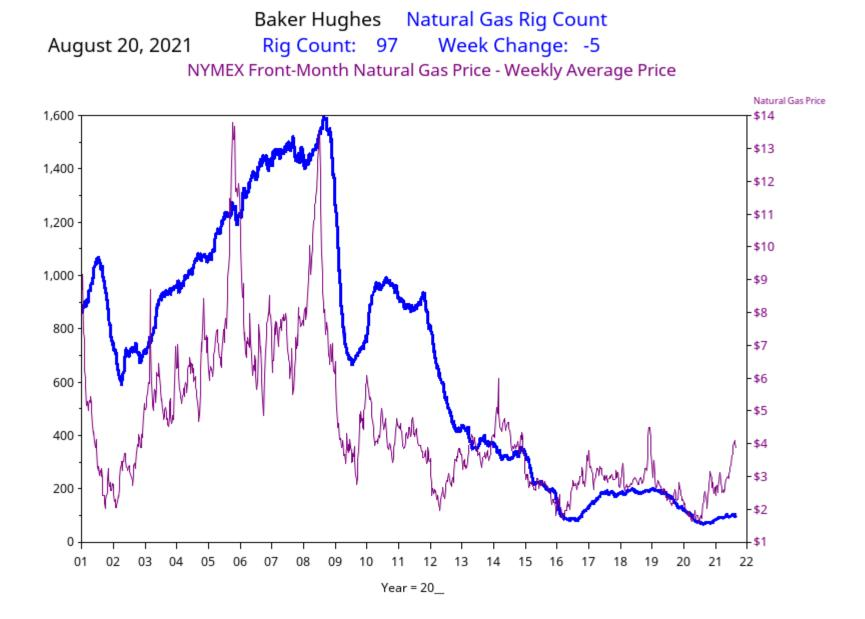


Rig Count: 405 Week Change: 8 Crude Production

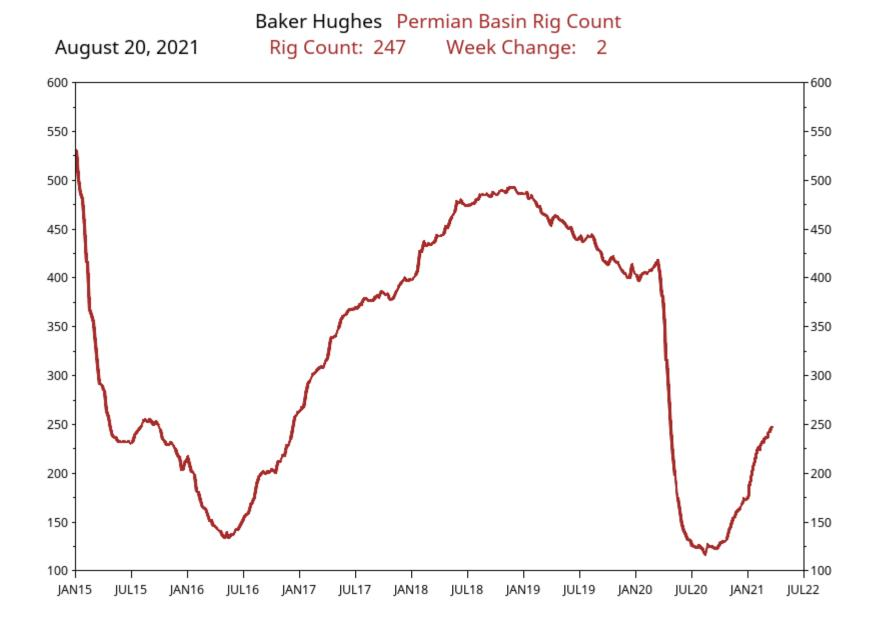


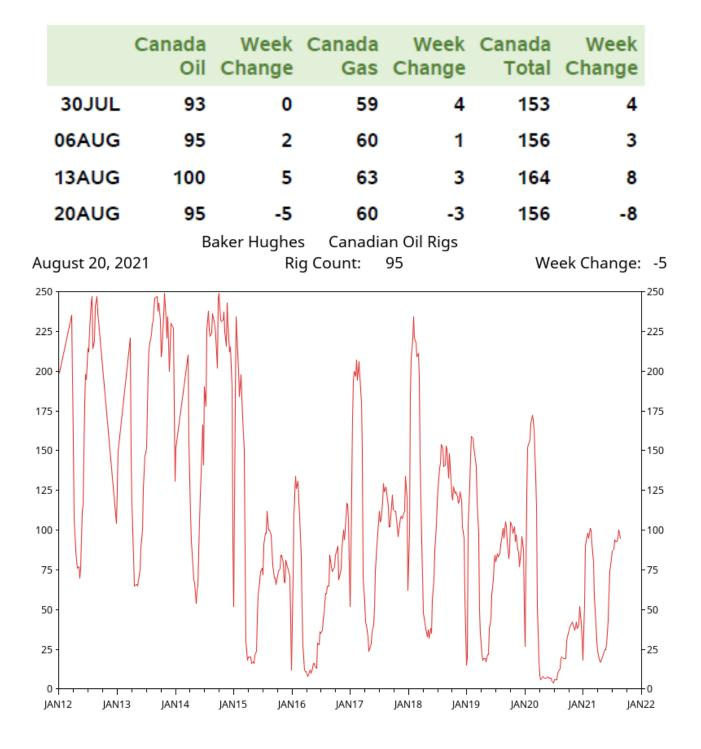
Baker HughesNatural Gas Rig CountAugust 20, 2021Rig Count: 97WMEX Front-Month Natural Gas Price - Weekly Average Price





•





`

