## FUNDAMENTAL ANALYTICS Baker Hughes > Weekly Baker Hughes Rig Count

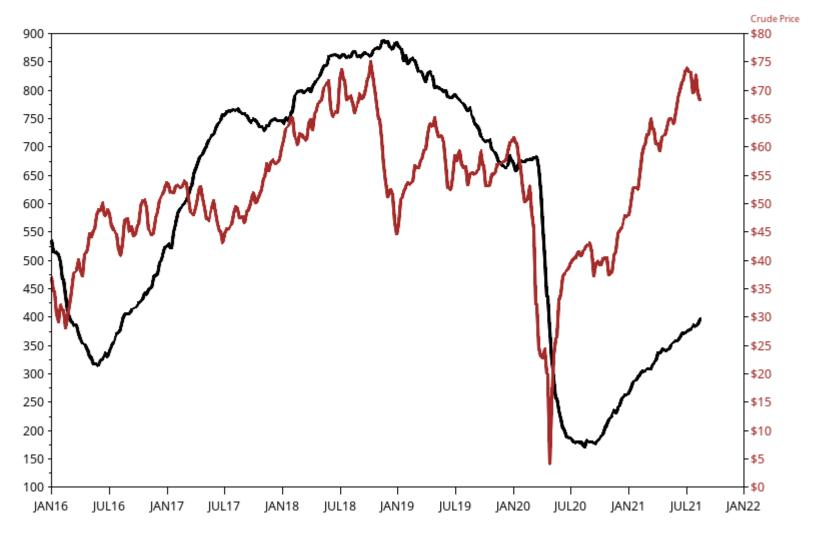
Week ending August 13, 2021 US +9 at 491, Canada +8 at 164

US Rig Count is up 9 at 500, with oil rigs up 10 to 397, gas rigs down 1 to 102, and miscellaneous rigs unchanged at 1. Rig Count is now 256 rigs greater than last year at this when the count was 244, with oil rigs up 225, gas rigs up 32 and miscellaneous rigs down 1.

August 13, 2021		Baker Hughes Rig Counts									
		Oil Rigs		Gas Rigs	Week Change		Week Change				Gas Percent
	23JUL	387	7	104	0	0	0	491	7	78.8%	21.2%
	30JUL	385	-2	103	-1	0	0	481	-10	78.9%	21.1%
	06AUG	387	2	103	0	1	1	491	10	78.8%	21.0%
	13AUG	397	10	102	-1	1	0	500	9	79.4%	20.4%
			Tota Types	l Wee Chang		al We s Chan			Vertica eek Drilling nge Rigs		
		23J	UL 491	1	7 3	3	1 43	39	5 19	) 1	
		30J	UL 488		3 2	9 .	-4 44	42	3 17	-2	
		06A	UG 491	1 3	3 2	7	-2 44	49	7 15	-2	
		13A	UG 500	) !	9 2	7	0 43	56	7 17	2	
		Per		Week hange	Permian Gas		ek Perm ge Mi		Week P hange		Week Change
	23JUI	L.	242	5	0		-1	0	0	242	4
	30JUI	L.	243	1	0		0	0	0	243	1
	06AU0	6	243	0	0		0	0	0	243	0

13AUG

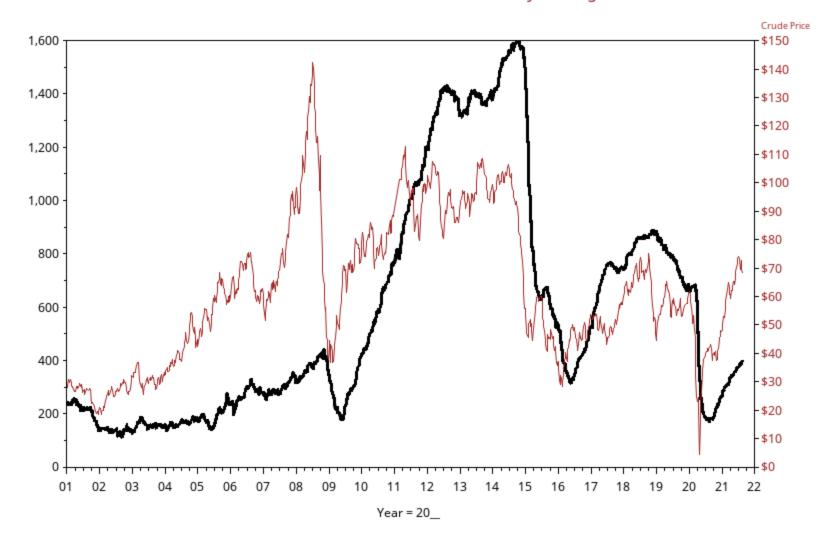




Baker Hughes Crude Oil Rig Count

August 13, 2021

Rig Count: 397 Week Change: 10 NYMEX Front-Month Crude Oil Price - Weekly Average Price

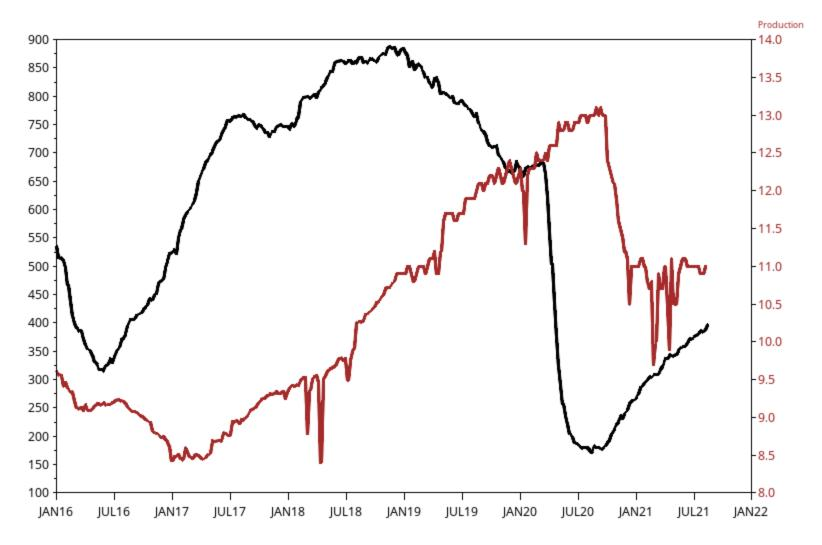


۰

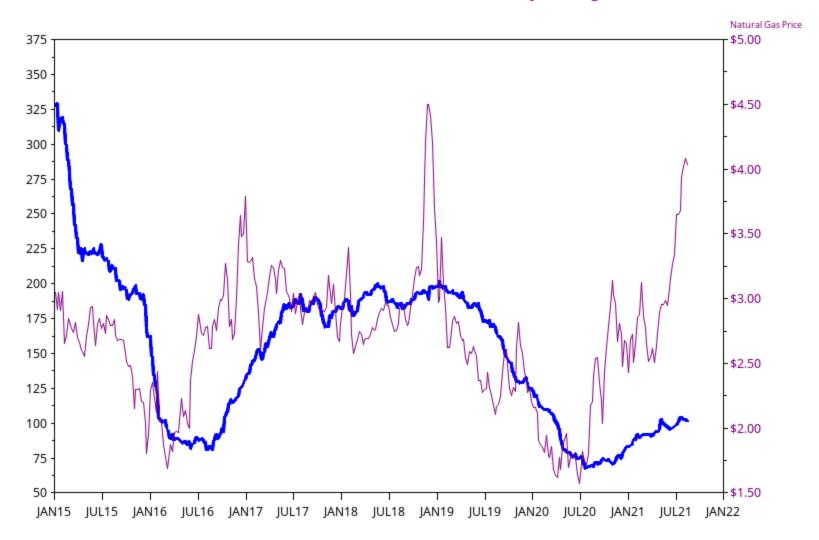
## Baker Hughes Crude Oil Rig Count



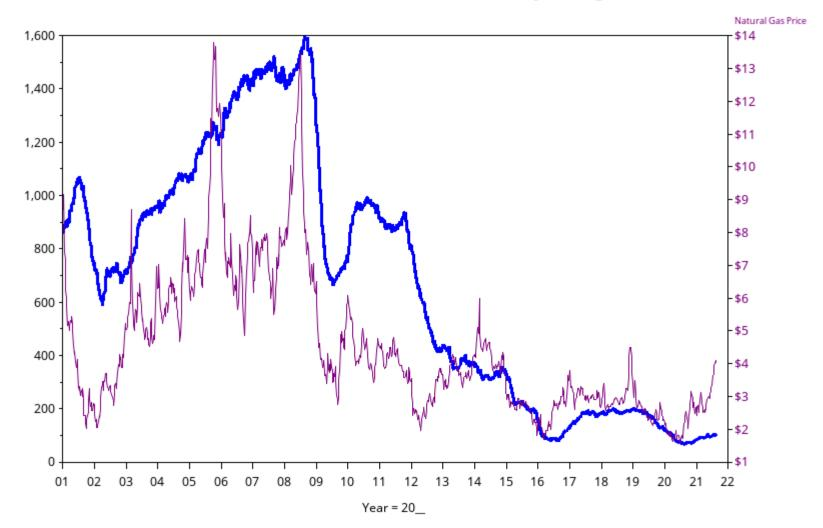
Rig Count: 397 Week Change: 10 Crude Production



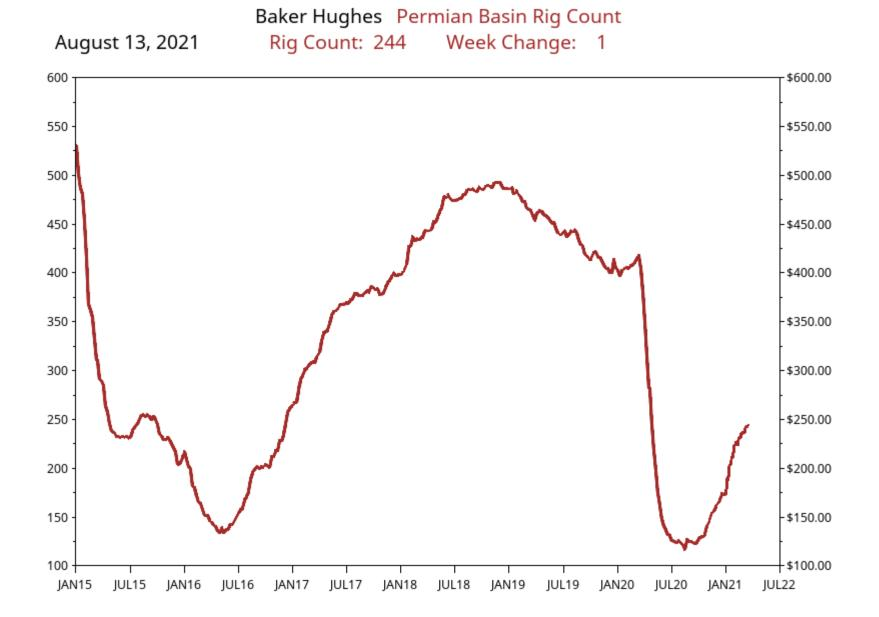
Baker HughesNatural Gas Rig CountAugust 13, 2021Rig Count: 102Week Change: -1NYMEX Front-Month Natural Gas Price - Weekly Average Price

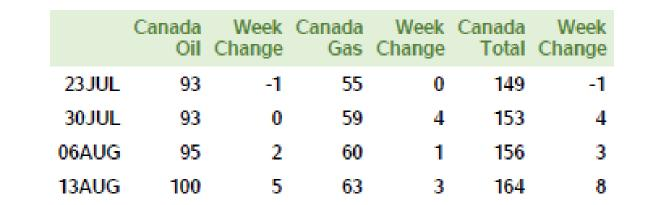


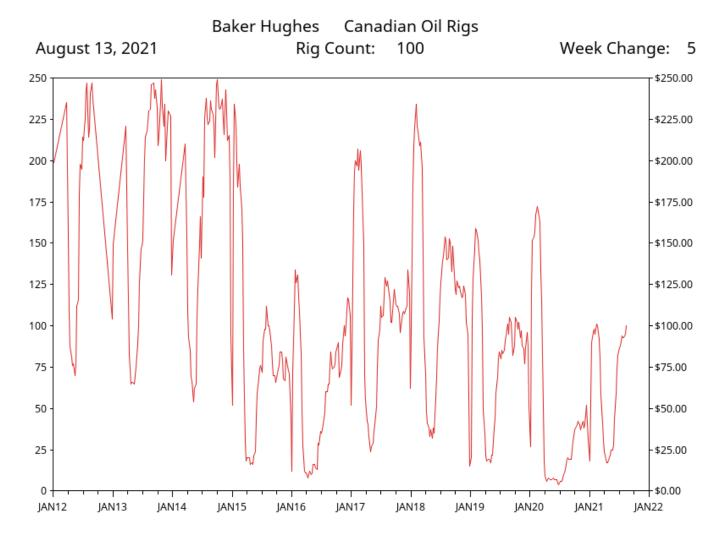
Baker HughesNatural Gas Rig CountAugust 13, 2021Rig Count: 102Week Change: -1NYMEX Front-Month Natural Gas Price - Weekly Average Price



•







`

