

Week ending August 6, 2021 US +3 at 491, Canada +3 at 156

US Rig Count is up 3 from last week to 491 with oil rigs up 2 to 387, gas rigs unchanged at 103, and miscellaneous rigs up 1 to 1. U.S. Rig Count is up 244 rigs from last year's count of 247, with oil rigs up 211 gas rigs up 34 and miscellaneous rigs down.

August 6, 2021

Baker Hughes Rig Counts

	Oil Rigs			Week Change						
16JUL	380	2	104	3	0	0	484	5	78.5%	21.5%
23JUL	387	7	104	0	0	0	491	7	78.8%	21.2%
30JUL	385	-2	103	-1	0	0	481	-10	78.9%	21.1%
06AUG	387	2	103	0	1	1	491	10	78.8%	21.0%

	Total Types	Week Change	Directional Rigs	Week Change	Horizontal Drilling Rigs	Week Change	Vertical Drilling Rigs	Week Change
16JUL	484	5	32	1	434	1	18	3
23JUL	491	7	33	1	439	5	19	1
30JUL	488	-3	29	-4	442	3	17	-2
06AUG	491	3	27	-2	449	7	15	-2

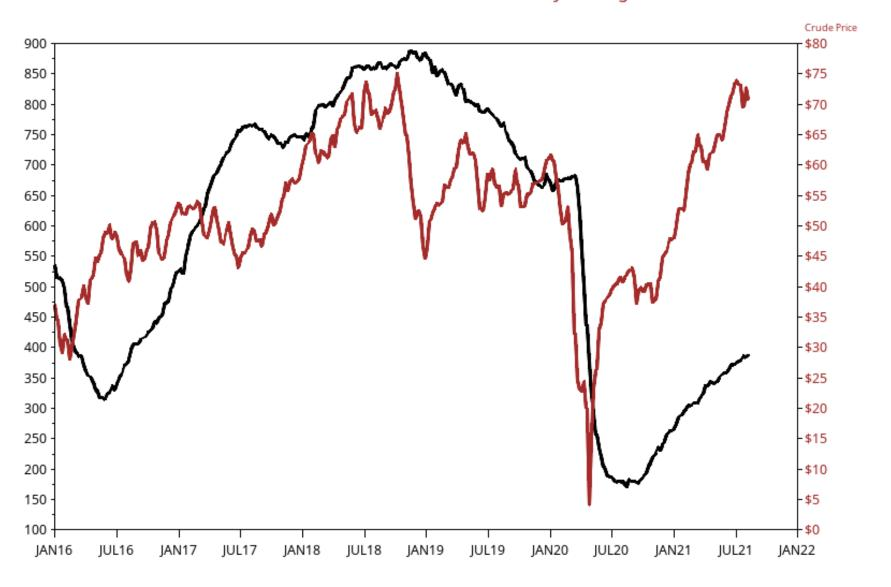
	Permian Oil	Week Change	Permian Gas	Week Change	Permian Misc.	Week Change	Permian Total	Week Change
16JL	JL 237	0	1	1	0	0	238	1
23JL	JL 242	5	0	-1	0	0	242	4
30Jl	JL 243	1	0	0	0	0	243	1
06AL	JG 243	0	0	0	0	0	243	0

Baker Hughes Crude Oil Rig Count

Rig Count: 387 Week Change: 2

August 6, 2021

NYMEX Front-Month Crude Oil Price - Weekly Average Price

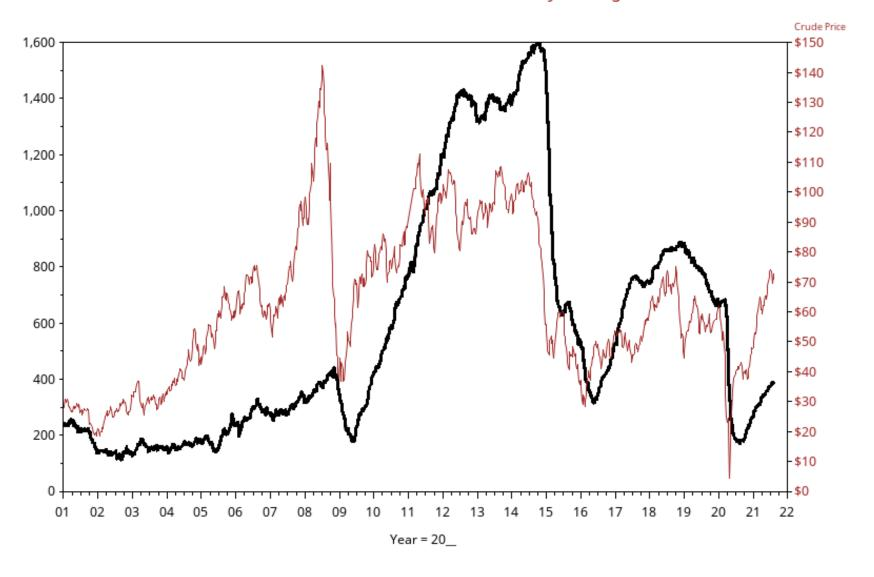


Baker Hughes Crude Oil Rig Count

Rig Count: 387 Week Change: 2

August 6, 2021

NYMEX Front-Month Crude Oil Price - Weekly Average Price



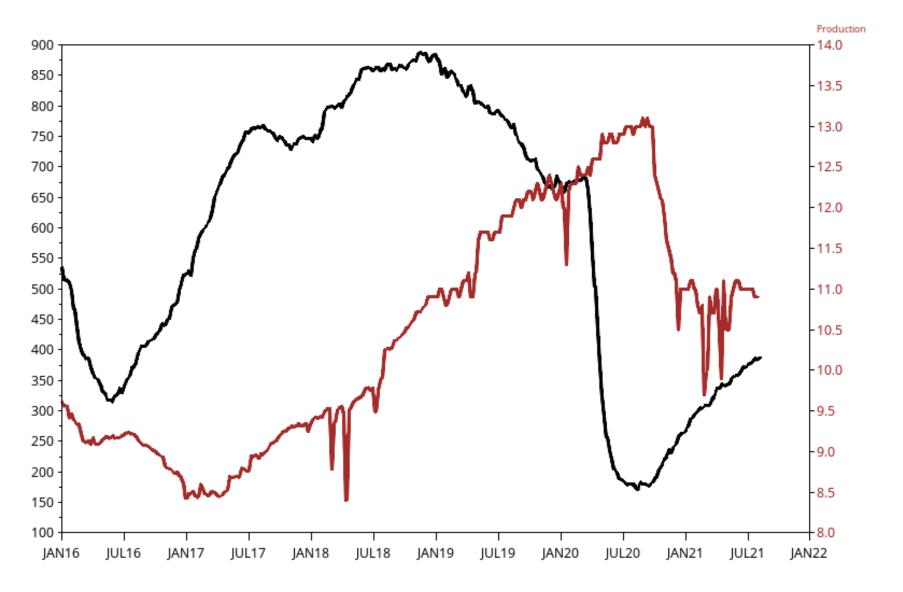
`

Baker Hughes Crude Oil Rig Count

August 6, 2021

Rig Count: 387 Week Change: 2

Crude Production

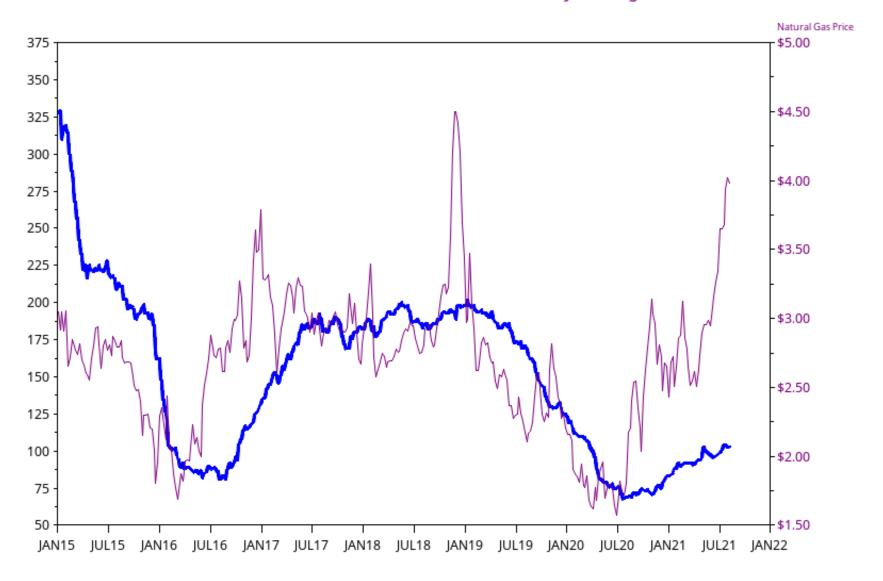


August 6, 2021

Baker Hughes Natural Gas Rig Count

Rig Count: 103 Week Change: 0

NYMEX Front-Month Natural Gas Price - Weekly Average Price

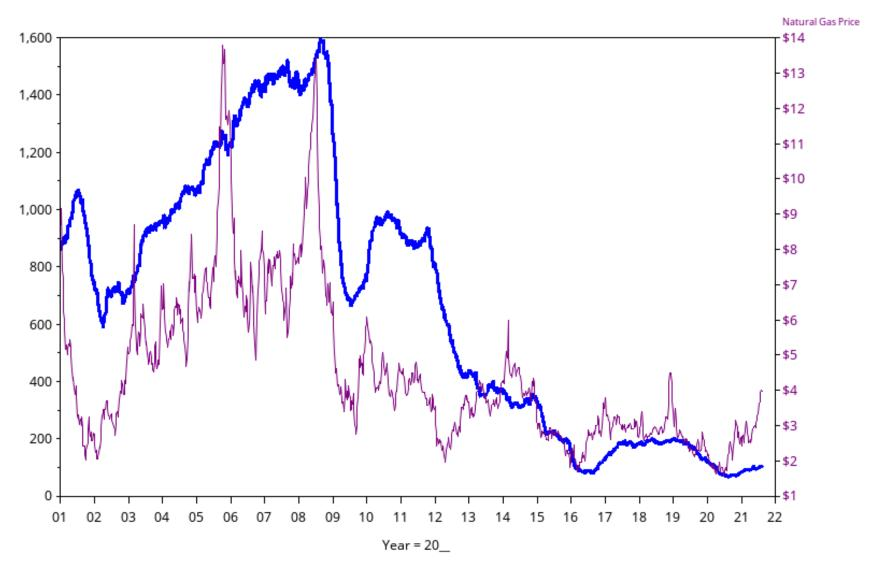


`

August 6, 2021

Baker Hughes Natural Gas Rig Count Rig Count: 103 Week Change: 0

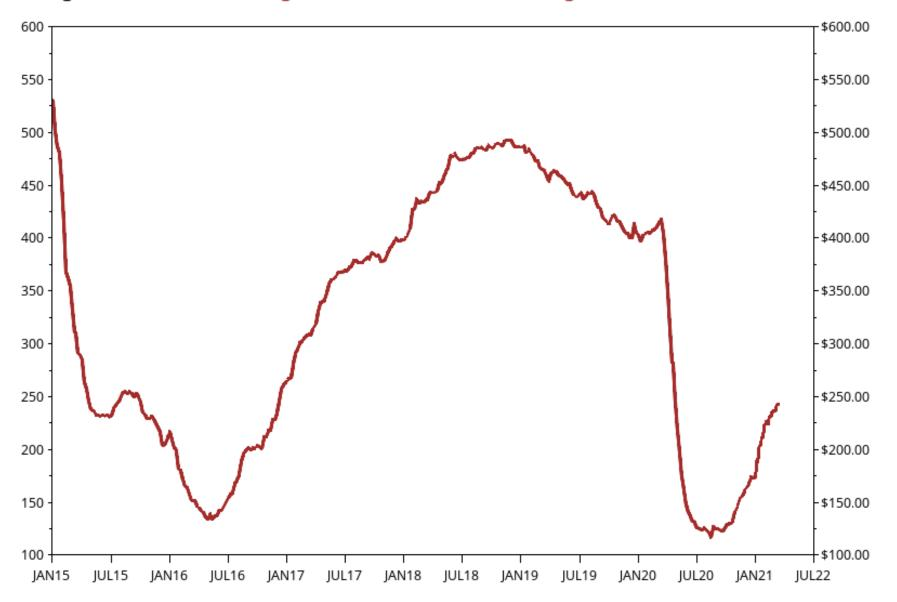
NYMEX Front-Month Natural Gas Price - Weekly Average Price



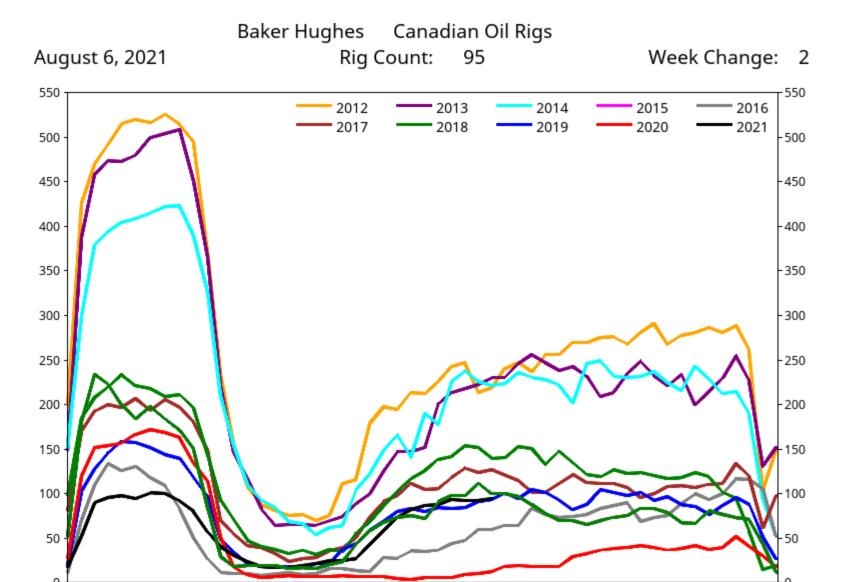
`

Baker Hughes Permian Basin Rig Count Rig Count: 243 Week Change: 0

August 6, 2021



	Canada Oil	Week Change	Canada Gas	Week Change	Canada Total	Week Change
16JUL	94	6	55	7	150	13
23JUL	93	-1	55	0	149	-1
30JUL	93	0	59	4	153	4
06AUG	95	2	60 Canadian	1	156	3
August 6, 2250		Nig	g Count: 9!		Week C	\$250.00 \$250.00
200 -			M			-\$200.00 -\$175.00
150 -			N. N	M.		-\$150.00 -\$125.00
100 -					MI A	-\$100.00
75 - \	V					-\$75.00 -\$50.00
25 - 0	13 JAN14	JAN15 JAN16	/ V JAN17 JAN	I8 JAN19 J	AN20 JAN21	-\$25.00



.

July

August September October November December

January

March

February

April

May

June